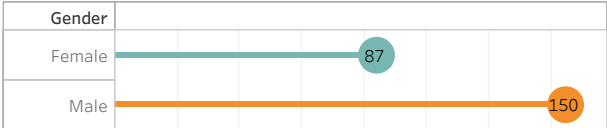


HR Analytics Scorec..

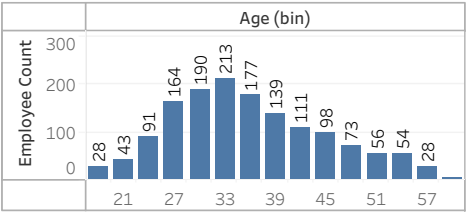
KPI

Employee Count	Attrition count	Attrition Rate	Active Employees	Avg. Age
1,470	237	16.12%	1,233	37

Attrition by Gender



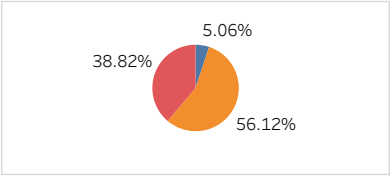
No. of Employee by Age Group



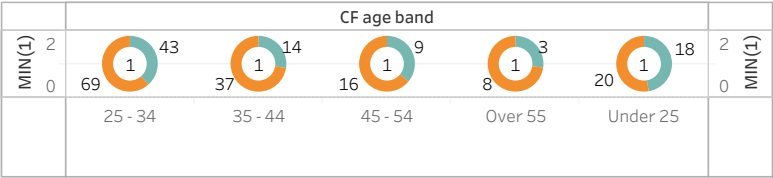
Job Satisfaction Rating

Job Role	Job Satisfaction			
	1	2	3	4
Healthcare ..	26	19	43	43
Human Res..	10	16	13	13
Laboratory ..	56	48	75	80
Manager	21	21	27	33
Manufactur..	26	32	49	38
Research Di..	15	16	27	22
Research Sc..	54	53	90	95
Sales Execu..	69	54	91	112
Sales Repre..	12	21	27	23
Grand Total	289	280	442	459

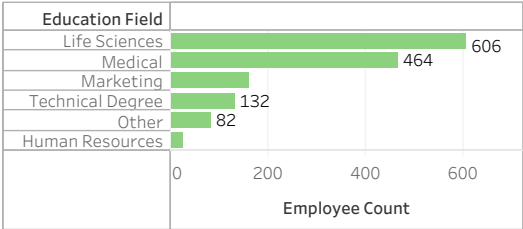
Department wise Attrition



Attrition Rate by Gender for Different Age Group



Education Field wise attrition



Bin size 8

Education
☒ Associates Degree