



### Hotel/code

AtliQ Bay

**62**

AtliQ Blu

**61**

AtliQ City

**60**

AtliQ Exotica

**59**

AtliQ Grands

**58**

AtliQ Palace

**63**

AtliQ Seasons

**64**

### Revenue realised per hotel.

59

320M

63

304M

60

286M

61

261M

62

260M

58

212M

64

66M

### Count of booking per platform.

others

55K

makeyourtrip

27K

logtrip

15K

direct online

13K

tripster

10K

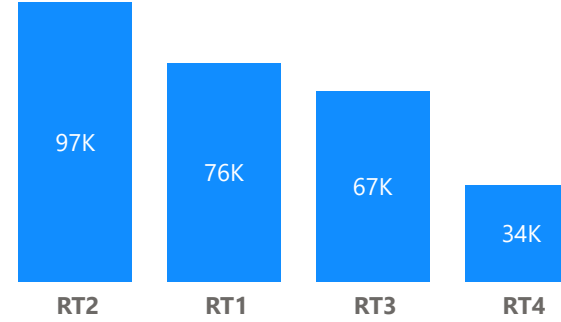
journey

8K

direct offline

7K

### Sum total of guests per room category.



### Revenue realised per booking status.

Checked Out

1.41bn

Cancelled

0.20bn

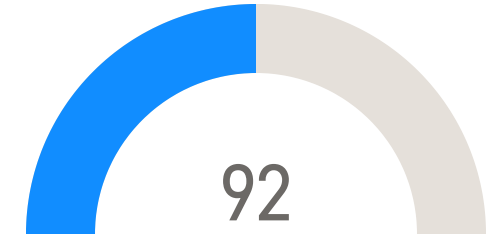
No Show

0.10bn

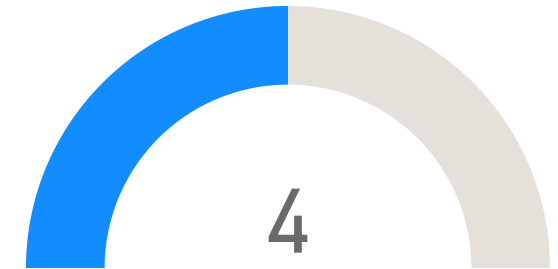
### Hotel category per city.

Row Labels	Sum of Business	Sum of Luxury
Mumbai	3	5
Bangalore	2	4
Hyderabad	2	4
Delhi	2	3
<b>Total</b>	<b>9</b>	<b>16</b>

### Count of days.



### Average of ratings.



### Occupancy per daytype.

Weekday

65

Weekend

27