

LOK SABHA ANALYSIS 2019

Gender ☐ Null ☐ FEMALE Education ☐ Null ☐ 5th Pass Measure N.. ☐ Total Electors ☐ Wi.. Top n 10 Party ☐ AAM ☐ AAP

KPI

Total Winners
539

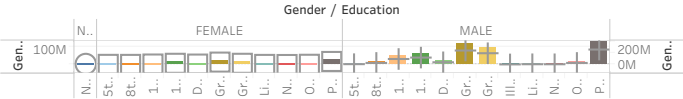
CRIMINAL CASES

Total Criminal Cases
2,018

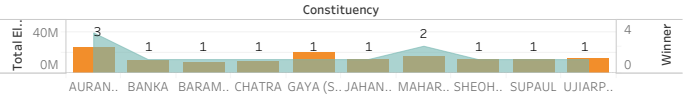
TOTAL VOTES

Total Votes
594,240,703

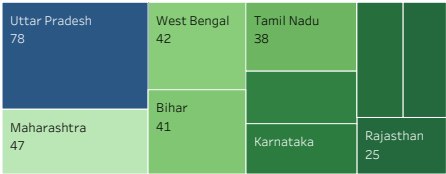
GENDER ED BAR CHAT



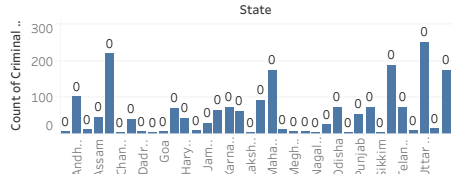
CON-WINNER,TOTAL ELECTORS



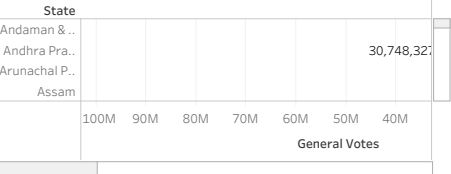
TREEMAP



CRIMINAL CASES BARCHART



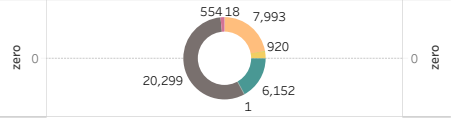
BUTTERFLY CHART



BUBBLE CHART



DOUNUT CHART



TABLE

| Category | Education | | | | |
|----------|-----------|----------|----------|-----------|-----------|
| | Null | 5th Pass | 8th Pass | 10th Pa.. | 12th Pa.. |
| Null | 0 | | | | |
| GENERAL | | 2 | 8 | 35 | 49 |
| SC | | 1 | 3 | 8 | 10 |