

CREDIT CARD TRANSACTION REPORT

Revenue

57M

Total trans amount

46M

total Interest

8.0M

total trans count

667K

Q4

Q3

Q2

Q1

week_start_date

All

Gold

Silver

Blue

Platinum

F

M

Low

High

Med

card_category	Sum of Revenue	Sum of total_trans_amt	Sum of interest_earned
---------------	----------------	------------------------	------------------------

Blue	47188612	37840749	66,14,172.62
------	----------	----------	--------------

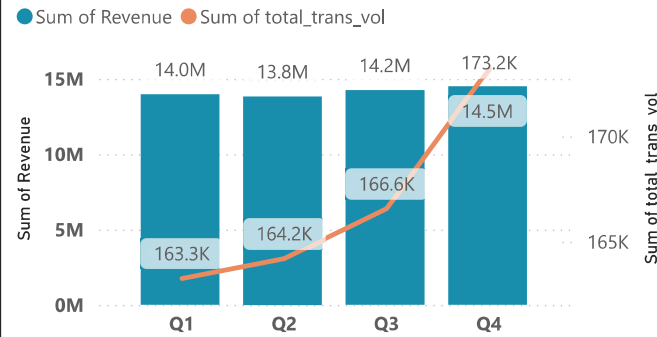
Gold	2533682	2091362	3,84,755.16
------	---------	---------	-------------

Platinum	1135608	953314	1,61,629.05
----------	---------	--------	-------------

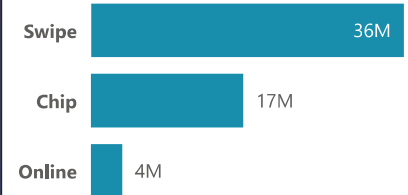
Silver	5659109	4647596	8,21,922.98
--------	---------	---------	-------------

Total	56517011	45533021	79,82,479.81
--------------	-----------------	-----------------	---------------------

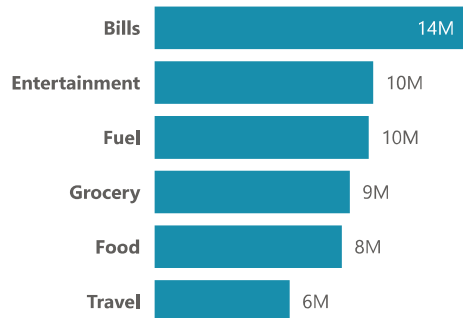
QTR Revenue and total transaction count



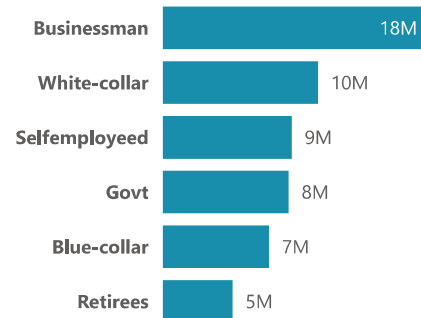
Revenue by use chip



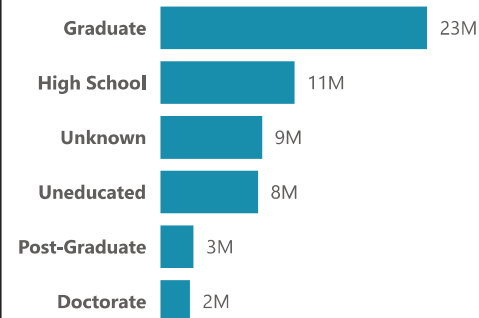
Revenue by expenditure type



Revenue by customer job



Revenue by education level



Revenue by card category

