


CREDIT CARD TRANSACTION REPORT

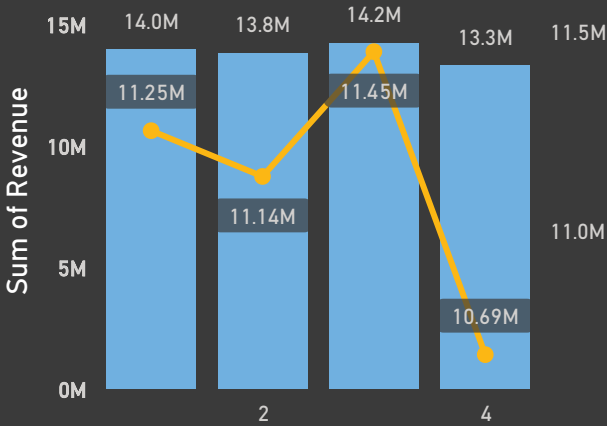


Week_Start_Date

All

QTR Revenue and Total Trans Count

● Sum of Revenue ● Sum of Total_Trans_Amt



Revenue Total Transaction Amt Interest Earned

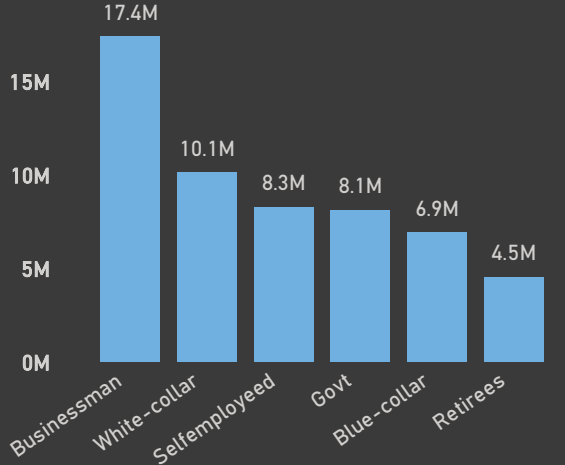
55M

45M

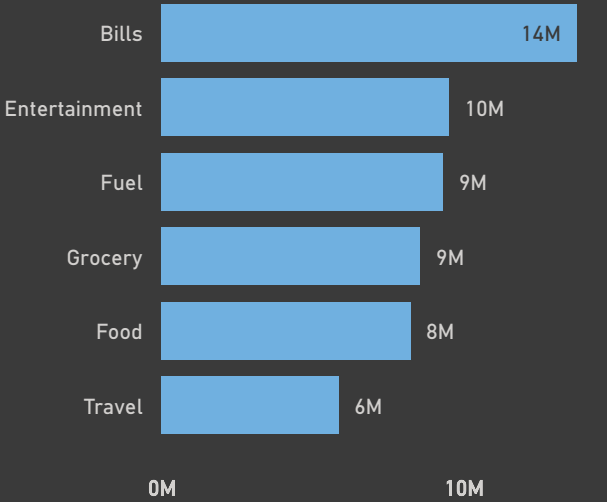
7.84M

Card_Category	Sum of Revenue	Sum of Total_Trans_Amt	Sum of Interest_Earned
Blue	46139398	36957875	64,95,887.74
Silver	5586332	4586746	8,12,081.28
Gold	2454072	2024078	3,73,784.16
Platinum	1135608	953314	1,61,629.05
Total	55315410	44522013	78,43,382.23

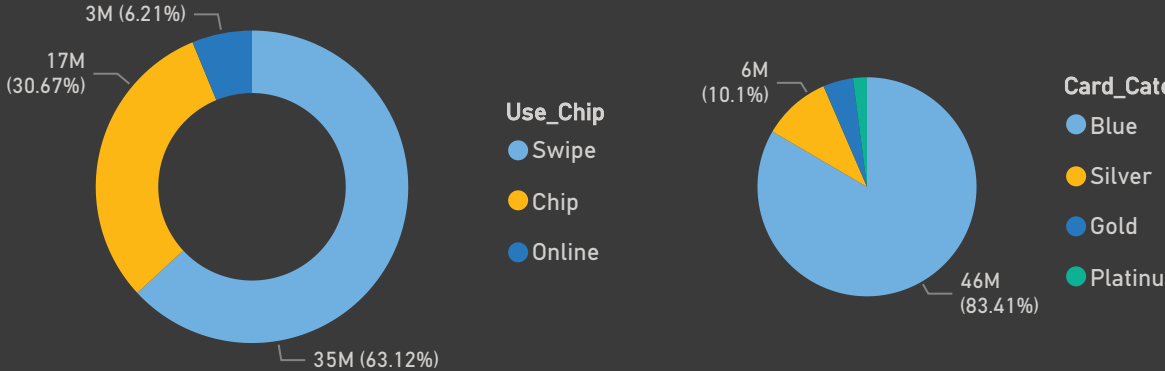
Revenue By Customer Job



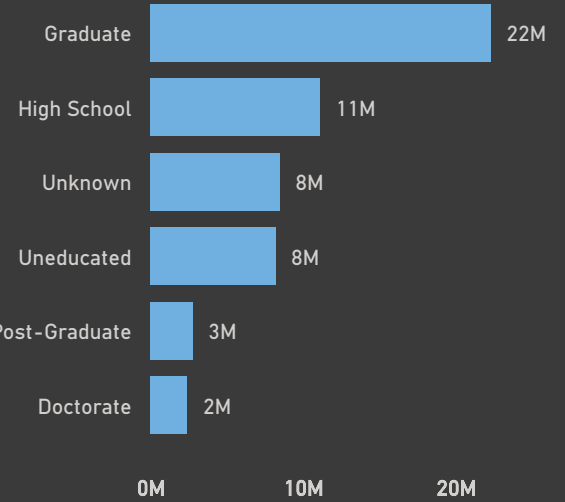
Revenue By Expenditure Type



Revenue By Use Chip Revenue By Card Category



Revenue By Education Level



CREDIT CARD CUSTOMER REPORT

Total Income

576M

M

30M

F

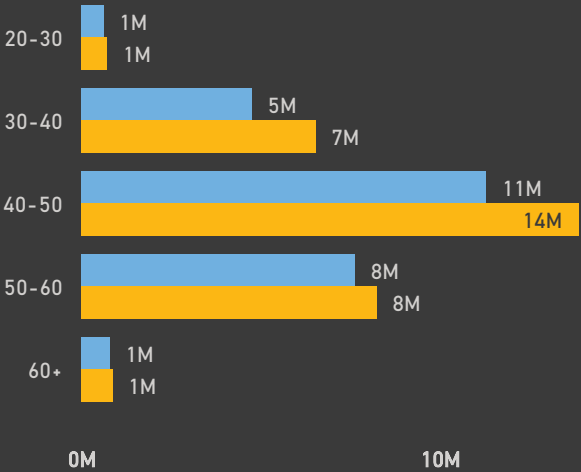
25M

Week_Start_Date

All

Age Group

Gender F M



Sum of Revenue	Customer_Job	Sum of Income	Sum of Interest_Earned
17387832	Businessman	186959919	25,39,390.31
10114656	White-collar	103930055	14,41,073.93
8111701	Govt	88773989	11,60,016.37
8261758	Selfemployeed	75313288	11,19,741.81
6904279	Blue-collar	72262158	9,52,800.57
4535184	Retirees	48675030	6,30,359.24
55315410		575914439	78,43,382.23

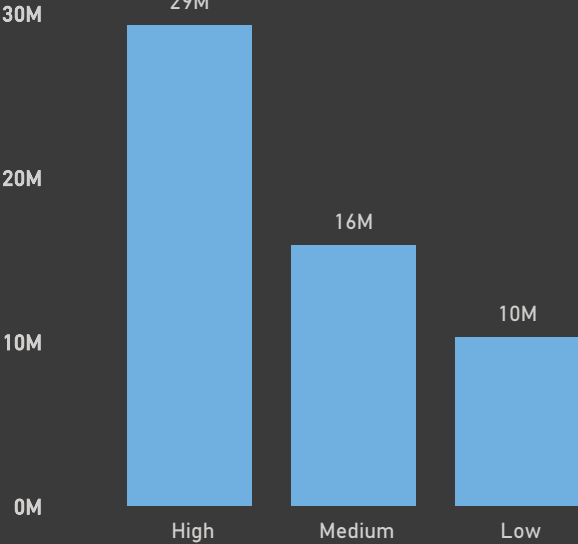
CSS

3.19

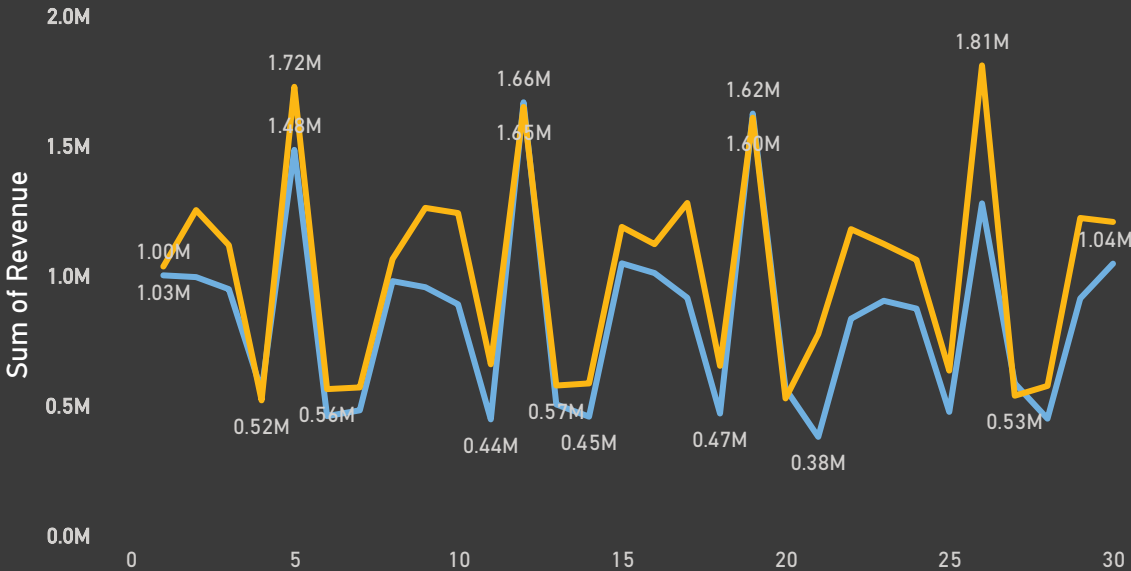
Revenue

55M

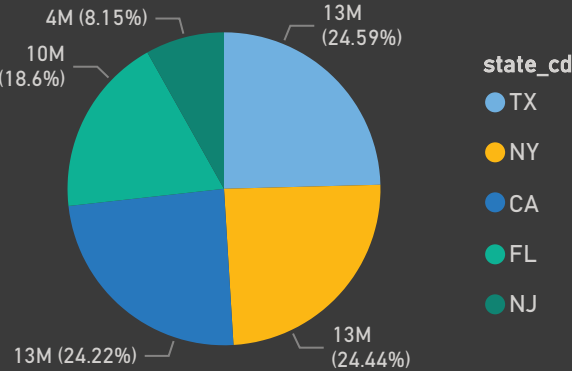
Income



Revenue VS Gender



Top 5 States



Dependent Count

