



Tata Open
3.28M

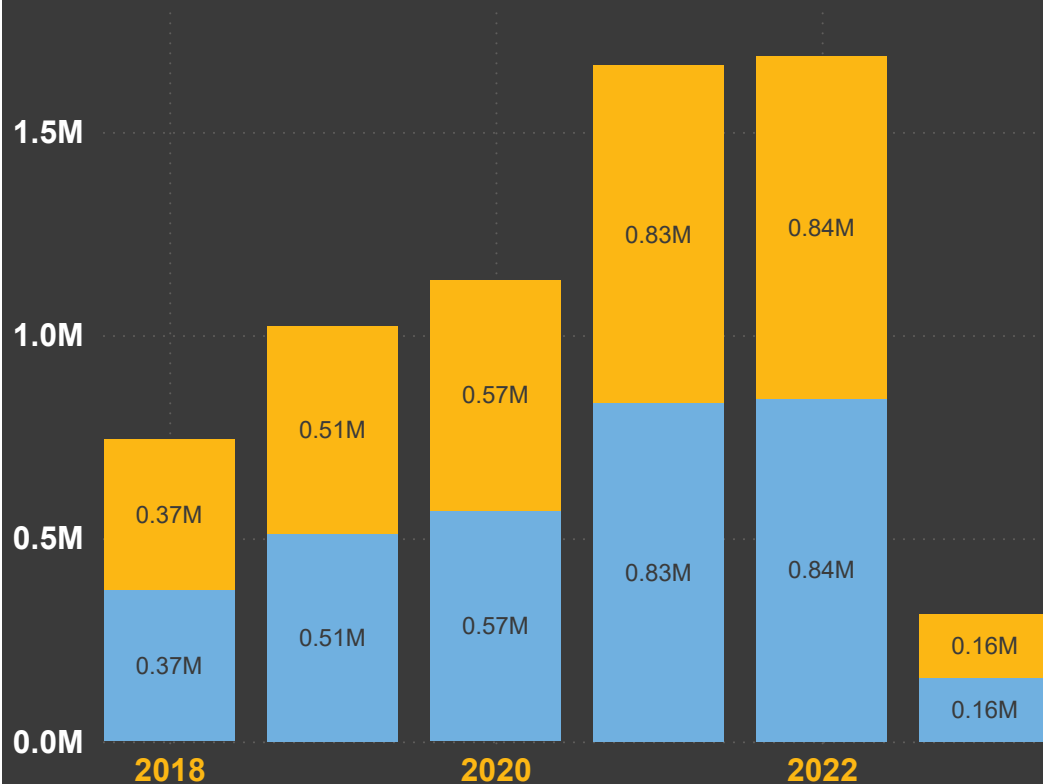
Tata Close
3.28M

Tata High
3.28M

Tata low
3.28M

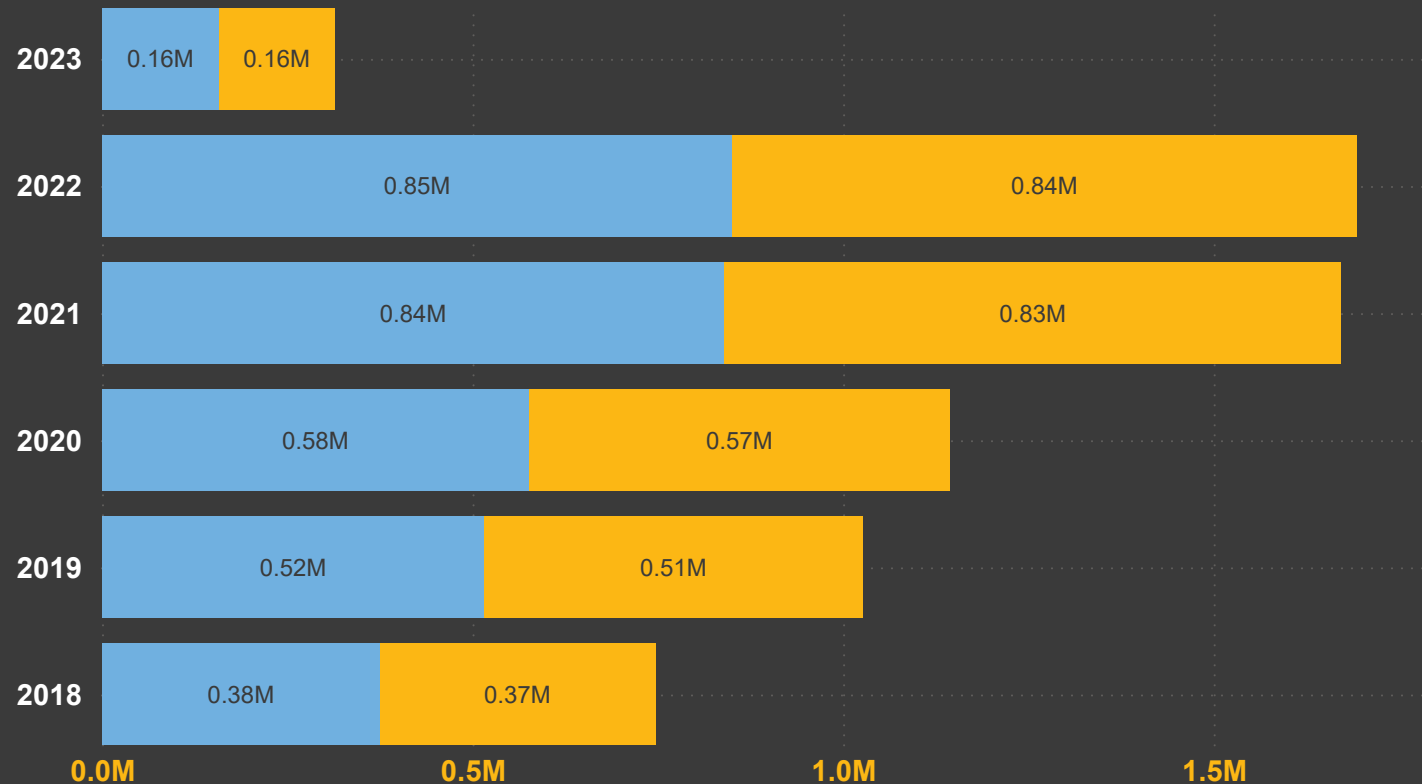
Tata Consultancy Market Summary

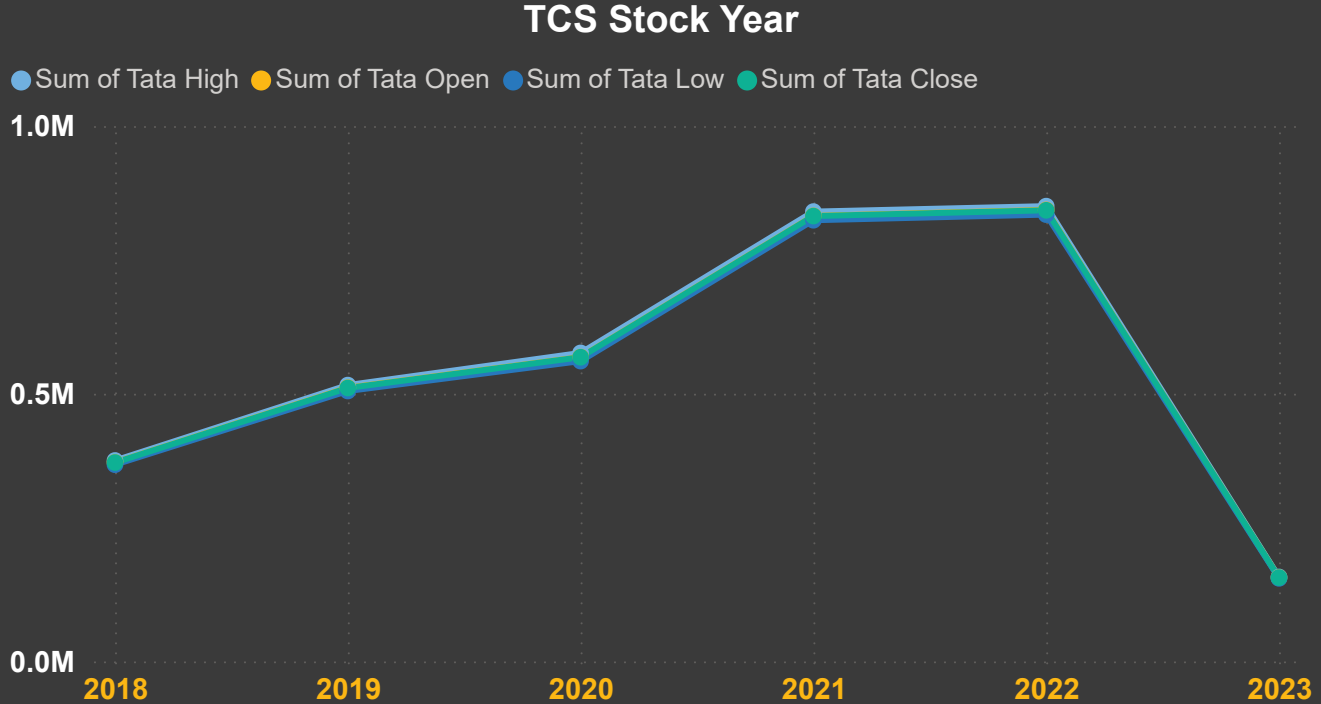
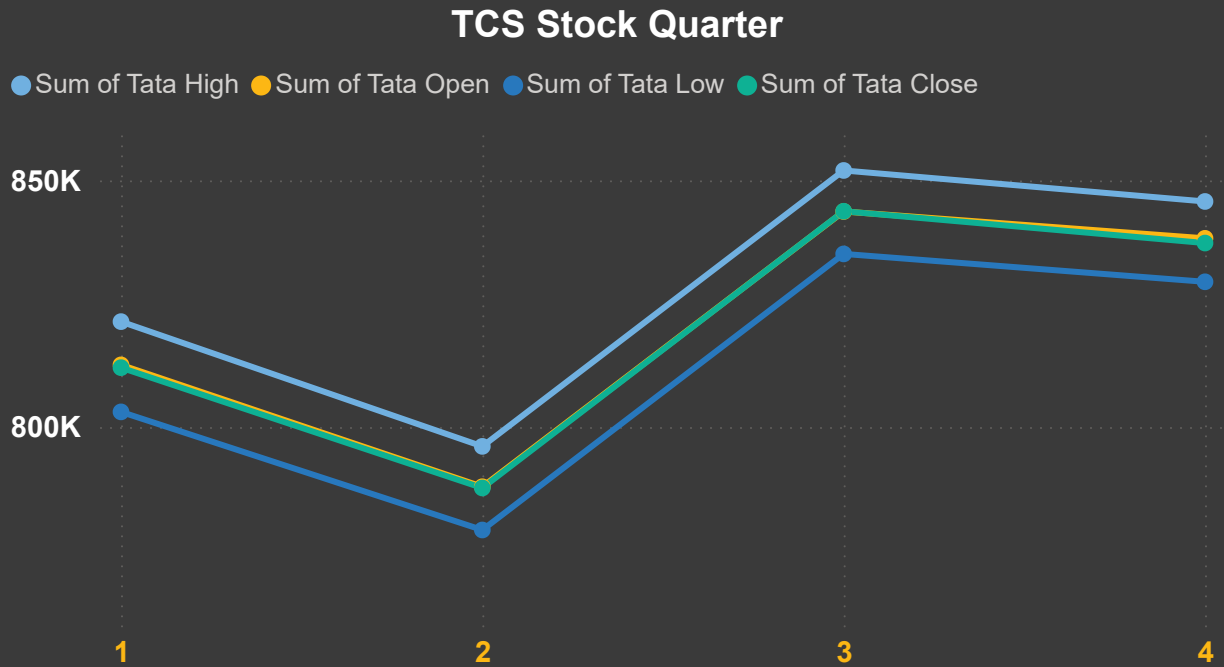
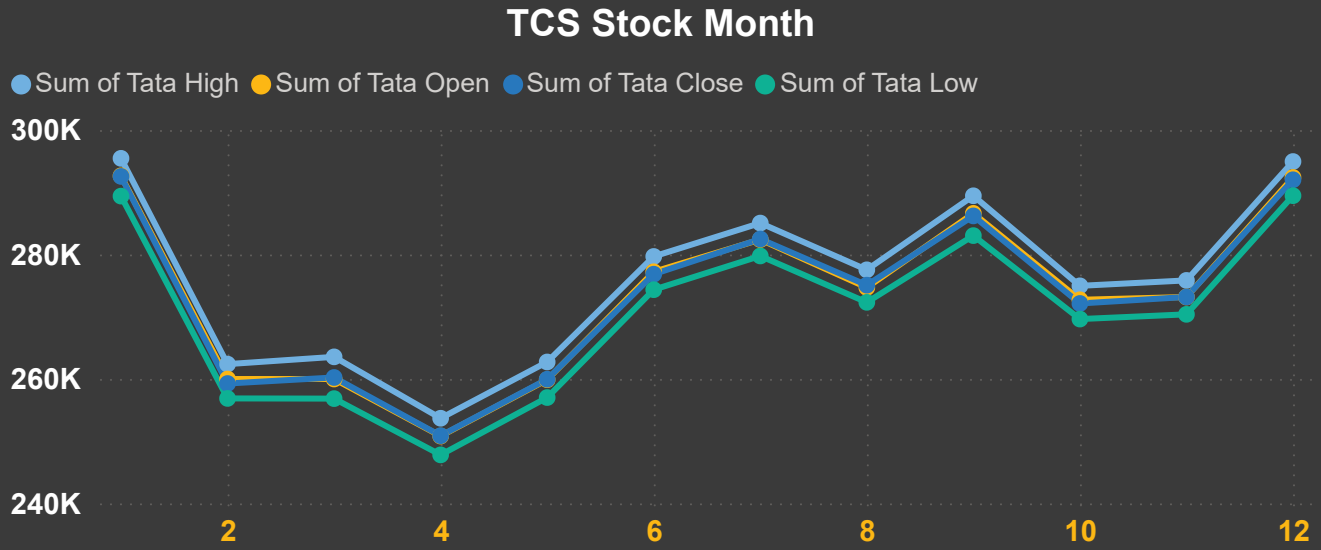
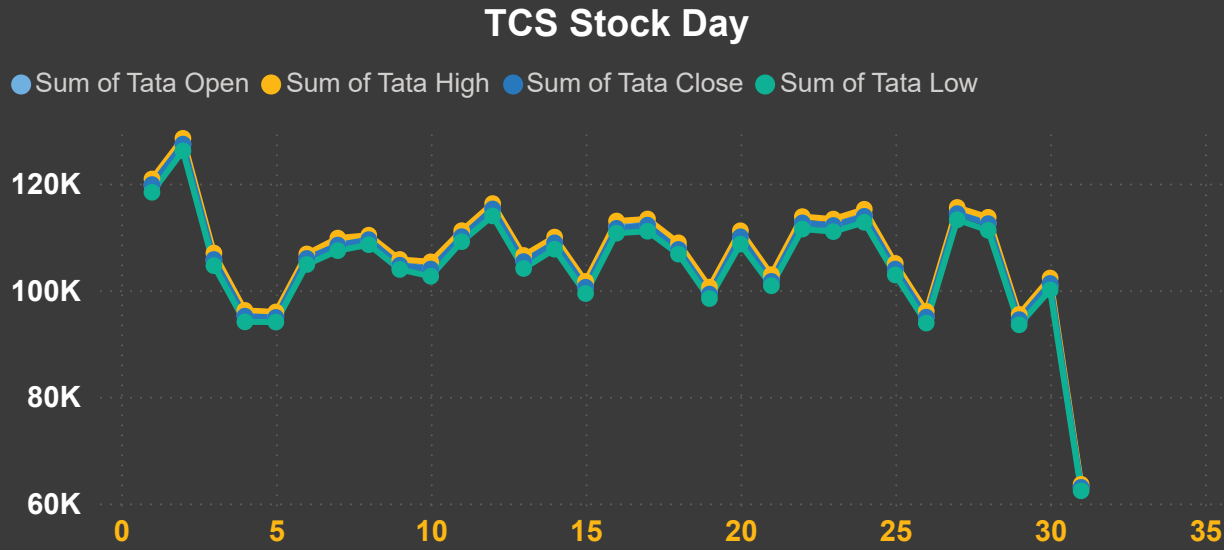
● Sum of Tata Open ● Sum of Tata Close



Tata Consultancy Market Summary

● Sum of Tata High ● Sum of Tata Close





| Year | Quarter | Month | Day | Sum of Tata Open | Sum of Tata High | Sum of Tata Low | Sum of Tata Close |
|-------|---------|-------|-----|------------------|------------------|-----------------|-------------------|
| 2018 | 1 | 1 | 6 | 1,754.00 | 1,757.50 | 1,716.30 | 1,732.45 |
| 2018 | 1 | 1 | 8 | 1,949.95 | 1,981.55 | 1,949.80 | 1,976.50 |
| 2018 | 1 | 1 | 10 | 2,190.90 | 2,275.95 | 2,190.35 | 2,255.55 |
| 2018 | 1 | 1 | 11 | 1,943.65 | 1,944.35 | 1,901.30 | 1,935.75 |
| 2018 | 1 | 2 | 4 | 1,420.00 | 1,457.00 | 1,420.00 | 1,454.82 |
| 2018 | 1 | 2 | 5 | 1,765.25 | 1,766.10 | 1,735.65 | 1,749.88 |
| 2018 | 1 | 2 | 7 | 1,852.00 | 1,857.80 | 1,841.10 | 1,851.35 |
| 2018 | 1 | 2 | 8 | 1,980.00 | 1,985.00 | 1,945.00 | 1,948.40 |
| 2018 | 1 | 2 | 11 | 1,934.20 | 1,954.60 | 1,905.00 | 1,913.45 |
| 2018 | 1 | 3 | 4 | 1,446.05 | 1,464.95 | 1,446.05 | 1,455.63 |
| 2018 | 1 | 3 | 5 | 1,754.90 | 1,763.00 | 1,735.20 | 1,740.93 |
| 2018 | 1 | 3 | 7 | 1,859.95 | 1,879.90 | 1,857.05 | 1,874.05 |
| 2018 | 1 | 3 | 8 | 1,956.50 | 1,982.05 | 1,956.50 | 1,979.45 |
| 2018 | 1 | 3 | 9 | 2,084.80 | 2,090.00 | 2,048.40 | 2,052.90 |
| 2018 | 1 | 3 | 10 | 2,250.30 | 2,255.00 | 2,155.60 | 2,162.85 |
| Total | | | | 32,82,408.75 | 33,15,146.94 | 32,46,703.48 | 32,80,687.32 |