



Count of Employee

Attritions

Avg Age

Avg Salary

Retention Rate

1413

229

37

6.52K

7.04

Count of EmpID

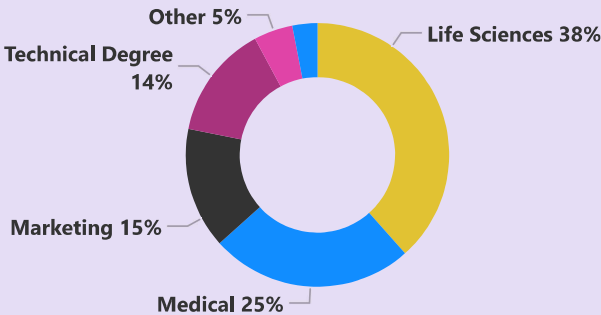
Count of AttritionCount

Average of Age

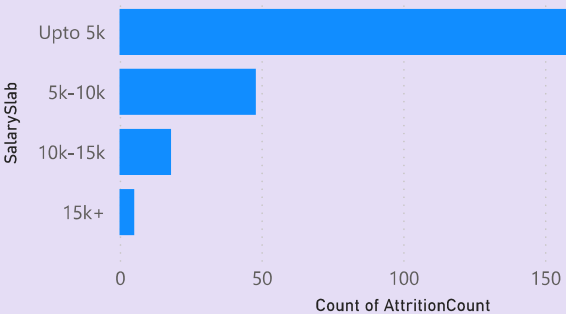
Average of MonthlyIncome

Average of YearsAtCompany

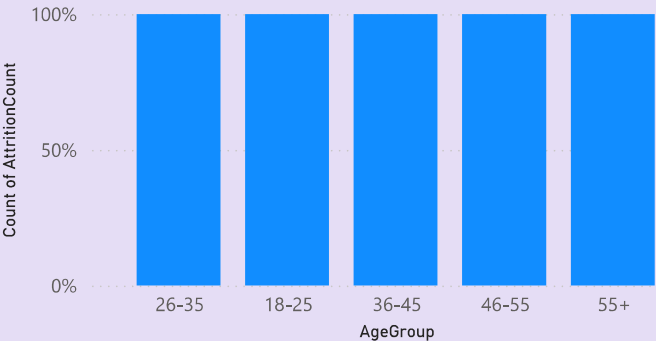
Attrition by EducationField



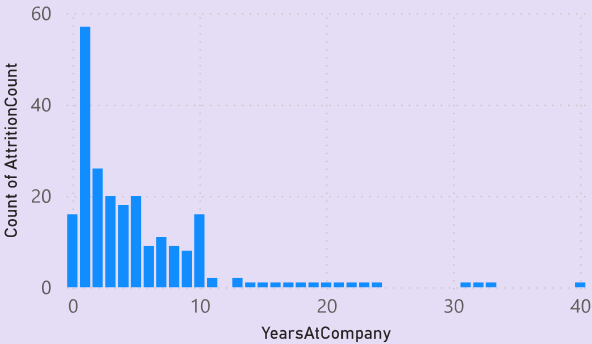
Attrition by Age



Attrition by Age



Count of AttritionCount by YearsAtCompany



JobRole	1	2	3	4	Total
Healthcare Representative	2	2	1	4	9
Human Resources	5	2	3	2	12
Laboratory Technician	18	8	21	13	60
Manager	1	2	1	1	5
Manufacturing Director	2	2	3	2	9
Research Director		1	1		2
Research Scientist	11	10	14	9	44
Sales Executive	16	9	18	12	55
Sales Representative	7	10	9	7	33
Total	62	46	71	50	229

Attrition by Age

