

HR ANALYTICS DASHBOARD

Associates ...

Bachelor's ...

Doctoral De...

High School

Master's De...

Total employees

1470

Attritioncount

237

Attritionrate

16.1%

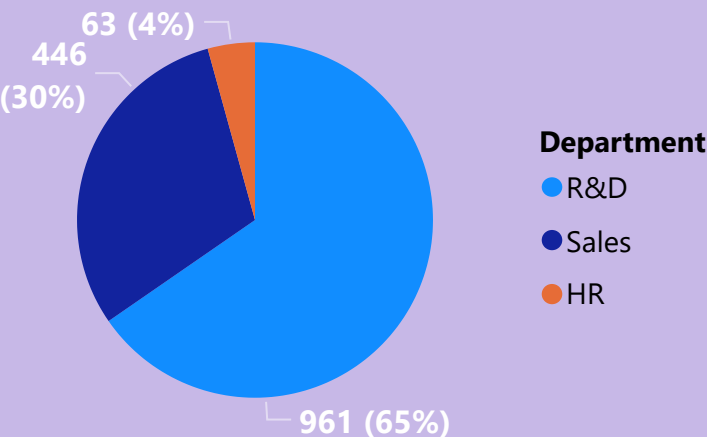
Present employees

1233

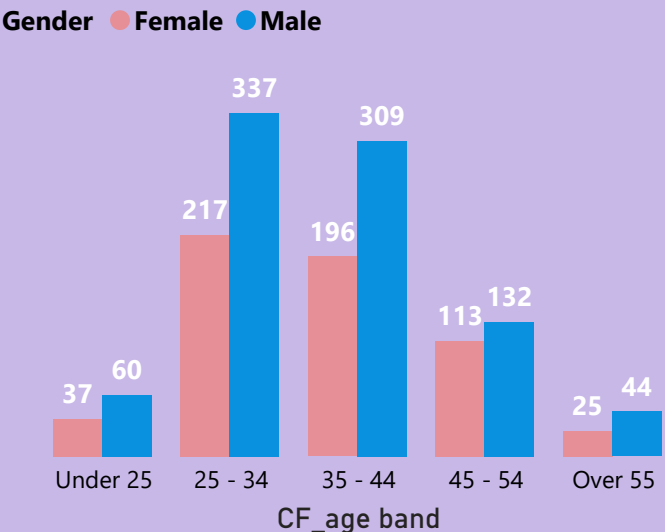
Avg age

37

Department wise Attrition



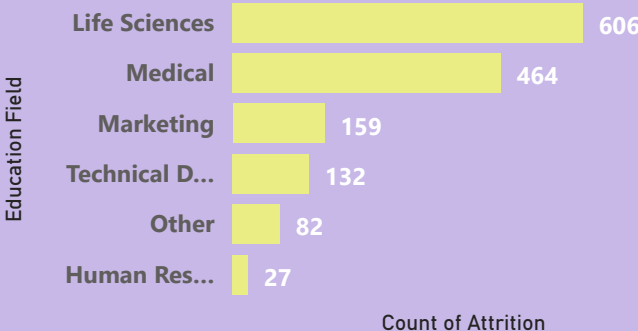
No of Employee Age group



Job Satisfaction Rating

Job Role	1	2	3	4	Total
Healthcare Representative	26	19	43	43	131
Human Resources	10	16	13	13	52
Laboratory Technician	56	48	75	80	259
Manager	21	21	27	33	102
Manufacturing Director	26	32	49	38	145
Research Director	15	16	27	22	80
Research Scientist	54	53	90	95	292
Sales Executive	69	54	91	112	326
Sales Representative	12	21	27	23	83

Education wise Attrition



Attrition Rate by Gender For different Age Group

