

# Credit Card Transaction Report

Revenue

3M

Total Interest

384.76K

Amount

2M

Count

19K

Card_Category	Sum of Revenue	Sum of Total_Trans_Amt	Sum of Interest_Earned
Blue	47,188,611.62	37840749	6,614,172.62
Silver	5,659,108.98	4647596	821,922.98
Gold	2,533,682.16	2091362	384,755.16
Platinum	1,135,608.05	953314	161,629.05
<b>Total</b>	<b>56,517,010.81</b>	<b>45533021</b>	<b>7,982,479.81</b>

Q4

Q3

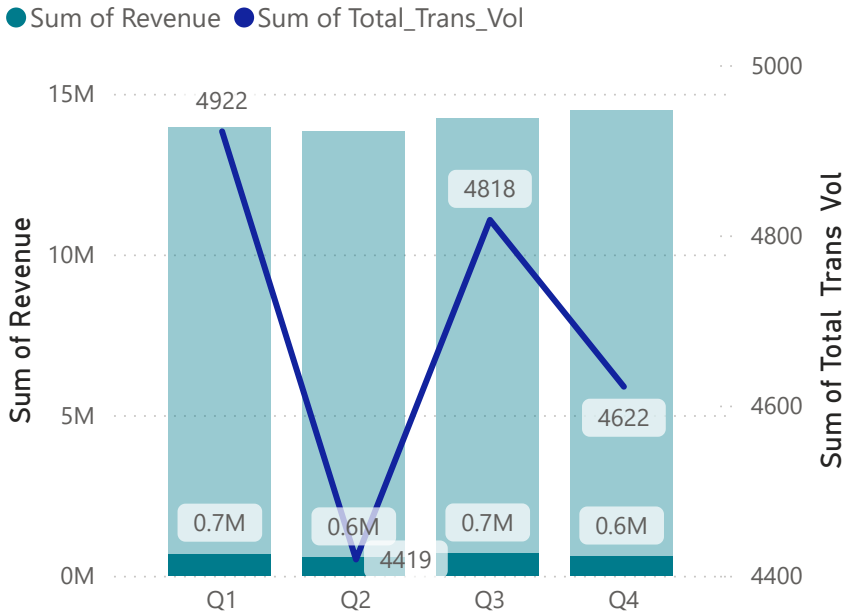
Q2

Q1

Week\_Start\_Date

All

QTR Revenue and Total trans Count



F

M

Gold

Silver

Blue

Platinum

Low

High

Med

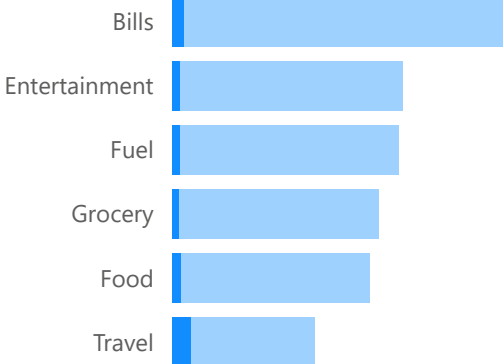
Sum of Revenue by Use Chip

Swipe

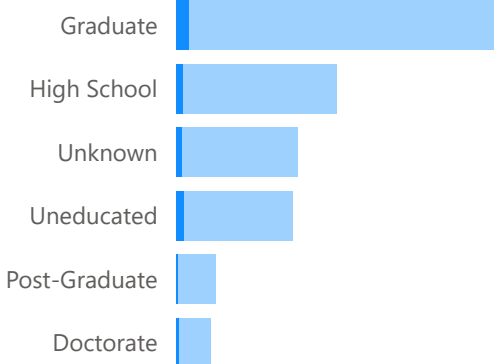
Chip

Online

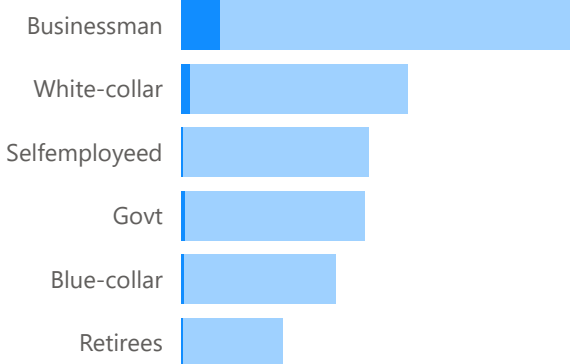
Sum of Revenue by Exp Type



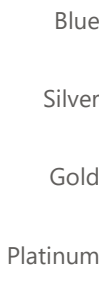
Sum of Revenue by education\_level



Sum of Revenue by customer\_job



Sum of Revenue by Card\_Category



# Credit Card Transaction Report

Revenue

57M

Total Interest

8M

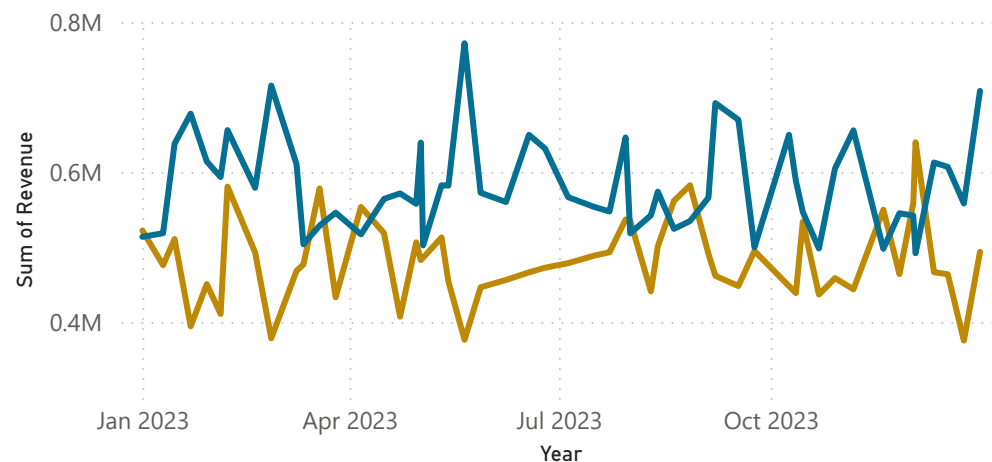
Amount

46M

CSS

3

Revenue By week



Q4

Q3

Q2

Q1

Week\_Start\_Date

All

Gold

Silver

Blue

Platinum

Swipe

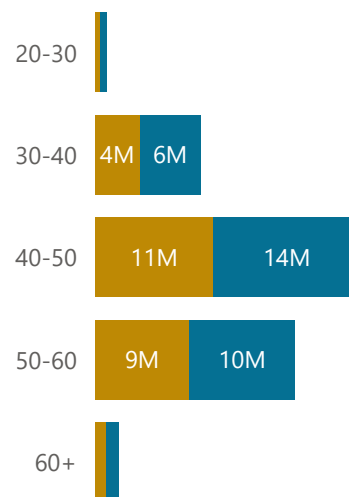
Online

Chip

M

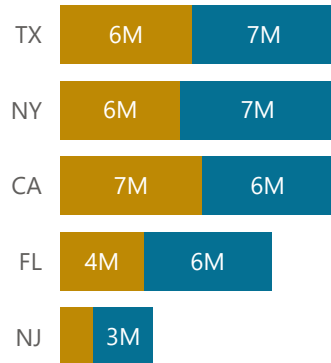
F

Revenue by AgeGroup

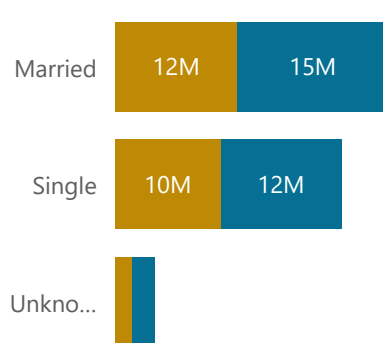


customer_job	Sum of Revenue	Sum of Interest_Earned	Sum of income
Blue-collar	7,040,606.42	967,751.42	73516911
Businessman	17,697,472.01	2,584,604.01	190350431
Govt	8,335,533.84	1,182,230.84	90834727
Retirees	4,617,448.22	641,692.22	49619308
Selfemployeed	8,542,826.40	1,141,510.40	77659931
White-collar	10,283,123.92	1,464,690.92	105618475
<b>Total</b>	<b>56,517,010.81</b>	<b>7,982,479.81</b>	<b>587599783</b>

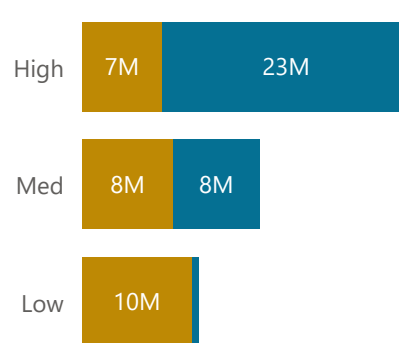
Top 5 States



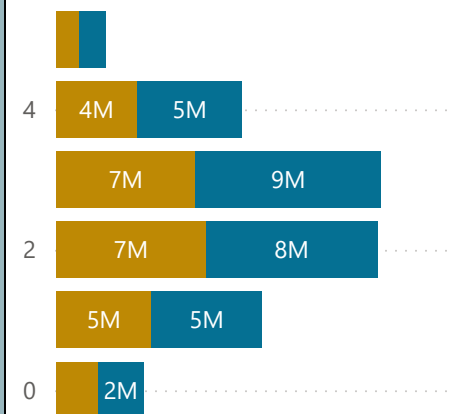
Revenue by Marital Status



Revenue by Income Group



Revenue by dependent



Revenue by education

