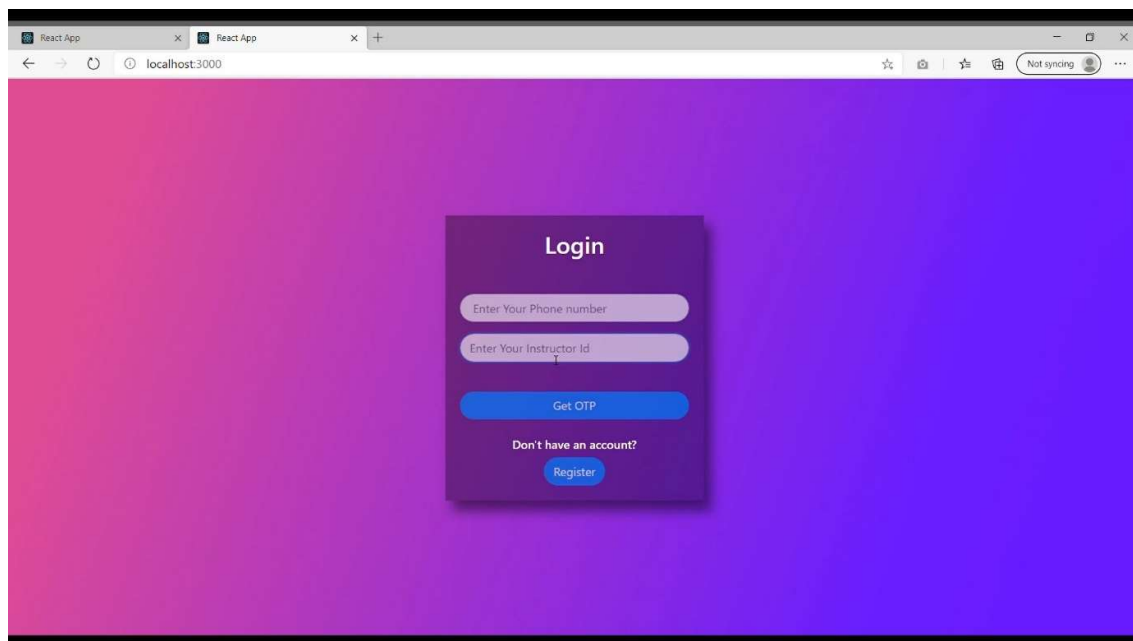


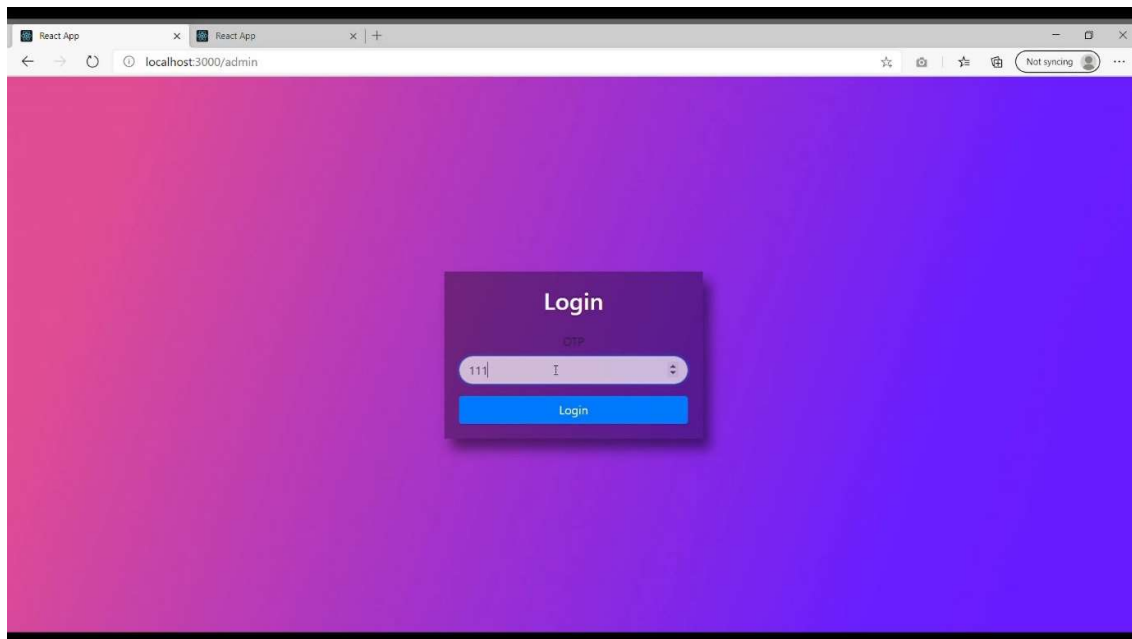
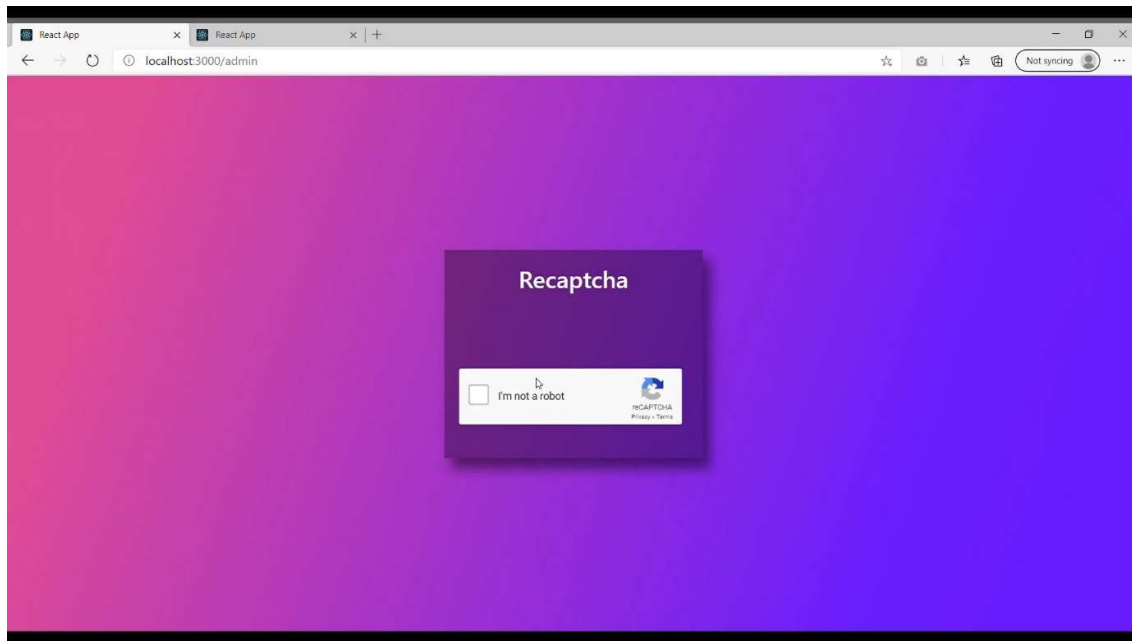
ReactJs Project

PROJECT NAME : LeaderBoards

DESCRIPTION

This project is all about creating a website with the Quiz App with LeaderBoards functionality. Developed this website with user authentication page with mobile verification(OTP) enabled. Created 2 users(Admin & user).



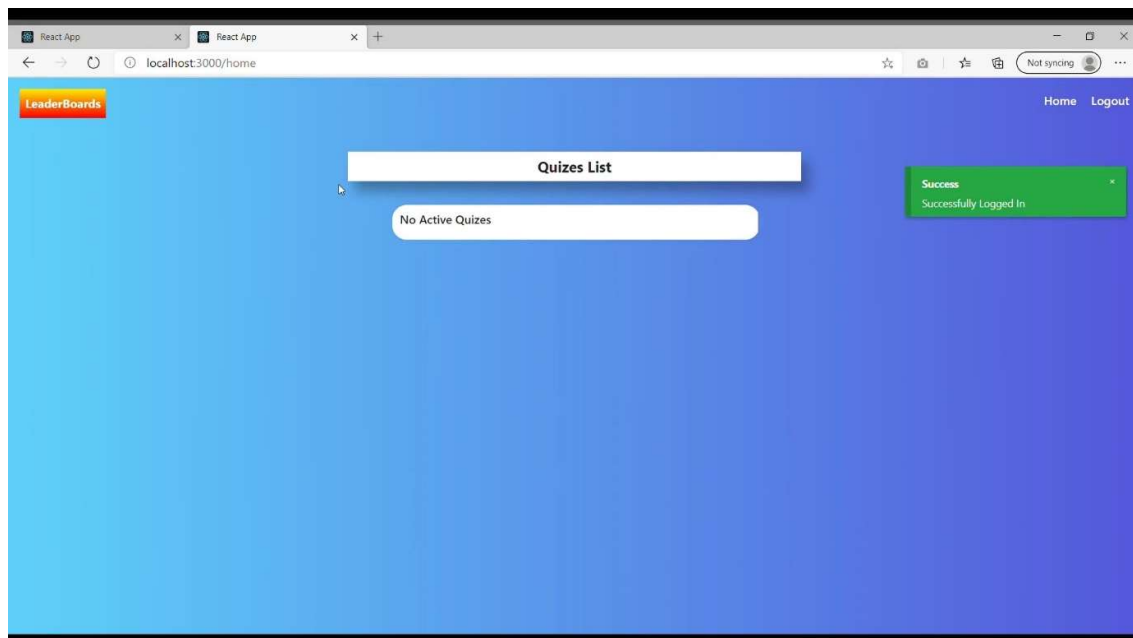


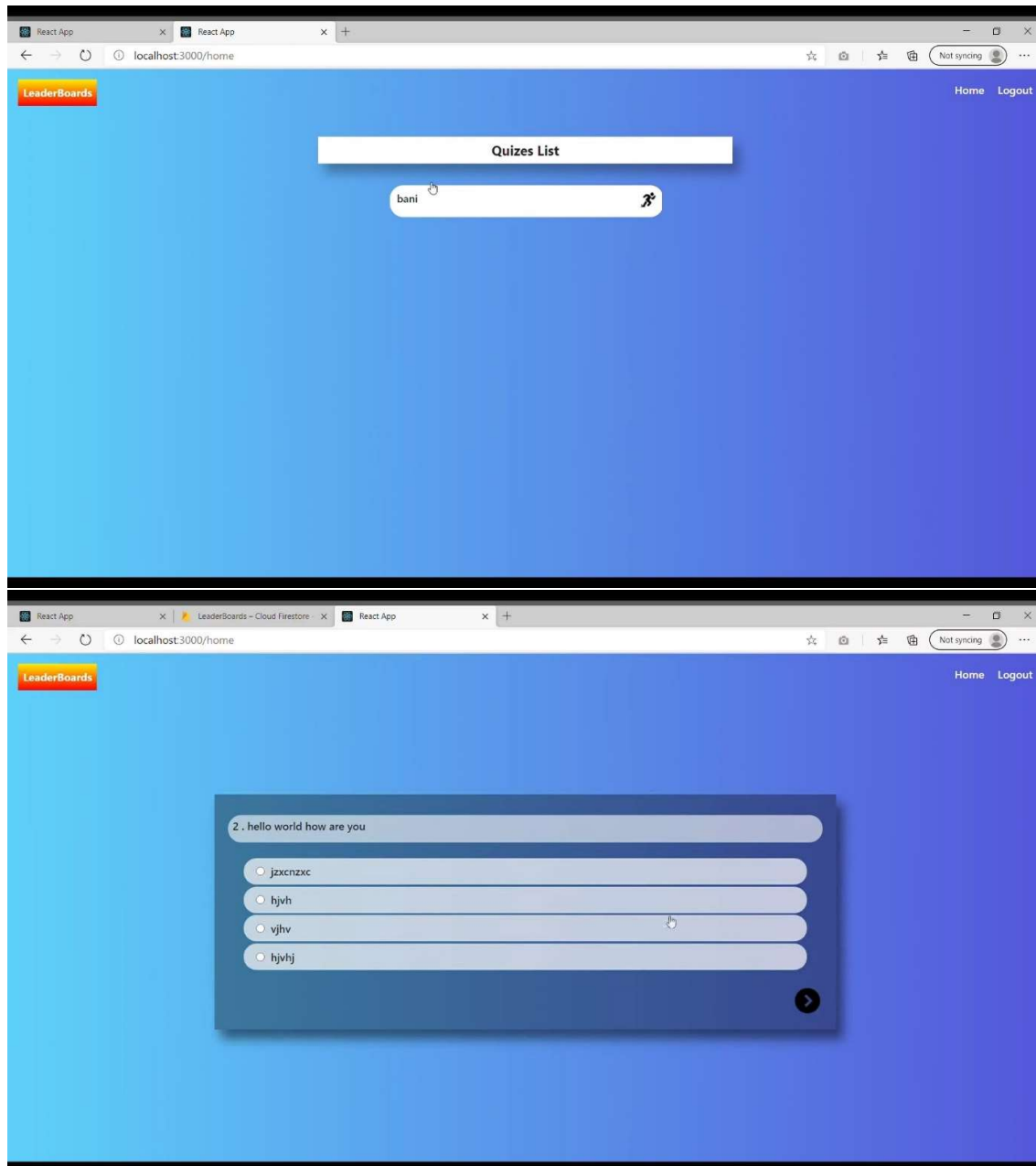
Roles

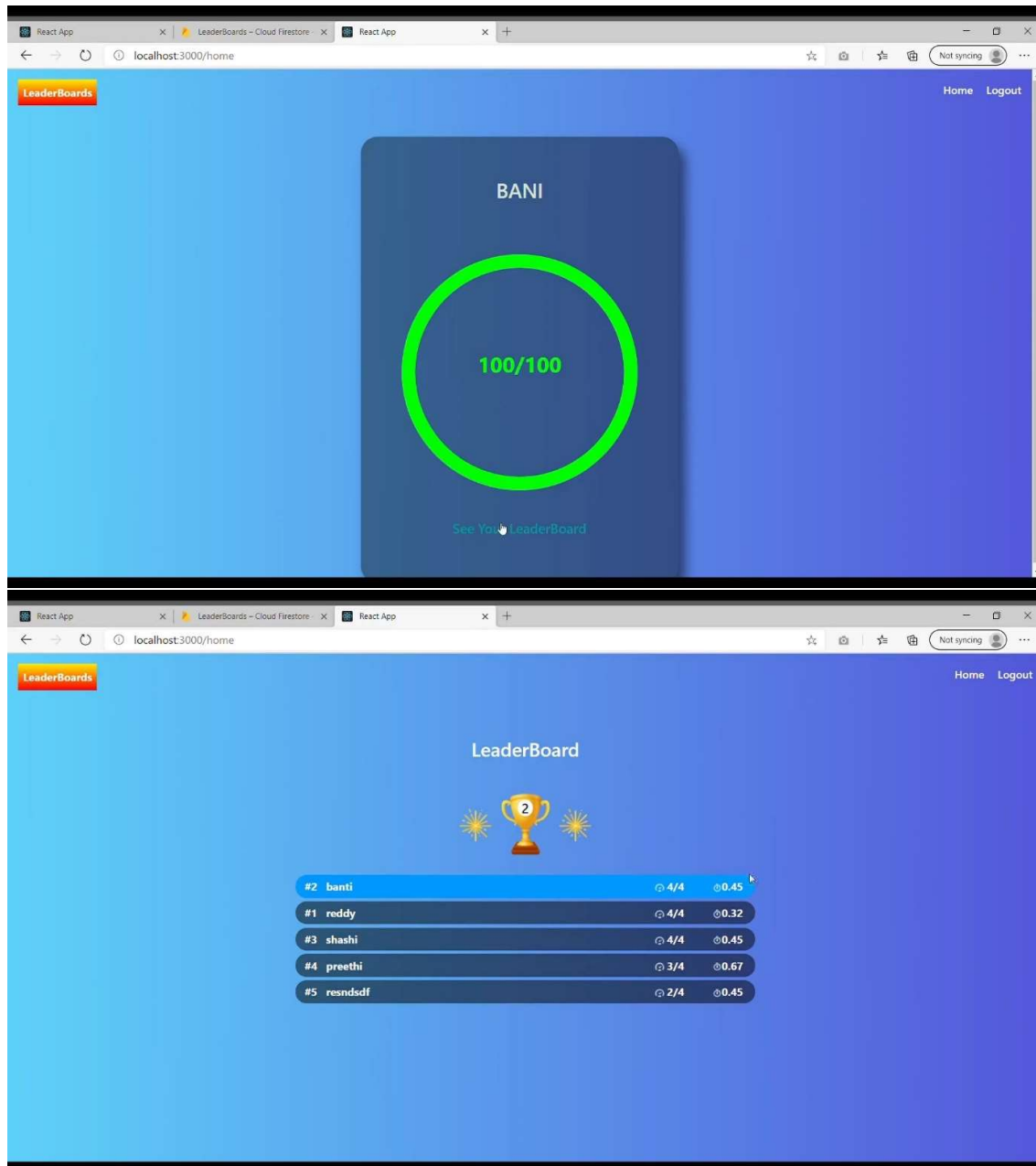
Admin & End user.

End user

Once they logged in with the User login,if there admin activated any quiz it will be visible to User else it Shows No active Quizes . when any Quiz is active Users can view the quizzes activated by admin on different technologies and take the tests. On successful completion on the test their Score will be showcased and there is option for Users under score to view there Leaderborad, their results will be displayed. Also, Leaderboards functionality will be available to know his current stage in the quiz competition.







Admin

Admin have control to create\delete\modify users. And Can create quizzes and Modify quizzes before activating it to users. Admin have analytical data about the results.

The top screenshot shows the 'Quizes List' page. It has a blue gradient background. In the top left corner, there is a 'LeaderBoards' button. In the top right corner, there are 'Quizes' and 'Logout' links. The main content area is titled 'Quizes List' and contains two quiz entries: 'bani' and 'react.js', each with a trash icon to its right.

The bottom screenshot shows the 'Users' page. It has the same blue gradient background. In the top left corner, there is a 'LeaderBoards' button. In the top right corner, there are 'Home' and 'Logout' links. The main content area is titled 'Users' and contains a table with the following data:

| Name | Number | Score | time | Delete |
|------------|----------------|-------|------|--------|
| ajitBSChxz | 23848258938456 | 1/4 | 0.67 | |
| banti | +919912996086 | 3/4 | 0.27 | |
| preethi | +918074375718 | 3/4 | 0.67 | |
| reddy | +912288838478 | 4/4 | 0.45 | |
| resndsdf | +911232343456 | 2/4 | 0.56 | |
| shashi | +911234567890 | 4/4 | 0.45 | |

In the bottom right corner of the bottom screenshot, there is a user profile icon with a plus sign.

The image shows two screenshots of a web application running on localhost:3000/admin/home. The application has a blue gradient background and a 'LeaderBoards' header. The main content area is titled 'Users' and displays a table of user data. In the first screenshot, an 'update' modal is open over the 'preethi' row. In the second screenshot, the 'Add User' form is visible in the bottom right corner.

Users Table (First Screenshot):

| Name | Number | Score | time | Delete |
|---------|---------------|-------|------|--------|
| banti | +919912996086 | 3/4 | 0.27 | |
| preethi | +919912996086 | 3/4 | 0.67 | |
| reddy | +912 | 4/4 | 0.45 | |
| shashi | +911234567890 | 4/4 | 0.45 | |

Users Table (Second Screenshot):

| Name | Number | Score | time | Delete |
|---------|---------------|-------|------|--------|
| banti | +919912996086 | 3/4 | 0.27 | |
| preethi | +918074375718 | 3/4 | 0.67 | |
| reddy | +912288838478 | 4/4 | 0.45 | |
| shashi | +911234567890 | 4/4 | 0.45 | |

Add User Form (Second Screenshot):

resndsdf
2738423835345
2
4
time taken
Add User

React App

React App

+

localhost:3000/admin/home

☆

📷

🌟

🗑️

Not syncing

⋮

LeaderBoards

Home

Logout

Users

| Name | Number | Score | time | Delete |
|---------|---------------|-------|------|--------|
| banti | +919912996086 | 3/4 | 0.27 | |
| preethi | +918074375718 | 3/4 | 0.67 | |
| reddy | +912288838478 | 4/4 | 0.45 | |
| shashi | +911234567890 | 4/4 | 0.45 | |
| resndsf | 2738423835345 | 2/4 | 0.45 | |

React App

React App

+

localhost:3000/admin/home

☆

📷

🌟

🗑️

Not syncing

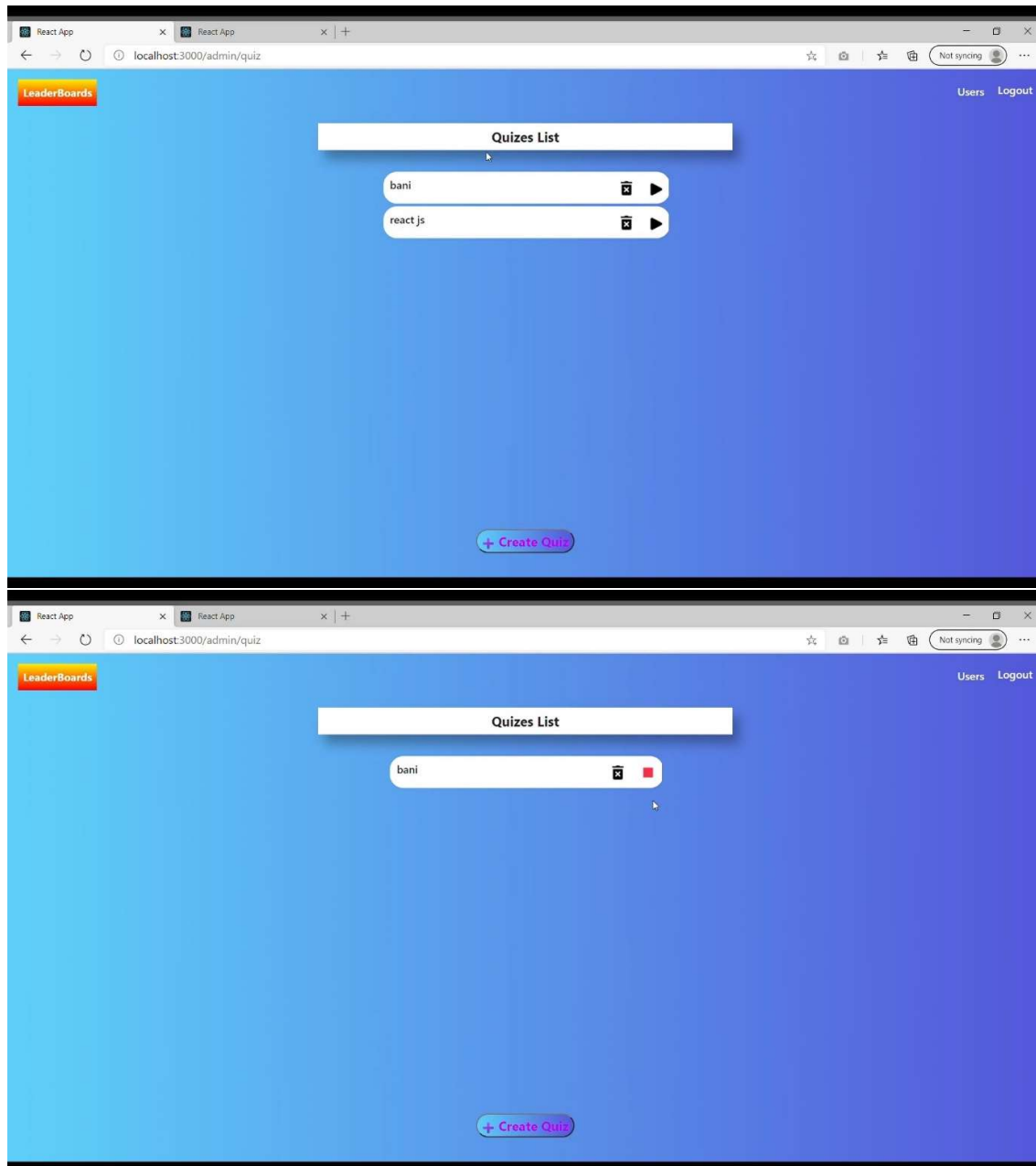
⋮

LeaderBoards

Home

Logout

LeaderBoard



The screenshot shows a web browser window with the URL `localhost:3000/admin/quiz`. The application has a blue gradient background. In the top left corner, there is a 'LeaderBoards' logo. In the top right corner, there are links for 'Home' and 'Logout'. The main form is titled 'Enter Question' and contains five text input fields with the following values: 'zlxchzx cxzviuzx cvzxcgv H', 'byhbnbjhbj', 'hbuhbuh', 'bhbu', and 'bn'. Below these fields is a section titled 'Select Answers' with four radio button options: 'Option-1', 'Option-2', 'Option-3', and 'Option-4'. At the bottom of the form, there are three buttons: 'Add Question', 'Post Quiz', and 'Cancel Posting Quiz'.

The screenshot shows the 'View Quiz' page in the same web browser window. The page has a blue gradient background. In the top left corner, there is a 'LeaderBoards' logo. In the top right corner, there are links for 'Home' and 'Logout'. A 'Back' button is located at the top left of the main content area. The page displays two quiz questions. The first question is '1. hasbdc zxcgxzc zxcvgzx cxz' with four options: 'A. ibhvg', 'B. bblv', 'C. bjv', and 'D. bhjb'. Below the options, it says '1 Answer: bblv'. The second question is '2. zlxchzx cxzviuzx cvzxcgv H' with four options: 'A. byhbnbjhbj', 'B. hbuhbuh', 'C. bhbu', and 'D. bn'. Below the options, it says '2 Answer: bhbu'.