



Home

Best/Worst

RUSH DAY AND TIME

DAYS

Orders are **highest** on weekends, **Friday & Saturday**

MONTHLY

There are **maximum** orders from month of **May & July**

SALES PERFORMANCE

CATEGORY

**Classic Category** contributes to **maximum** sales & Total orders

SIZE

**Large size pizza** contributes to **maximum** sales



817.86K

Total Revenue



38.31

Avg Order Value



50K

Pizza Sold



21K

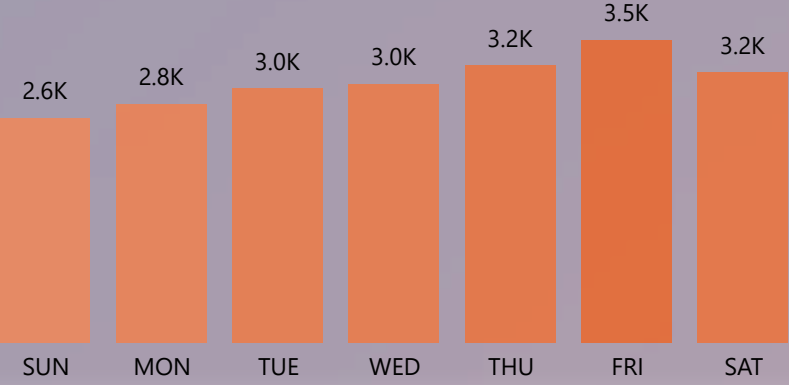
Total Order



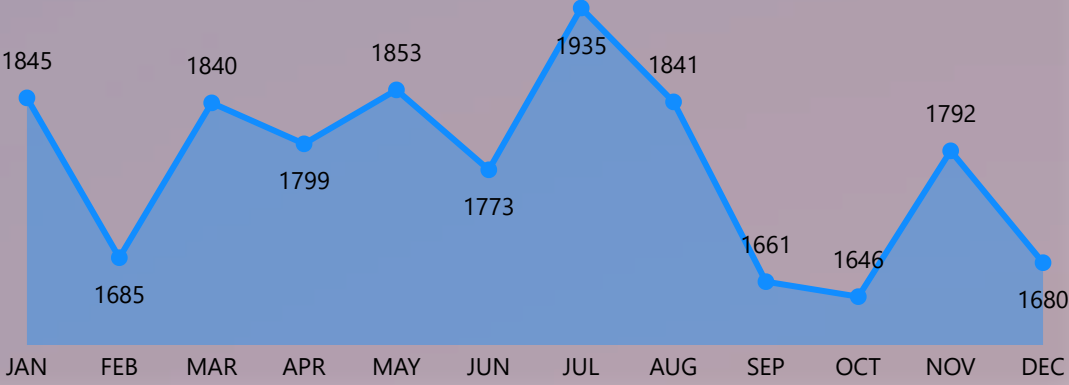
2.32

Avg Order Per Pizza

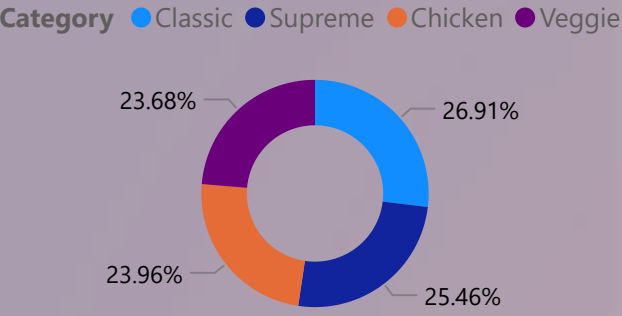
Total Order by Day



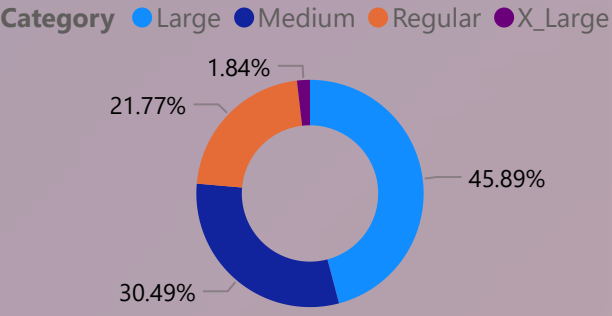
Total Order by Day




Revenue by Pizza Category



Revenue by Pizza Size



Pizza Slod By Category





Home



Best/Worst



RUSH DAY AND TIME

REVENUE

The Thai Chicken Pizza Contribute to maximum Revenue

QUANTITY

The Classic Deluxe Pizza Contribute to maximum total quantity

TOTAL ORDERS

The Classic Deluxe Pizza Contribute to maximum total orders

SALES PERFORMANCE

REVENUE

The Brie carre Pizza Contribute to minimum Revenue

QUANTITY

The Brie carre Pizza Contribute to minimum total quantity

TOTAL ORDERS

The Brie carre Pizza Contribute to minimum total orders



817.86K

Total Revenue



38.31

Avg Order Value



50K

Pizza Sold



21K

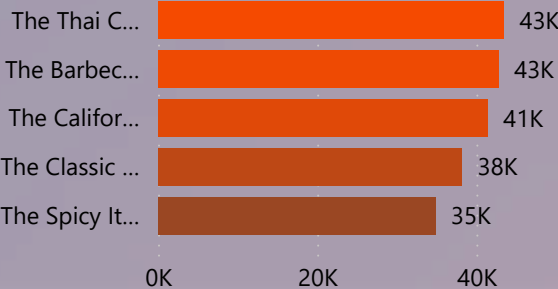
Total Order



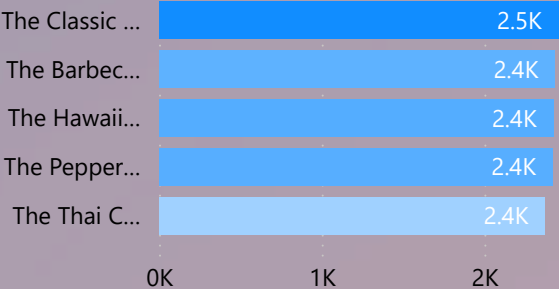
2.32

Avg Order Per Pizza

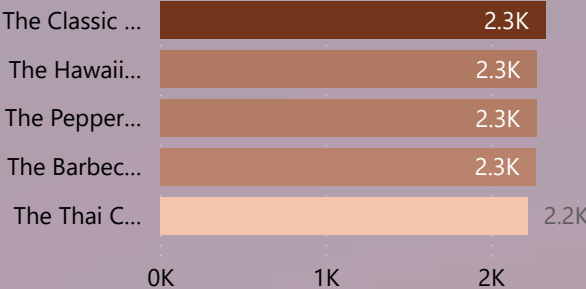
Top 5 Pizza By Revenue



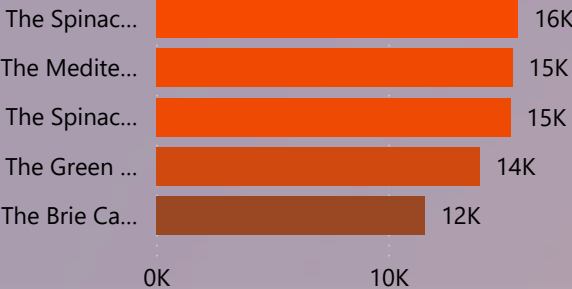
Top 5 Pizza By Quantity



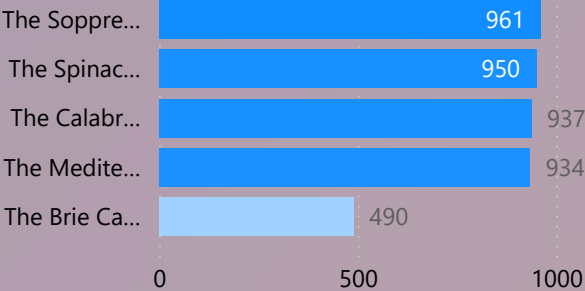
Top 5 Pizza By Order



Bottom 5 Pizza By Revenue



Bottom 5 Pizza By Quantity



Bottom 5 Pizza By Order

