

```
In [175... import pandas as pd
import numpy as np
import requests
import json
import matplotlib.pyplot as plt
import cfbd
from sqlalchemy import create_engine, text

In [176... #setting some configurations
pd.set_option('display.max_columns', None) # do not truncate columns

CFBD_API_KEY = os.getenv('

In [177... config = cfbd.Configuration()
config.api_key['Authorization'] = CFBD_API_KEY
config.api_key_prefix['Authorization'] = 'Bearer'
api_config = cfbd.ApiClient(configuration)

In [178... # Fetching FBS teams data
try:
    teams = teams_api.get_fbs_teams()
    if not teams:
        raise ValueError("No teams data retrieved.")
except Exception as e:
    print(f"Error fetching teams data: {e}")
    teams = []

In [179... teams_df = pd.DataFrame(teams_data)

In [180... # Flattening and expanding the teams data
teams_data = []
for team in teams:
    team_dict = team.to_dict()
    location = team_dict.pop('location', {})
    for key, value in location.items():
        team_dict[f'location_{key}'] = value
    teams_data.append(team_dict)

teams_df = pd.DataFrame(teams_data)

In [181... # Fetching conferences data
conferences_api = cfbd.ConferencesApi(api_config)
try:
    conferences = conferences_api.get_conferences()
    if not conferences:
        raise ValueError("No conferences data retrieved.")
except Exception as e:
    print(f"Error fetching conferences data: {e}")
    conferences = []

# Creating a DataFrame from the fetched conferences data
```

```
conferences_data = [conf.to_dict() for conf in conferences]
conferences_df = pd.DataFrame(conferences_data)
```

```
In [182... # Fetching games data for the year 2021
games_api = cfbd.GamesApi(api_config)
try:
    games = games_api.get_games(year=2021)
    if not games:
        raise ValueError("No games data retrieved.")
except Exception as e:
    print(f"Error fetching games data: {e}")
    games = []
```

```
In [183... # Creating a DataFrame from the fetched games data with additional columns
games_data = []
for g in games:
    game_dict = {
        'home_team': g.home_team,
        'home_points': g.home_points,
        'away_team': g.away_team,
        'away_points': g.away_points,
        'venue': g.venue,
        'start_date': g.start_date,
        'conference_game': g.conference_game,
        'neutral_site': g.neutral_site,
        'season': g.season,
        'week': g.week,
    }
    games_data.append(game_dict)
```

```
In [184... # Fetching player stats
plays_api = cfbd.PlaysApi(api_config)
try:
    player_stats = plays_api.get_play_stat_types()
    if not player_stats:
        raise ValueError("No player stats data retrieved.")
except Exception as e:
    print(f"Error fetching player stats data: {e}")
    player_stats = []

player_stats_data = [stat.to_dict() for stat in player_stats]
player_stats_df = pd.DataFrame(player_stats_data)
```

```
In [185... # Fetching team stats
stats_api = cfbd.StatsApi(api_config)
try:
    team_stats = stats_api.get_team_season_stats(year=2021)
    if not team_stats:
        raise ValueError("No team stats data retrieved.")
except Exception as e:
    print(f"Error fetching team stats data: {e}")
    team_stats = []
```

```
team_stats_data = [stat.to_dict() for stat in team_stats]
team_stats_df = pd.DataFrame(team_stats_data)
```

```
In [186... # Fetching team rankings
rankings_api = cfbd.RankingsApi(api_config)
try:
    rankings = rankings_api.get_team_rankings(year=2021)
    if not rankings:
        raise ValueError("No rankings data retrieved.")
except Exception as e:
    print(f"Error fetching rankings data: {e}")
    rankings = []

rankings_data = []
for ranking in rankings:
    for poll in ranking.polls:
        for rank in poll.ranks:
            rank_dict = rank.to_dict()
            rank_dict.update({
                'season': ranking.season,
                'week': ranking.week,
                'poll': poll.poll
            })
            rankings_data.append(rank_dict)

rankings_df = pd.DataFrame(rankings_data)
```

```
In [187... # Fetching recruiting data
recruiting_api = cfbd.RecruitingApi(api_config)
try:
    recruiting = recruiting_api.get_recruiting_players(year=2021)
    if not recruiting:
        raise ValueError("No recruiting data retrieved.")
except Exception as e:
    print(f"Error fetching recruiting data: {e}")
    recruiting = []

recruiting_data = [rec.to_dict() for rec in recruiting]
recruiting_df = pd.DataFrame(recruiting_data)
```

```
In [188... # Fetching team recruiting rankings and ratings
try:
    team_recruiting = recruiting_api.get_recruiting_teams(year=2021)
    if not team_recruiting:
        raise ValueError("No team recruiting data retrieved.")
except Exception as e:
    print(f"Error fetching team recruiting data: {e}")
    team_recruiting = []

team_recruiting_data = [rec.to_dict() for rec in team_recruiting]
team_recruiting_df = pd.DataFrame(team_recruiting_data)
```

```
In [189... # Flatten nested dictionary columns
def flatten_columns(df, col):
    col_flat = pd.json_normalize(df[col])
    col_flat.columns = [f"{col}_{subcol}" for subcol in col_flat.columns]
    df = df.drop(col, axis=1).join(col_flat)
    return df

# Flatten the 'hometown_info' column in recruiting_df
if 'hometown_info' in recruiting_df.columns:
    recruiting_df = flatten_columns(recruiting_df, 'hometown_info')
```

```
In [190... games_df = pd.DataFrame(games_data)
games_df['margin'] = games_df['home_points'] - games_df['away_points']
```

```
In [191... # Database connection
db_string = ""
db_engine = create_engine(db_string)
```

```
In [192... # Insert data into PostgreSQL database
games_df.to_sql('cfb_games_2021', db_engine, if_exists='replace', index=False)
teams_df.to_sql('cfb_teams_2021', db_engine, if_exists='replace', index=False)
conferences_df.to_sql('cfb_conferences_2021', db_engine, if_exists='replace', index=False)
player_stats_df.to_sql('cfb_player_stats_2021', db_engine, if_exists='replace', index=False)
team_stats_df.to_sql('cfb_team_stats_2021', db_engine, if_exists='replace', index=False)
rankings_df.to_sql('cfb_rankings_2021', db_engine, if_exists='replace', index=False)
recruiting_df.to_sql('cfb_recruiting_2021', db_engine, if_exists='replace', index=False)
team_recruiting_df.to_sql('cfb_team_recruiting_2021', db_engine, if_exists='replace', index=False)
```

Out[192... 191

```
In [195... # Load the cfb_rankings_2021 and cfb_team_recruiting_2021 tables from the database
rankings_df = pd.read_sql('SELECT * FROM cfb_rankings_2021', db_engine)
team_recruiting_df = pd.read_sql('SELECT * FROM cfb_team_recruiting_2021', db_engine)

# Display the first few rows and column information for inspection
print("Rankings DataFrame Info:")
print(rankings_df.info())
print("\nRankings DataFrame Head:")
print(rankings_df.head())

print("\nTeam Recruiting DataFrame Info:")
print(team_recruiting_df.info())
print("\nTeam Recruiting DataFrame Head:")
print(team_recruiting_df.head())
```

Rankings DataFrame Info:

<class 'pandas.core.frame.DataFrame'>

RangeIndex: 1275 entries, 0 to 1274

Data columns (total 8 columns):

#	Column	Non-Null Count	Dtype
0	rank	1275 non-null	int64
1	school	1275 non-null	object
2	conference	1275 non-null	object
3	first_place_votes	1275 non-null	int64
4	points	1275 non-null	int64
5	season	1275 non-null	int64
6	week	1275 non-null	int64
7	poll	1275 non-null	object

dtypes: int64(5), object(3)

memory usage: 79.8+ KB

None

Rankings DataFrame Head:

	rank	school	conference	first_place_votes	points	season	week	\
0	1	Alabama	SEC	63	1621	2021	1	
1	2	Clemson	ACC	0	1508	2021	1	
2	3	Oklahoma	Big 12	2	1481	2021	1	
3	4	Ohio State	Big Ten	0	1435	2021	1	
4	5	Georgia	SEC	0	1386	2021	1	

	poll
0	Coaches Poll
1	Coaches Poll
2	Coaches Poll
3	Coaches Poll
4	Coaches Poll

Team Recruiting DataFrame Info:

<class 'pandas.core.frame.DataFrame'>

RangeIndex: 191 entries, 0 to 190

Data columns (total 4 columns):

#	Column	Non-Null Count	Dtype
0	year	191 non-null	int64
1	rank	191 non-null	int64
2	team	191 non-null	object
3	points	191 non-null	float64

dtypes: float64(1), int64(2), object(1)

memory usage: 6.1+ KB

None

Team Recruiting DataFrame Head:

	year	rank	team	points
0	2021	1	Alabama	327.91
1	2021	2	Ohio State	309.49
2	2021	3	Georgia	294.55
3	2021	4	LSU	291.37
4	2021	5	Clemson	291.20

```
In [196... # Load the cfb_rankings_2021 table from the database
rankings_df = pd.read_sql('SELECT * FROM cfb_rankings_2021', db_engine)

# Group by week and display the rankings for each week
rankings_by_week = rankings_df.groupby('week')

# Iterate over each week and display the rankings
for week, group in rankings_by_week:

    print(f"\nRankings for Week {week}:")
    print(group.sort_values(by='rank'))

# Display the unique weeks present in the data
print("\nUnique weeks in the rankings data:", rankings_df['week'].unique())
```

## Rankings for Week 1:

	rank	school	conference	first_place_votes	points	season
\						
0	1	Alabama	SEC	63	1621	2021
25	1	Alabama	SEC	47	1548	2021
75	1	West Florida	Gulf South	26	698	2021
50	1	Sam Houston State	AWC	18	682	2021
76	2	Minnesota State	Northern Sun	2	673	2021
..	...	...	...	...	...	...
48	24	Utah	Pac-12	0	176	2021
23	24	Coastal Carolina	Sun Belt	0	150	2021
24	25	Ole Miss	SEC	0	149	2021
74	25	Austin Peay	OVC	0	65	2021
49	25	Arizona State	Pac-12	0	125	2021

	week	poll
0	1	Coaches Poll
25	1	AP Top 25
75	1	AFCA Division II Coaches Poll
50	1	FCS Coaches Poll
76	1	AFCA Division II Coaches Poll
..	...	...
48	1	AP Top 25
23	1	Coaches Poll
24	1	Coaches Poll
74	1	FCS Coaches Poll
49	1	AP Top 25

[100 rows x 8 columns]

## Rankings for Week 2:

	rank	school	conference	first_place_votes	points	season
\						
100	1	Alabama	SEC	64	1624	2021
150	1	West Florida	Gulf South	28	744	2021
175	1	Sam Houston State	AWC	23	681	2021
125	1	Alabama	SEC	59	1571	2021
176	2	James Madison	CAA	1	655	2021
..	...	...	...	...	...	...
123	24	Miami	ACC	0	186	2021
149	25	Auburn	SEC	0	83	2021
124	25	Arizona State	Pac-12	0	181	2021
174	25	Bowie State	CIAA	0	58	2021
199	25	Missouri State	MVFC	0	58	2021

	week	poll
100	2	Coaches Poll
150	2	AFCA Division II Coaches Poll
175	2	FCS Coaches Poll
125	2	AP Top 25
176	2	FCS Coaches Poll
..	...	...
123	2	Coaches Poll
149	2	AP Top 25
124	2	Coaches Poll
174	2	AFCA Division II Coaches Poll

## 199 2 FCS Coaches Poll

[100 rows x 8 columns]

Rankings for Week 3:

	rank	school	conference	first_place_votes	points	season
\						
200	1	Alabama	SEC	64	1624	2021
250	1	Sam Houston State	AWC	25	697	2021
225	1	Alabama	SEC	60	1572	2021
201	2	Georgia	SEC	1	1558	2021
251	2	James Madison	CAA	1	657	2021
..	...	...	...	...	...	...
223	24	Arkansas	SEC	0	196	2021
248	24	Miami	ACC	0	177	2021
249	25	Michigan	Big Ten	0	163	2021
224	25	Michigan	Big Ten	0	180	2021
274	25	Furman	Southern	0	58	2021

	week	poll
200	3	Coaches Poll
250	3	FCS Coaches Poll
225	3	AP Top 25
201	3	Coaches Poll
251	3	FCS Coaches Poll
..	...	...
223	3	Coaches Poll
248	3	AP Top 25
249	3	AP Top 25
224	3	Coaches Poll
274	3	FCS Coaches Poll

[75 rows x 8 columns]

Rankings for Week 4:

	rank	school	conference	first_place_votes	points	\
275	1	Alabama	SEC	64	1616	
325	1	Sam Houston State	AWC	24	696	
300	1	Alabama	SEC	59	1547	
276	2	Georgia	SEC	1	1558	
326	2	James Madison	CAA	3	667	
..	...	...	...	...	...	...
298	24	UCLA	Pac-12	0	170	
323	24	UCLA	Pac-12	0	142	
349	24	Central Arkansas	AWC	0	67	
324	25	Kansas State	Big 12	0	127	
299	25	Fresno State	Mountain West	0	85	

	season	week	poll
275	2021	4	Coaches Poll
325	2021	4	FCS Coaches Poll
300	2021	4	AP Top 25
276	2021	4	Coaches Poll
326	2021	4	FCS Coaches Poll
..	...	...	...
298	2021	4	Coaches Poll



323	2021	4	AP Top 25
349	2021	4	FCS Coaches Poll
324	2021	4	AP Top 25
299	2021	4	Coaches Poll

[75 rows x 8 columns]

Rankings for Week 5:

	rank	school	conference	first_place_votes	points	season
\						
350	1	Alabama	SEC	64	1624	2021
401	1	Sam Houston State	AWC	26	698	2021
376	1	Alabama	SEC	58	1546	2021
351	2	Georgia	SEC	1	1558	2021
402	2	James Madison	CAA	1	658	2021
..	...	...	...	...	...	...
374	24	Baylor	Big 12	0	134	2021
399	24	Wake Forest	ACC	0	142	2021
425	24	UT Martin	OVC	0	67	2021
400	25	Clemson	ACC	0	138	2021
375	25	Wake Forest	ACC	0	119	2021

	week	poll
350	5	Coaches Poll
401	5	FCS Coaches Poll
376	5	AP Top 25
351	5	Coaches Poll
402	5	FCS Coaches Poll
..	...	...
374	5	Coaches Poll
399	5	AP Top 25
425	5	FCS Coaches Poll
400	5	AP Top 25
375	5	Coaches Poll

[75 rows x 8 columns]

Rankings for Week 6:

	rank	school	conference	first_place_votes	points
\					
426	1	Sam Houston State	AWC	24	694
476	1	Alabama	SEC	63	1623
451	1	Alabama	SEC	53	1541
427	2	James Madison	CAA	1	653
477	2	Georgia	SEC	2	1562
..	...	...	...	...	...
449	24	Princeton	Ivy	0	41
474	24	SMU	American Athletic	0	136
475	25	San Diego State	Mountain West	0	111
450	25	Monmouth	Big South	0	39
500	25	Arizona State	Pac-12	0	141

	season	week	poll
426	2021	6	FCS Coaches Poll
476	2021	6	Coaches Poll
451	2021	6	AP Top 25

```

427    2021    6  FCS Coaches Poll
477    2021    6    Coaches Poll
..      ...    ...
449    2021    6  FCS Coaches Poll
474    2021    6    AP Top 25
475    2021    6    AP Top 25
450    2021    6  FCS Coaches Poll
500    2021    6    Coaches Poll

```

[75 rows x 8 columns]

Rankings for Week 7:

	rank	school	conference	first_place_votes	points	\
550	1	Sam Houston State	AWC	27	698	
501	1	Georgia	SEC	64	1624	
525	1	Georgia	SEC	62	1550	
502	2	Iowa	Big Ten	1	1537	
551	2	Eastern Washington	Big Sky	1	664	
..	...	...	...	...	...	
573	24	North Dakota	MVFC	0	94	
548	24	San Diego State	Mountain West	0	176	
524	25	Clemson	ACC	0	155	
549	25	Texas	Big 12	0	108	
574	25	Jackson State	SWAC	0	73	

	season	week	poll
550	2021	7	FCS Coaches Poll
501	2021	7	Coaches Poll
525	2021	7	AP Top 25
502	2021	7	Coaches Poll
551	2021	7	FCS Coaches Poll
..	...	...	...
573	2021	7	FCS Coaches Poll
548	2021	7	AP Top 25
524	2021	7	Coaches Poll
549	2021	7	AP Top 25
574	2021	7	FCS Coaches Poll

[75 rows x 8 columns]

Rankings for Week 8:

	rank	school	conference	first_place_votes	points	\
575	1	Georgia	SEC	65	1625	
625	1	Sam Houston State	AWC	26	674	
600	1	Georgia	SEC	63	1575	
576	2	Oklahoma	Big 12	0	1508	
626	2	Eastern Washington	Big Sky	2	670	
..	...	...	...	...	...	
598	24	Clemson	ACC	0	146	
623	24	UT San Antonio	Conference USA	0	104	
624	25	Purdue	Big Ten	0	68	
599	25	UT San Antonio	Conference USA	0	96	
649	25	Delaware	CAA	0	71	

	season	week	poll
575	2021	8	Coaches Poll

```

625    2021    8    FCS Coaches Poll
600    2021    8        AP Top 25
576    2021    8        Coaches Poll
626    2021    8    FCS Coaches Poll
..     ...     ...
598    2021    8        Coaches Poll
623    2021    8        AP Top 25
624    2021    8        AP Top 25
599    2021    8        Coaches Poll
649    2021    8    FCS Coaches Poll

```

[75 rows x 8 columns]

Rankings for Week 9:

	rank	school	conference	first_place_votes	points
\					
650	1	Georgia	SEC	64	1600
700	1	Sam Houston State	AWC	27	675
675	1	Georgia	SEC	63	1575
651	2	Cincinnati	American Athletic	0	1469
701	2	North Dakota State	MVFC	0	642
..	...	...	...	...	...
698	24	Coastal Carolina	Sun Belt	0	132
673	24	Coastal Carolina	Sun Belt	0	134
699	25	BYU	FBS Independents	0	44
674	25	NC State	ACC	0	73
724	25	Rhode Island	CAA	0	59

```

season week poll
650    2021    9    Coaches Poll
700    2021    9    FCS Coaches Poll
675    2021    9        AP Top 25
651    2021    9    Coaches Poll
701    2021    9    FCS Coaches Poll
..     ...     ...
698    2021    9        AP Top 25
673    2021    9    Coaches Poll
699    2021    9        AP Top 25
674    2021    9    Coaches Poll
724    2021    9    FCS Coaches Poll

```

[75 rows x 8 columns]

Rankings for Week 10:

	rank	school	conference	first_place_votes	points
\					
725	1	Georgia	SEC	64	1600
775	1	Sam Houston State	AWC	27	675
800	1	Georgia	SEC	0	0
750	1	Georgia	SEC	63	1575
801	2	Alabama	SEC	0	0
..	...	...	...	...	...
748	24	SMU	American Athletic	0	192
774	25	Fresno State	Mountain West	0	151
749	25	Pittsburgh	ACC	0	162
799	25	Chattanooga	Southern	0	44

825	25	Pittsburgh	ACC	0	0
	season	week		poll	
725	2021	10	Coaches Poll		
775	2021	10	FCS Coaches Poll		
800	2021	10	Playoff Committee Rankings		
750	2021	10	AP Top 25		
801	2021	10	Playoff Committee Rankings		
..	...	...	...	...	...
748	2021	10	Coaches Poll		
774	2021	10	AP Top 25		
749	2021	10	Coaches Poll		
799	2021	10	FCS Coaches Poll		
825	2021	10	Playoff Committee Rankings		

[100 rows x 8 columns]

Rankings for Week 11:

	rank	school	conference	first_place_votes	points	season
\						
826	1	Georgia	SEC	64	1600	2021
876	1	Sam Houston State	AWC	28	700	2021
901	1	Georgia	SEC	0	0	2021
851	1	Georgia	SEC	63	1575	2021
902	2	Alabama	SEC	0	0	2021
..	...	...	...	...	...	...
849	24	Wisconsin	Big Ten	0	177	2021
875	25	Pittsburgh	ACC	0	194	2021
850	25	Louisiana	Sun Belt	0	164	2021
900	25	Eastern Kentucky	AWC	0	51	2021
925	25	Arkansas	SEC	0	0	2021

	week		poll		
826	11	Coaches Poll			
876	11	FCS Coaches Poll			
901	11	Playoff Committee Rankings			
851	11	AP Top 25			
902	11	Playoff Committee Rankings			
..	...	...	...	...	...
849	11	Coaches Poll			
875	11	AP Top 25			
850	11	Coaches Poll			
900	11	FCS Coaches Poll			
925	11	Playoff Committee Rankings			

[100 rows x 8 columns]

Rankings for Week 12:

	rank	school	conference	first_place_votes	points	season
\						
926	1	Georgia	SEC	62	1550	2021
976	1	Sam Houston State	AWC	27	698	2021
1001	1	Georgia	SEC	0	0	2021
951	1	Georgia	SEC	62	1550	2021
1002	2	Alabama	SEC	0	0	2021
...	...	...	...	...	...	...

949	24	NC State	ACC	0	138	2021
975	25	NC State	ACC	0	95	2021
950	25	Utah	Pac-12	0	133	2021
1000	25	Florida A&M	SWAC	0	53	2021
1025	25	Mississippi State	SEC	0	0	2021

	week		poll
926	12		Coaches Poll
976	12		FCS Coaches Poll
1001	12		Playoff Committee Rankings
951	12		AP Top 25
1002	12		Playoff Committee Rankings
...	...		...
949	12		Coaches Poll
975	12		AP Top 25
950	12		Coaches Poll
1000	12		FCS Coaches Poll
1025	12		Playoff Committee Rankings

[100 rows x 8 columns]

Rankings for Week 13:

	rank	school	conference	first_place_votes	points	season
\						
1026	1	Georgia	SEC	62	1550	2021
1076	1	Sam Houston State	AWC	27	675	2021
1101	1	Georgia	SEC	0	0	2021
1051	1	Georgia	SEC	62	1550	2021
1102	2	Ohio State	Big Ten	0	0	2021
...	...	...	...	...	...	...
1049	24	NC State	ACC	0	196	2021
1075	25	Arkansas	SEC	0	105	2021
1050	25	Kentucky	SEC	0	91	2021
1100	25	Northern Iowa	MVFC	0	29	2021
1125	25	Arkansas	SEC	0	0	2021

	week		poll
1026	13		Coaches Poll
1076	13		FCS Coaches Poll
1101	13		Playoff Committee Rankings
1051	13		AP Top 25
1102	13		Playoff Committee Rankings
...	...		...
1049	13		Coaches Poll
1075	13		AP Top 25
1050	13		Coaches Poll
1100	13		FCS Coaches Poll
1125	13		Playoff Committee Rankings

[100 rows x 8 columns]

Rankings for Week 14:

	rank	school	conference	first_place_votes	points	season	week	\
1126	1	Georgia	SEC	62	1550	2021	14	
1176	1	Georgia	SEC	0	0	2021	14	
1151	1	Georgia	SEC	62	1550	2021	14	

1127	2	Alabama	SEC	0	1440	2021	14
1177	2	Michigan	Big Ten	0	0	2021	14
...	...	...	...	...	...	...	...
1149	24	Clemson	ACC	0	170	2021	14
1174	24	Texas A&M	SEC	0	117	2021	14
1175	25	Kentucky	SEC	0	82	2021	14
1150	25	Arkansas	SEC	0	128	2021	14
1200	25	Texas A&M	SEC	0	0	2021	14

			poll
1126		Coaches Poll	
1176	Playoff Committee Rankings		
1151		AP Top 25	
1127		Coaches Poll	
1177	Playoff Committee Rankings		
...			...
1149		Coaches Poll	
1174		AP Top 25	
1175		AP Top 25	
1150		Coaches Poll	
1200	Playoff Committee Rankings		

[75 rows x 8 columns]

Rankings for Week 15:

	rank	school	conference	first_place_votes	points	\
1201	1	Alabama	SEC	54	1540	
1250	1	Alabama	SEC	0	0	
1226	1	Alabama	SEC	50	1535	
1202	2	Michigan	Big Ten	5	1474	
1251	2	Michigan	Big Ten	0	0	
...	...	...	...	...	...	...
1273	24	San Diego State	Mountain West	0	0	
1224	24	Arkansas	SEC	0	185	
810	25	Kentucky	SEC	0	129	
1225	25	UT San Antonio	Conference USA	0	146	
1274	25	Texas A&M	SEC	0	0	

	season	week	poll
1201	2021	15	Coaches Poll
1250	2021	15	Playoff Committee Rankings
1226	2021	15	AP Top 25
1202	2021	15	Coaches Poll
1251	2021	15	Playoff Committee Rankings
...	...	...	...
1273	2021	15	Playoff Committee Rankings
1224	2021	15	Coaches Poll
810	2021	15	AP Top 25
1225	2021	15	Coaches Poll
1274	2021	15	Playoff Committee Rankings

[75 rows x 8 columns]

Unique weeks in the rankings data: [ 1 2 3 4 5 7 6 8 9 10 15 11 12 1 3 14]

```
In [197... # Load the cfb_rankings_2021 table from the database, filtering for "AP Top
query = """
SELECT * FROM cfb_rankings_2021
WHERE poll IN ('AP Top 25', 'Coaches Poll')
"""

rankings_df = pd.read_sql(query, db_engine)

# Group by week and poll, then display the rankings for each week and poll
rankings_by_week_and_poll = rankings_df.groupby(['week', 'poll'])

# Iterate over each week and poll and display the rankings
for (week, poll), group in rankings_by_week_and_poll:
    print(f"\nRankings for Week {week} - {poll}:")
    print(group.sort_values(by='rank'))

# Display the unique weeks and polls present in the data
print("\nUnique weeks in the rankings data:", rankings_df['week'].unique())
print("Unique polls in the rankings data:", rankings_df['poll'].unique())
```

## Rankings for Week 1 – AP Top 25:

	rank	school	conference	first_place_votes	points \
25	1	Alabama	SEC	47	1548
26	2	Oklahoma	Big 12	6	1462
27	3	Clemson	ACC	6	1447
28	4	Ohio State	Big Ten	1	1393
29	5	Georgia	SEC	3	1364
30	6	Texas A&M	SEC	0	1223
31	7	Iowa State	Big 12	0	1160
32	8	Cincinnati	American Athletic	0	1014
33	9	Notre Dame	FBS Independents	0	1009
34	10	North Carolina	ACC	0	999
35	11	Oregon	Pac-12	0	968
36	12	Wisconsin	Big Ten	0	743
37	13	Florida	SEC	0	728
38	14	Miami	ACC	0	663
39	15	USC	Pac-12	0	660
40	16	LSU	SEC	0	631
41	17	Indiana	Big Ten	0	549
42	18	Iowa	Big Ten	0	513
43	19	Penn State	Big Ten	0	456
44	20	Washington	Pac-12	0	449
45	21	Texas	Big 12	0	350
46	22	Coastal Carolina	Sun Belt	0	232
47	23	Louisiana	Sun Belt	0	208
48	24	Utah	Pac-12	0	176
49	25	Arizona State	Pac-12	0	125

	season	week	poll
25	2021	1	AP Top 25
26	2021	1	AP Top 25
27	2021	1	AP Top 25
28	2021	1	AP Top 25
29	2021	1	AP Top 25
30	2021	1	AP Top 25
31	2021	1	AP Top 25
32	2021	1	AP Top 25
33	2021	1	AP Top 25
34	2021	1	AP Top 25
35	2021	1	AP Top 25
36	2021	1	AP Top 25
37	2021	1	AP Top 25
38	2021	1	AP Top 25
39	2021	1	AP Top 25
40	2021	1	AP Top 25
41	2021	1	AP Top 25
42	2021	1	AP Top 25
43	2021	1	AP Top 25
44	2021	1	AP Top 25
45	2021	1	AP Top 25
46	2021	1	AP Top 25
47	2021	1	AP Top 25
48	2021	1	AP Top 25
49	2021	1	AP Top 25

## Rankings for Week 1 – Coaches Poll:



	rank	school	conference	first_place_votes	points	\
0	1	Alabama	SEC	63	1621	
1	2	Clemson	ACC	0	1508	
2	3	Oklahoma	Big 12	2	1481	
3	4	Ohio State	Big Ten	0	1435	
4	5	Georgia	SEC	0	1386	
5	6	Texas A&M	SEC	0	1286	
6	7	Notre Dame	FBS Independents	0	1139	
7	8	Iowa State	Big 12	0	1131	
8	9	North Carolina	ACC	0	999	
9	10	Cincinnati	American Athletic	0	979	
10	11	Florida	SEC	0	870	
11	12	Oregon	Pac-12	0	842	
12	13	LSU	SEC	0	664	
13	14	USC	Pac-12	0	655	
14	15	Wisconsin	Big Ten	0	654	
15	16	Miami	ACC	0	575	
16	17	Indiana	Big Ten	0	573	
17	18	Iowa	Big Ten	0	554	
18	19	Texas	Big 12	0	427	
19	20	Penn State	Big Ten	0	422	
20	21	Washington	Pac-12	0	404	
21	22	Oklahoma State	Big 12	0	216	
22	23	Louisiana	Sun Belt	0	153	
23	24	Coastal Carolina	Sun Belt	0	150	
24	25	Ole Miss	SEC	0	149	

	season	week	poll
0	2021	1	Coaches Poll
1	2021	1	Coaches Poll
2	2021	1	Coaches Poll
3	2021	1	Coaches Poll
4	2021	1	Coaches Poll
5	2021	1	Coaches Poll
6	2021	1	Coaches Poll
7	2021	1	Coaches Poll
8	2021	1	Coaches Poll
9	2021	1	Coaches Poll
10	2021	1	Coaches Poll
11	2021	1	Coaches Poll
12	2021	1	Coaches Poll
13	2021	1	Coaches Poll
14	2021	1	Coaches Poll
15	2021	1	Coaches Poll
16	2021	1	Coaches Poll
17	2021	1	Coaches Poll
18	2021	1	Coaches Poll
19	2021	1	Coaches Poll
20	2021	1	Coaches Poll
21	2021	1	Coaches Poll
22	2021	1	Coaches Poll
23	2021	1	Coaches Poll
24	2021	1	Coaches Poll

Rankings for Week 2 – AP Top 25:

rank	school	conference	first_place_votes	points	\
------	--------	------------	-------------------	--------	---

75	1	Alabama	SEC	59	1571
76	2	Georgia	SEC	4	1507
77	3	Ohio State	Big Ten	0	1437
78	4	Oklahoma	Big 12	0	1374
79	5	Texas A&M	SEC	0	1288
80	6	Clemson	ACC	0	1231
81	7	Cincinnati	American Athletic	0	1136
82	8	Notre Dame	FBS Independents	0	1070
83	9	Iowa State	Big 12	0	1045
84	10	Iowa	Big Ten	0	942
85	11	Penn State	Big Ten	0	908
86	12	Oregon	Pac-12	0	883
87	13	Florida	SEC	0	842
88	14	USC	Pac-12	0	789
89	15	Texas	Big 12	0	683
90	16	UCLA	Pac-12	0	668
91	17	Coastal Carolina	Sun Belt	0	384
92	18	Wisconsin	Big Ten	0	376
93	19	Virginia Tech	ACC	0	359
94	20	Ole Miss	SEC	0	335
95	21	Utah	Pac-12	0	334
96	22	Miami	ACC	0	229
97	23	Arizona State	Pac-12	0	222
98	24	North Carolina	ACC	0	198
99	25	Auburn	SEC	0	83

	season	week	poll
75	2021	2	AP Top 25
76	2021	2	AP Top 25
77	2021	2	AP Top 25
78	2021	2	AP Top 25
79	2021	2	AP Top 25
80	2021	2	AP Top 25
81	2021	2	AP Top 25
82	2021	2	AP Top 25
83	2021	2	AP Top 25
84	2021	2	AP Top 25
85	2021	2	AP Top 25
86	2021	2	AP Top 25
87	2021	2	AP Top 25
88	2021	2	AP Top 25
89	2021	2	AP Top 25
90	2021	2	AP Top 25
91	2021	2	AP Top 25
92	2021	2	AP Top 25
93	2021	2	AP Top 25
94	2021	2	AP Top 25
95	2021	2	AP Top 25
96	2021	2	AP Top 25
97	2021	2	AP Top 25
98	2021	2	AP Top 25
99	2021	2	AP Top 25

## Rankings for Week 2 – Coaches Poll:

rank	school	conference	first_place_votes	points	\
50	1	Alabama	SEC	64	1624

51	2	Georgia	SEC	1	1537
52	3	Ohio State	Big Ten	0	1491
53	4	Oklahoma	Big 12	0	1397
54	5	Texas A&M	SEC	0	1334
55	6	Clemson	ACC	0	1239
56	7	Notre Dame	FBS Independents	0	1197
57	8	Cincinnati	American Athletic	0	1113
58	9	Florida	SEC	0	1058
59	10	Iowa State	Big 12	0	1057
60	11	Oregon	Pac-12	0	920
61	12	Iowa	Big Ten	0	914
62	13	Penn State	Big Ten	0	872
63	14	USC	Pac-12	0	828
64	15	Texas	Big 12	0	653
65	16	UCLA	Pac-12	0	538
66	17	Wisconsin	Big Ten	0	359
67	18	Utah	Pac-12	0	294
68	19	Coastal Carolina	Sun Belt	0	289
69	20	Ole Miss	SEC	0	285
70	21	Virginia Tech	ACC	0	274
71	22	North Carolina	ACC	0	252
72	23	Oklahoma State	Big 12	0	243
73	24	Miami	ACC	0	186
74	25	Arizona State	Pac-12	0	181

	season	week		poll
50	2021	2	Coaches	Poll
51	2021	2	Coaches	Poll
52	2021	2	Coaches	Poll
53	2021	2	Coaches	Poll
54	2021	2	Coaches	Poll
55	2021	2	Coaches	Poll
56	2021	2	Coaches	Poll
57	2021	2	Coaches	Poll
58	2021	2	Coaches	Poll
59	2021	2	Coaches	Poll
60	2021	2	Coaches	Poll
61	2021	2	Coaches	Poll
62	2021	2	Coaches	Poll
63	2021	2	Coaches	Poll
64	2021	2	Coaches	Poll
65	2021	2	Coaches	Poll
66	2021	2	Coaches	Poll
67	2021	2	Coaches	Poll
68	2021	2	Coaches	Poll
69	2021	2	Coaches	Poll
70	2021	2	Coaches	Poll
71	2021	2	Coaches	Poll
72	2021	2	Coaches	Poll
73	2021	2	Coaches	Poll
74	2021	2	Coaches	Poll

## Rankings for Week 3 – AP Top 25:

	rank	school	conference	first_place_votes	points	\
125	1	Alabama	SEC	60	1572	
126	2	Georgia	SEC	3	1514	

127	3	Oklahoma	Big 12	0	1402
128	4	Oregon	Pac-12	0	1355
129	5	Iowa	Big Ten	0	1263
130	6	Clemson	ACC	0	1246
131	7	Texas A&M	SEC	0	1206
132	8	Cincinnati	American Athletic	0	1149
133	9	Ohio State	Big Ten	0	1029
134	10	Penn State	Big Ten	0	1005
135	11	Florida	SEC	0	935
136	12	Notre Dame	FBS Independents	0	926
137	13	UCLA	Pac-12	0	804
138	14	Iowa State	Big 12	0	593
139	15	Virginia Tech	ACC	0	591
140	16	Coastal Carolina	Sun Belt	0	562
141	17	Ole Miss	SEC	0	550
142	18	Wisconsin	Big Ten	0	499
143	19	Arizona State	Pac-12	0	341
144	20	Arkansas	SEC	0	277
145	21	North Carolina	ACC	0	268
146	22	Auburn	SEC	0	233
147	23	BYU	FBS Independents	0	213
148	24	Miami	ACC	0	177
149	25	Michigan	Big Ten	0	163

	season	week	poll
125	2021	3	AP Top 25
126	2021	3	AP Top 25
127	2021	3	AP Top 25
128	2021	3	AP Top 25
129	2021	3	AP Top 25
130	2021	3	AP Top 25
131	2021	3	AP Top 25
132	2021	3	AP Top 25
133	2021	3	AP Top 25
134	2021	3	AP Top 25
135	2021	3	AP Top 25
136	2021	3	AP Top 25
137	2021	3	AP Top 25
138	2021	3	AP Top 25
139	2021	3	AP Top 25
140	2021	3	AP Top 25
141	2021	3	AP Top 25
142	2021	3	AP Top 25
143	2021	3	AP Top 25
144	2021	3	AP Top 25
145	2021	3	AP Top 25
146	2021	3	AP Top 25
147	2021	3	AP Top 25
148	2021	3	AP Top 25
149	2021	3	AP Top 25

## Rankings for Week 3 - Coaches Poll:

	rank	school	conference	first_place_votes	points	\
100	1	Alabama	SEC	64	1624	
101	2	Georgia	SEC	1	1558	
102	3	Oklahoma	Big 12	0	1454	

103	4	Oregon	Pac-12	0	1356
104	5	Texas A&M	SEC	0	1307
105	6	Clemson	ACC	0	1279
106	7	Iowa	Big Ten	0	1165
107	8	Cincinnati	American Athletic	0	1114
108	9	Florida	SEC	0	1095
109	10	Notre Dame	FBS Independents	0	1059
110	11	Ohio State	Big Ten	0	1041
111	12	Penn State	Big Ten	0	995
112	13	UCLA	Pac-12	0	787
113	14	Iowa State	Big 12	0	611
114	15	Virginia Tech	ACC	0	591
115	16	Ole Miss	SEC	0	546
116	17	Wisconsin	Big Ten	0	537
117	18	Coastal Carolina	Sun Belt	0	492
118	19	North Carolina	ACC	0	300
119	20	Auburn	SEC	0	264
120	21	Arizona State	Pac-12	0	246
121	22	Oklahoma State	Big 12	0	222
122	23	BYU	FBS Independents	0	213
123	24	Arkansas	SEC	0	196
124	25	Michigan	Big Ten	0	180

	season	week	poll
100	2021	3	Coaches Poll
101	2021	3	Coaches Poll
102	2021	3	Coaches Poll
103	2021	3	Coaches Poll
104	2021	3	Coaches Poll
105	2021	3	Coaches Poll
106	2021	3	Coaches Poll
107	2021	3	Coaches Poll
108	2021	3	Coaches Poll
109	2021	3	Coaches Poll
110	2021	3	Coaches Poll
111	2021	3	Coaches Poll
112	2021	3	Coaches Poll
113	2021	3	Coaches Poll
114	2021	3	Coaches Poll
115	2021	3	Coaches Poll
116	2021	3	Coaches Poll
117	2021	3	Coaches Poll
118	2021	3	Coaches Poll
119	2021	3	Coaches Poll
120	2021	3	Coaches Poll
121	2021	3	Coaches Poll
122	2021	3	Coaches Poll
123	2021	3	Coaches Poll
124	2021	3	Coaches Poll

## Rankings for Week 4 - AP Top 25:

	rank	school	conference	first_place_votes	points	\
175	1	Alabama	SEC	59	1547	
176	2	Georgia	SEC	3	1491	
177	3	Oregon	Pac-12	0	1385	
178	4	Oklahoma	Big 12	0	1302	

179	5	Iowa	Big Ten	0	1298
180	6	Penn State	Big Ten	0	1197
181	7	Texas A&M	SEC	0	1158
182	8	Cincinnati	American Athletic	0	1145
183	9	Clemson	ACC	0	1074
184	10	Ohio State	Big Ten	0	976
185	11	Florida	SEC	0	930
186	12	Notre Dame	FBS Independents	0	874
187	13	Ole Miss	SEC	0	717
188	14	Iowa State	Big 12	0	664
189	15	BYU	FBS Independents	0	603
190	16	Arkansas	SEC	0	537
191	17	Coastal Carolina	Sun Belt	0	526
192	18	Wisconsin	Big Ten	0	513
193	19	Michigan	Big Ten	0	456
194	20	Michigan State	Big Ten	0	389
195	21	North Carolina	ACC	0	306
196	22	Fresno State	Mountain West	0	201
197	23	Auburn	SEC	0	166
198	24	UCLA	Pac-12	0	142
199	25	Kansas State	Big 12	0	127

	season	week	poll
175	2021	4	AP Top 25
176	2021	4	AP Top 25
177	2021	4	AP Top 25
178	2021	4	AP Top 25
179	2021	4	AP Top 25
180	2021	4	AP Top 25
181	2021	4	AP Top 25
182	2021	4	AP Top 25
183	2021	4	AP Top 25
184	2021	4	AP Top 25
185	2021	4	AP Top 25
186	2021	4	AP Top 25
187	2021	4	AP Top 25
188	2021	4	AP Top 25
189	2021	4	AP Top 25
190	2021	4	AP Top 25
191	2021	4	AP Top 25
192	2021	4	AP Top 25
193	2021	4	AP Top 25
194	2021	4	AP Top 25
195	2021	4	AP Top 25
196	2021	4	AP Top 25
197	2021	4	AP Top 25
198	2021	4	AP Top 25
199	2021	4	AP Top 25

## Rankings for Week 4 - Coaches Poll:

	rank	school	conference	first_place_votes	points	\
150	1	Alabama	SEC	64	1616	
151	2	Georgia	SEC	1	1558	
152	3	Oklahoma	Big 12	0	1429	
153	4	Oregon	Pac-12	0	1427	
154	5	Texas A&M	SEC	0	1283	

155	6	Iowa	Big Ten	0	1263
156	7	Clemson	ACC	0	1166
157	8	Penn State	Big Ten	0	1130
158	9	Cincinnati	American Athletic	0	1125
159	10	Notre Dame	FBS Independents	0	1048
160	11	Florida	SEC	0	1000
161	12	Ohio State	Big Ten	0	989
162	13	Ole Miss	SEC	0	759
163	14	Iowa State	Big 12	0	700
164	15	Wisconsin	Big Ten	0	589
165	16	BYU	FBS Independents	0	504
166	17	Coastal Carolina	Sun Belt	0	500
167	18	Arkansas	SEC	0	474
168	19	Michigan	Big Ten	0	423
169	20	North Carolina	ACC	0	411
170	21	Michigan State	Big Ten	0	344
171	22	Oklahoma State	Big 12	0	300
172	23	Auburn	SEC	0	171
173	24	UCLA	Pac-12	0	170
174	25	Fresno State	Mountain West	0	85

	season	week	poll
150	2021	4	Coaches Poll
151	2021	4	Coaches Poll
152	2021	4	Coaches Poll
153	2021	4	Coaches Poll
154	2021	4	Coaches Poll
155	2021	4	Coaches Poll
156	2021	4	Coaches Poll
157	2021	4	Coaches Poll
158	2021	4	Coaches Poll
159	2021	4	Coaches Poll
160	2021	4	Coaches Poll
161	2021	4	Coaches Poll
162	2021	4	Coaches Poll
163	2021	4	Coaches Poll
164	2021	4	Coaches Poll
165	2021	4	Coaches Poll
166	2021	4	Coaches Poll
167	2021	4	Coaches Poll
168	2021	4	Coaches Poll
169	2021	4	Coaches Poll
170	2021	4	Coaches Poll
171	2021	4	Coaches Poll
172	2021	4	Coaches Poll
173	2021	4	Coaches Poll
174	2021	4	Coaches Poll

## Rankings for Week 5 – AP Top 25:

	rank	school	conference	first_place_votes	points \
226	1	Alabama	SEC	58	1546
227	2	Georgia	SEC	4	1492
228	3	Oregon	Pac-12	0	1411
229	4	Penn State	Big Ten	0	1283
230	5	Iowa	Big Ten	0	1277
231	6	Oklahoma	Big 12	0	1212

232	7	Cincinnati	American Athletic	0	1154
233	8	Arkansas	SEC	0	1094
234	9	Notre Dame	FBS Independents	0	1076
235	10	Florida	SEC	0	1019
236	11	Ohio State	Big Ten	0	1005
237	12	Ole Miss	SEC	0	852
238	13	BYU	FBS Independents	0	748
239	14	Michigan	Big Ten	0	677
240	15	Texas A&M	SEC	0	651
241	16	Coastal Carolina	Sun Belt	0	613
242	17	Michigan State	Big Ten	0	581
243	18	Fresno State	Mountain West	0	415
244	19	Oklahoma State	Big 12	0	341
245	20	UCLA	Pac-12	0	316
246	21	Baylor	Big 12	0	233
247	22	Auburn	SEC	0	197
248	23	NC State	ACC	0	145
249	24	Wake Forest	ACC	0	142
250	25	Clemson	ACC	0	138

	season	week	poll
226	2021	5	AP Top 25
227	2021	5	AP Top 25
228	2021	5	AP Top 25
229	2021	5	AP Top 25
230	2021	5	AP Top 25
231	2021	5	AP Top 25
232	2021	5	AP Top 25
233	2021	5	AP Top 25
234	2021	5	AP Top 25
235	2021	5	AP Top 25
236	2021	5	AP Top 25
237	2021	5	AP Top 25
238	2021	5	AP Top 25
239	2021	5	AP Top 25
240	2021	5	AP Top 25
241	2021	5	AP Top 25
242	2021	5	AP Top 25
243	2021	5	AP Top 25
244	2021	5	AP Top 25
245	2021	5	AP Top 25
246	2021	5	AP Top 25
247	2021	5	AP Top 25
248	2021	5	AP Top 25
249	2021	5	AP Top 25
250	2021	5	AP Top 25

## Rankings for Week 5 – Coaches Poll:

	rank	school	conference	first_place_votes	points	\
200	1	Alabama	SEC	64	1624	
201	2	Georgia	SEC	1	1558	
202	3	Oregon	Pac-12	0	1467	
203	4	Oklahoma	Big 12	0	1395	
204	5	Iowa	Big Ten	0	1319	
205	6	Penn State	Big Ten	0	1286	
206	7	Notre Dame	FBS Independents	0	1187	



207	8	Cincinnati	American Athletic	0	1185
208	9	Florida	SEC	0	1101
209	10	Ohio State	Big Ten	0	1030
210	11	Arkansas	SEC	0	1016
211	12	Ole Miss	SEC	0	916
212	13	Texas A&M	SEC	0	744
214	14	Michigan	Big Ten	0	674
215	15	BYU	FBS Independents	0	670
216	16	Michigan State	Big Ten	0	583
217	16	Coastal Carolina	Sun Belt	0	583
218	18	Oklahoma State	Big 12	0	459
219	19	Clemson	ACC	0	389
220	20	UCLA	Pac-12	0	312
221	21	Fresno State	Mountain West	0	251
222	22	Auburn	SEC	0	244
223	23	Kentucky	SEC	0	179
224	24	Baylor	Big 12	0	134
225	25	Wake Forest	ACC	0	119

	season	week	poll
200	2021	5	Coaches Poll
201	2021	5	Coaches Poll
202	2021	5	Coaches Poll
203	2021	5	Coaches Poll
204	2021	5	Coaches Poll
205	2021	5	Coaches Poll
206	2021	5	Coaches Poll
207	2021	5	Coaches Poll
208	2021	5	Coaches Poll
209	2021	5	Coaches Poll
210	2021	5	Coaches Poll
211	2021	5	Coaches Poll
212	2021	5	Coaches Poll
214	2021	5	Coaches Poll
215	2021	5	Coaches Poll
216	2021	5	Coaches Poll
217	2021	5	Coaches Poll
218	2021	5	Coaches Poll
219	2021	5	Coaches Poll
220	2021	5	Coaches Poll
221	2021	5	Coaches Poll
222	2021	5	Coaches Poll
223	2021	5	Coaches Poll
224	2021	5	Coaches Poll
225	2021	5	Coaches Poll

## Rankings for Week 6 – AP Top 25:

	rank	school	conference	first_place_votes	points	\
251	1	Alabama	SEC	53	1541	
252	2	Georgia	SEC	9	1497	
253	3	Iowa	Big Ten	0	1381	
254	4	Penn State	Big Ten	0	1360	
255	5	Cincinnati	American Athletic	0	1320	
256	6	Oklahoma	Big 12	0	1248	
257	7	Ohio State	Big Ten	0	1094	
258	8	Oregon	Pac-12	0	1069	

259	9	Michigan	Big Ten	0	1053
260	10	BYU	FBS Independents	0	990
261	11	Michigan State	Big Ten	0	852
262	12	Oklahoma State	Big 12	0	749
263	13	Arkansas	SEC	0	745
264	14	Notre Dame	FBS Independents	0	701
265	15	Coastal Carolina	Sun Belt	0	694
266	16	Kentucky	SEC	0	662
267	17	Ole Miss	SEC	0	601
268	18	Auburn	SEC	0	448
269	19	Wake Forest	ACC	0	412
270	20	Florida	SEC	0	343
271	21	Texas	Big 12	0	303
272	22	Arizona State	Pac-12	0	297
273	23	NC State	ACC	0	279
274	24	SMU	American Athletic	0	136
275	25	San Diego State	Mountain West	0	111

	season	week	poll
251	2021	6	AP Top 25
252	2021	6	AP Top 25
253	2021	6	AP Top 25
254	2021	6	AP Top 25
255	2021	6	AP Top 25
256	2021	6	AP Top 25
257	2021	6	AP Top 25
258	2021	6	AP Top 25
259	2021	6	AP Top 25
260	2021	6	AP Top 25
261	2021	6	AP Top 25
262	2021	6	AP Top 25
263	2021	6	AP Top 25
264	2021	6	AP Top 25
265	2021	6	AP Top 25
266	2021	6	AP Top 25
267	2021	6	AP Top 25
268	2021	6	AP Top 25
269	2021	6	AP Top 25
270	2021	6	AP Top 25
271	2021	6	AP Top 25
272	2021	6	AP Top 25
273	2021	6	AP Top 25
274	2021	6	AP Top 25
275	2021	6	AP Top 25

## Rankings for Week 6 – Coaches Poll:

	rank	school	conference	first_place_votes	points \
276	1	Alabama	SEC	63	1623
277	2	Georgia	SEC	2	1562
278	3	Iowa	Big Ten	0	1429
279	4	Penn State	Big Ten	0	1397
280	5	Oklahoma	Big 12	0	1380
281	6	Cincinnati	American Athletic	0	1358
282	7	Ohio State	Big Ten	0	1172
283	8	Michigan	Big Ten	0	1125
284	9	Oregon	Pac-12	0	1000

285	10	BYU	FBS Independents	0	968
286	11	Michigan State	Big Ten	0	911
287	12	Oklahoma State	Big 12	0	798
288	13	Notre Dame	FBS Independents	0	777
289	14	Kentucky	SEC	0	758
290	15	Coastal Carolina	Sun Belt	0	699
291	16	Arkansas	SEC	0	652
292	17	Ole Miss	SEC	0	629
293	18	Florida	SEC	0	464
294	19	Auburn	SEC	0	463
295	20	Wake Forest	ACC	0	441
296	21	Clemson	ACC	0	288
297	22	NC State	ACC	0	257
298	23	Texas	Big 12	0	256
299	24	SMU	American Athletic	0	142
300	25	Arizona State	Pac-12	0	141

	season	week	poll
276	2021	6	Coaches Poll
277	2021	6	Coaches Poll
278	2021	6	Coaches Poll
279	2021	6	Coaches Poll
280	2021	6	Coaches Poll
281	2021	6	Coaches Poll
282	2021	6	Coaches Poll
283	2021	6	Coaches Poll
284	2021	6	Coaches Poll
285	2021	6	Coaches Poll
286	2021	6	Coaches Poll
287	2021	6	Coaches Poll
288	2021	6	Coaches Poll
289	2021	6	Coaches Poll
290	2021	6	Coaches Poll
291	2021	6	Coaches Poll
292	2021	6	Coaches Poll
293	2021	6	Coaches Poll
294	2021	6	Coaches Poll
295	2021	6	Coaches Poll
296	2021	6	Coaches Poll
297	2021	6	Coaches Poll
298	2021	6	Coaches Poll
299	2021	6	Coaches Poll
300	2021	6	Coaches Poll

## Rankings for Week 7 – AP Top 25:

	rank	school	conference	first_place_votes	points \
325	1	Georgia	SEC	62	1550
326	2	Iowa	Big Ten	0	1476
327	3	Cincinnati	American Athletic	0	1407
328	4	Oklahoma	Big 12	0	1336
329	5	Alabama	SEC	0	1286
330	6	Ohio State	Big Ten	0	1157
331	7	Penn State	Big Ten	0	1147
332	8	Michigan	Big Ten	0	1139
333	9	Oregon	Pac-12	0	1057
334	10	Michigan State	Big Ten	0	992

335	11	Kentucky	SEC	0	918
336	12	Oklahoma State	Big 12	0	830
337	13	Ole Miss	SEC	0	779
338	14	Notre Dame	FBS Independents	0	732
339	15	Coastal Carolina	Sun Belt	0	712
340	16	Wake Forest	ACC	0	526
341	17	Arkansas	SEC	0	470
342	18	Arizona State	Pac-12	0	428
343	19	BYU	FBS Independents	0	421
344	20	Florida	SEC	0	397
345	21	Texas A&M	SEC	0	348
346	22	NC State	ACC	0	265
347	23	SMU	American Athletic	0	225
348	24	San Diego State	Mountain West	0	176
349	25	Texas	Big 12	0	108

	season	week	poll
325	2021	7	AP Top 25
326	2021	7	AP Top 25
327	2021	7	AP Top 25
328	2021	7	AP Top 25
329	2021	7	AP Top 25
330	2021	7	AP Top 25
331	2021	7	AP Top 25
332	2021	7	AP Top 25
333	2021	7	AP Top 25
334	2021	7	AP Top 25
335	2021	7	AP Top 25
336	2021	7	AP Top 25
337	2021	7	AP Top 25
338	2021	7	AP Top 25
339	2021	7	AP Top 25
340	2021	7	AP Top 25
341	2021	7	AP Top 25
342	2021	7	AP Top 25
343	2021	7	AP Top 25
344	2021	7	AP Top 25
345	2021	7	AP Top 25
346	2021	7	AP Top 25
347	2021	7	AP Top 25
348	2021	7	AP Top 25
349	2021	7	AP Top 25

## Rankings for Week 7 – Coaches Poll:

	rank	school	conference	first_place_votes	points \
301	1	Georgia	SEC	64	1624
302	2	Iowa	Big Ten	1	1537
303	3	Oklahoma	Big 12	0	1452
304	4	Cincinnati	American Athletic	0	1418
305	5	Alabama	SEC	0	1363
306	6	Ohio State	Big Ten	0	1254
307	7	Michigan	Big Ten	0	1237
308	8	Penn State	Big Ten	0	1124
309	9	Michigan State	Big Ten	0	1064
310	10	Oregon	Pac-12	0	1004
311	11	Kentucky	SEC	0	994

312	12	Oklahoma State	Big 12	0	910
313	13	Notre Dame	FBS Independents	0	817
213	14	Ole Miss	SEC	0	741
314	15	Coastal Carolina	Sun Belt	0	708
315	16	Wake Forest	ACC	0	580
316	17	Florida	SEC	0	543
317	18	Texas A&M	SEC	0	396
318	19	Arkansas	SEC	0	386
319	20	BYU	FBS Independents	0	342
320	21	NC State	ACC	0	321
321	22	Arizona State	Pac-12	0	294
322	23	SMU	American Athletic	0	269
323	24	San Diego State	Mountain West	0	156
324	25	Clemson	ACC	0	155

	season	week	poll
301	2021	7	Coaches Poll
302	2021	7	Coaches Poll
303	2021	7	Coaches Poll
304	2021	7	Coaches Poll
305	2021	7	Coaches Poll
306	2021	7	Coaches Poll
307	2021	7	Coaches Poll
308	2021	7	Coaches Poll
309	2021	7	Coaches Poll
310	2021	7	Coaches Poll
311	2021	7	Coaches Poll
312	2021	7	Coaches Poll
313	2021	7	Coaches Poll
213	2021	7	Coaches Poll
314	2021	7	Coaches Poll
315	2021	7	Coaches Poll
316	2021	7	Coaches Poll
317	2021	7	Coaches Poll
318	2021	7	Coaches Poll
319	2021	7	Coaches Poll
320	2021	7	Coaches Poll
321	2021	7	Coaches Poll
322	2021	7	Coaches Poll
323	2021	7	Coaches Poll
324	2021	7	Coaches Poll

## Rankings for Week 8 – AP Top 25:

	rank	school	conference	first_place_votes	points \
375	1	Georgia	SEC	63	1575
376	2	Cincinnati	American Athletic	0	1483
377	3	Oklahoma	Big 12	0	1434
378	4	Alabama	SEC	0	1393
379	5	Ohio State	Big Ten	0	1252
380	6	Michigan	Big Ten	0	1214
381	7	Penn State	Big Ten	0	1116
382	8	Oklahoma State	Big 12	0	1082
383	9	Michigan State	Big Ten	0	1076
384	10	Oregon	Pac-12	0	1054
385	11	Iowa	Big Ten	0	1048
386	12	Ole Miss	SEC	0	879

387	13	Notre Dame	FBS Independents	0	763
388	14	Coastal Carolina	Sun Belt	0	736
389	15	Kentucky	SEC	0	723
390	16	Wake Forest	ACC	0	629
391	17	Texas A&M	SEC	0	536
392	18	NC State	ACC	0	485
393	19	Auburn	SEC	0	397
394	20	Baylor	Big 12	0	378
395	21	SMU	American Athletic	0	358
396	22	San Diego State	Mountain West	0	284
397	23	Pittsburgh	ACC	0	177
398	24	UT San Antonio	Conference USA	0	104
399	25	Purdue	Big Ten	0	68

	season	week	poll
375	2021	8	AP Top 25
376	2021	8	AP Top 25
377	2021	8	AP Top 25
378	2021	8	AP Top 25
379	2021	8	AP Top 25
380	2021	8	AP Top 25
381	2021	8	AP Top 25
382	2021	8	AP Top 25
383	2021	8	AP Top 25
384	2021	8	AP Top 25
385	2021	8	AP Top 25
386	2021	8	AP Top 25
387	2021	8	AP Top 25
388	2021	8	AP Top 25
389	2021	8	AP Top 25
390	2021	8	AP Top 25
391	2021	8	AP Top 25
392	2021	8	AP Top 25
393	2021	8	AP Top 25
394	2021	8	AP Top 25
395	2021	8	AP Top 25
396	2021	8	AP Top 25
397	2021	8	AP Top 25
398	2021	8	AP Top 25
399	2021	8	AP Top 25

## Rankings for Week 8 – Coaches Poll:

	rank	school	conference	first_place_votes	points \
350	1	Georgia	SEC	65	1625
351	2	Oklahoma	Big 12	0	1508
352	3	Cincinnati	American Athletic	0	1467
353	4	Alabama	SEC	0	1446
354	5	Ohio State	Big Ten	0	1305
355	6	Michigan	Big Ten	0	1299
356	7	Michigan State	Big Ten	0	1158
357	8	Penn State	Big Ten	0	1134
358	9	Oklahoma State	Big 12	0	1093
359	10	Oregon	Pac-12	0	1048
360	11	Iowa	Big Ten	0	1031
361	12	Ole Miss	SEC	0	826
362	13	Notre Dame	FBS Independents	0	816

363	14	Kentucky	SEC	0	763
364	15	Wake Forest	ACC	0	696
365	16	Coastal Carolina	Sun Belt	0	675
366	17	Texas A&M	SEC	0	580
367	18	NC State	ACC	0	528
368	19	SMU	American Athletic	0	399
369	20	Baylor	Big 12	0	369
370	21	San Diego State	Mountain West	0	334
371	22	Auburn	SEC	0	315
372	23	Pittsburgh	ACC	0	192
373	24	Clemson	ACC	0	146
374	25	UT San Antonio	Conference USA	0	96

	season	week	poll
350	2021	8	Coaches Poll
351	2021	8	Coaches Poll
352	2021	8	Coaches Poll
353	2021	8	Coaches Poll
354	2021	8	Coaches Poll
355	2021	8	Coaches Poll
356	2021	8	Coaches Poll
357	2021	8	Coaches Poll
358	2021	8	Coaches Poll
359	2021	8	Coaches Poll
360	2021	8	Coaches Poll
361	2021	8	Coaches Poll
362	2021	8	Coaches Poll
363	2021	8	Coaches Poll
364	2021	8	Coaches Poll
365	2021	8	Coaches Poll
366	2021	8	Coaches Poll
367	2021	8	Coaches Poll
368	2021	8	Coaches Poll
369	2021	8	Coaches Poll
370	2021	8	Coaches Poll
371	2021	8	Coaches Poll
372	2021	8	Coaches Poll
373	2021	8	Coaches Poll
374	2021	8	Coaches Poll

## Rankings for Week 9 – AP Top 25:

	rank	school	conference	first_place_votes	points \
425	1	Georgia	SEC	63	1575
426	2	Cincinnati	American Athletic	0	1477
427	3	Alabama	SEC	0	1417
428	4	Oklahoma	Big 12	0	1383
429	5	Ohio State	Big Ten	0	1311
430	6	Michigan	Big Ten	0	1270
431	7	Oregon	Pac-12	0	1165
432	8	Michigan State	Big Ten	0	1160
433	9	Iowa	Big Ten	0	1035
434	10	Ole Miss	SEC	0	1034
435	11	Notre Dame	FBS Independents	0	922
436	12	Kentucky	SEC	0	849
437	13	Wake Forest	ACC	0	801
438	14	Texas A&M	SEC	0	700

439	15	Oklahoma State	Big 12	0	682
440	16	Baylor	Big 12	0	513
441	17	Pittsburgh	ACC	0	510
442	18	Auburn	SEC	0	481
443	19	SMU	American Athletic	0	473
444	20	Penn State	Big Ten	0	471
445	21	San Diego State	Mountain West	0	390
446	22	Iowa State	Big 12	0	298
447	23	UT San Antonio	Conference USA	0	235
448	24	Coastal Carolina	Sun Belt	0	132
449	25	BYU	FBS Independents	0	44

	season	week	poll
425	2021	9	AP Top 25
426	2021	9	AP Top 25
427	2021	9	AP Top 25
428	2021	9	AP Top 25
429	2021	9	AP Top 25
430	2021	9	AP Top 25
431	2021	9	AP Top 25
432	2021	9	AP Top 25
433	2021	9	AP Top 25
434	2021	9	AP Top 25
435	2021	9	AP Top 25
436	2021	9	AP Top 25
437	2021	9	AP Top 25
438	2021	9	AP Top 25
439	2021	9	AP Top 25
440	2021	9	AP Top 25
441	2021	9	AP Top 25
442	2021	9	AP Top 25
443	2021	9	AP Top 25
444	2021	9	AP Top 25
445	2021	9	AP Top 25
446	2021	9	AP Top 25
447	2021	9	AP Top 25
448	2021	9	AP Top 25
449	2021	9	AP Top 25

## Rankings for Week 9 – Coaches Poll:

	rank	school	conference	first_place_votes	points \
400	1	Georgia	SEC	64	1600
401	2	Cincinnati	American Athletic	0	1469
402	3	Alabama	SEC	0	1439
403	4	Oklahoma	Big 12	0	1430
404	5	Ohio State	Big Ten	0	1338
405	6	Michigan	Big Ten	0	1313
406	7	Michigan State	Big Ten	0	1208
407	8	Oregon	Pac-12	0	1139
408	9	Ole Miss	SEC	0	1019
409	10	Iowa	Big Ten	0	1008
410	11	Notre Dame	FBS Independents	0	950
411	12	Kentucky	SEC	0	857
412	13	Wake Forest	ACC	0	838
413	14	Texas A&M	SEC	0	736
414	15	Oklahoma State	Big 12	0	684



415	16	SMU	American Athletic	0	535
416	17	Penn State	Big Ten	0	517
417	18	Baylor	Big 12	0	509
418	19	Pittsburgh	ACC	0	487
419	20	San Diego State	Mountain West	0	431
420	21	Auburn	SEC	0	418
421	22	UT San Antonio	Conference USA	0	219
422	23	Iowa State	Big 12	0	190
423	24	Coastal Carolina	Sun Belt	0	134
424	25	NC State	ACC	0	73

	season	week	poll
400	2021	9	Coaches Poll
401	2021	9	Coaches Poll
402	2021	9	Coaches Poll
403	2021	9	Coaches Poll
404	2021	9	Coaches Poll
405	2021	9	Coaches Poll
406	2021	9	Coaches Poll
407	2021	9	Coaches Poll
408	2021	9	Coaches Poll
409	2021	9	Coaches Poll
410	2021	9	Coaches Poll
411	2021	9	Coaches Poll
412	2021	9	Coaches Poll
413	2021	9	Coaches Poll
414	2021	9	Coaches Poll
415	2021	9	Coaches Poll
416	2021	9	Coaches Poll
417	2021	9	Coaches Poll
418	2021	9	Coaches Poll
419	2021	9	Coaches Poll
420	2021	9	Coaches Poll
421	2021	9	Coaches Poll
422	2021	9	Coaches Poll
423	2021	9	Coaches Poll
424	2021	9	Coaches Poll

## Rankings for Week 10 – AP Top 25:

	rank	school	conference	first_place_votes	points \
475	1	Georgia	SEC	63	1575
476	2	Cincinnati	American Athletic	0	1455
477	3	Alabama	SEC	0	1413
478	4	Oklahoma	Big 12	0	1382
479	5	Michigan State	Big Ten	0	1340
480	6	Ohio State	Big Ten	0	1296
481	7	Oregon	Pac-12	0	1233
482	8	Notre Dame	FBS Independents	0	1067
483	9	Michigan	Big Ten	0	1048
484	10	Wake Forest	ACC	0	1025
485	11	Oklahoma State	Big 12	0	915
486	12	Auburn	SEC	0	853
487	13	Texas A&M	SEC	0	847
488	14	Baylor	Big 12	0	833
489	15	Ole Miss	SEC	0	678
490	16	UT San Antonio	Conference USA	0	460

491	17	BYU	FBS Independents	0	450
492	18	Kentucky	SEC	0	409
493	19	Iowa	Big Ten	0	342
494	20	Houston	American Athletic	0	338
495	21	Coastal Carolina	Sun Belt	0	237
496	22	Penn State	Big Ten	0	182
497	23	SMU	American Athletic	0	176
498	24	Louisiana	Sun Belt	0	161
499	25	Fresno State	Mountain West	0	151

	season	week	poll
475	2021	10	AP Top 25
476	2021	10	AP Top 25
477	2021	10	AP Top 25
478	2021	10	AP Top 25
479	2021	10	AP Top 25
480	2021	10	AP Top 25
481	2021	10	AP Top 25
482	2021	10	AP Top 25
483	2021	10	AP Top 25
484	2021	10	AP Top 25
485	2021	10	AP Top 25
486	2021	10	AP Top 25
487	2021	10	AP Top 25
488	2021	10	AP Top 25
489	2021	10	AP Top 25
490	2021	10	AP Top 25
491	2021	10	AP Top 25
492	2021	10	AP Top 25
493	2021	10	AP Top 25
494	2021	10	AP Top 25
495	2021	10	AP Top 25
496	2021	10	AP Top 25
497	2021	10	AP Top 25
498	2021	10	AP Top 25
499	2021	10	AP Top 25

## Rankings for Week 10 – Coaches Poll:

	rank	school	conference	first_place_votes	points \
450	1	Georgia	SEC	64	1600
451	2	Cincinnati	American Athletic	0	1460
452	3	Alabama	SEC	0	1453
453	4	Oklahoma	Big 12	0	1423
454	5	Ohio State	Big Ten	0	1336
455	6	Michigan State	Big Ten	0	1325
456	7	Oregon	Pac-12	0	1198
457	8	Notre Dame	FBS Independents	0	1095
458	9	Wake Forest	ACC	0	1051
459	10	Michigan	Big Ten	0	1050
460	11	Oklahoma State	Big 12	0	922
461	12	Texas A&M	SEC	0	910
462	13	Baylor	Big 12	0	815
463	14	Auburn	SEC	0	802
464	15	Ole Miss	SEC	0	680
465	16	Iowa	Big Ten	0	512
466	17	Kentucky	SEC	0	497

467	18	UT San Antonio	Conference USA	0	401
468	19	Houston	American Athletic	0	349
469	20	BYU	FBS Independents	0	310
470	21	Coastal Carolina	Sun Belt	0	301
471	22	NC State	ACC	0	265
472	23	Penn State	Big Ten	0	215
473	24	SMU	American Athletic	0	192
474	25	Pittsburgh	ACC	0	162

	season	week	poll
450	2021	10	Coaches Poll
451	2021	10	Coaches Poll
452	2021	10	Coaches Poll
453	2021	10	Coaches Poll
454	2021	10	Coaches Poll
455	2021	10	Coaches Poll
456	2021	10	Coaches Poll
457	2021	10	Coaches Poll
458	2021	10	Coaches Poll
459	2021	10	Coaches Poll
460	2021	10	Coaches Poll
461	2021	10	Coaches Poll
462	2021	10	Coaches Poll
463	2021	10	Coaches Poll
464	2021	10	Coaches Poll
465	2021	10	Coaches Poll
466	2021	10	Coaches Poll
467	2021	10	Coaches Poll
468	2021	10	Coaches Poll
469	2021	10	Coaches Poll
470	2021	10	Coaches Poll
471	2021	10	Coaches Poll
472	2021	10	Coaches Poll
473	2021	10	Coaches Poll
474	2021	10	Coaches Poll

## Rankings for Week 11 – AP Top 25:

	rank	school	conference	first_place_votes	points \
526	1	Georgia	SEC	63	1575
527	2	Cincinnati	American Athletic	0	1440
528	3	Alabama	SEC	0	1436
529	4	Oklahoma	Big 12	0	1406
530	5	Oregon	Pac-12	0	1319
531	6	Ohio State	Big Ten	0	1293
532	7	Notre Dame	FBS Independents	0	1139
533	8	Michigan State	Big Ten	0	1096
534	9	Michigan	Big Ten	0	1072
535	10	Oklahoma State	Big 12	0	1038
536	11	Texas A&M	SEC	0	1006
537	12	Ole Miss	SEC	0	837
538	13	Wake Forest	ACC	0	763
539	14	BYU	FBS Independents	0	636
540	15	UT San Antonio	Conference USA	0	606
541	16	Auburn	SEC	0	478
542	17	Houston	American Athletic	0	467
543	18	Baylor	Big 12	0	464

544	19	Iowa	Big Ten	0	437
545	20	Wisconsin	Big Ten	0	286
546	21	NC State	ACC	0	268
547	22	Coastal Carolina	Sun Belt	0	264
548	23	Penn State	Big Ten	0	245
549	24	Louisiana	Sun Belt	0	208
550	25	Pittsburgh	ACC	0	194

	season	week	poll
526	2021	11	AP Top 25
527	2021	11	AP Top 25
528	2021	11	AP Top 25
529	2021	11	AP Top 25
530	2021	11	AP Top 25
531	2021	11	AP Top 25
532	2021	11	AP Top 25
533	2021	11	AP Top 25
534	2021	11	AP Top 25
535	2021	11	AP Top 25
536	2021	11	AP Top 25
537	2021	11	AP Top 25
538	2021	11	AP Top 25
539	2021	11	AP Top 25
540	2021	11	AP Top 25
541	2021	11	AP Top 25
542	2021	11	AP Top 25
543	2021	11	AP Top 25
544	2021	11	AP Top 25
545	2021	11	AP Top 25
546	2021	11	AP Top 25
547	2021	11	AP Top 25
548	2021	11	AP Top 25
549	2021	11	AP Top 25
550	2021	11	AP Top 25

## Rankings for Week 11 – Coaches Poll:

	rank	school	conference	first_place_votes	points	\
501	1	Georgia	SEC	64	1600	
502	2	Alabama	SEC	0	1483	
503	3	Cincinnati	American Athletic	0	1430	
504	4	Oklahoma	Big 12	0	1423	
505	5	Ohio State	Big Ten	0	1356	
506	6	Oregon	Pac-12	0	1291	
507	7	Notre Dame	FBS Independents	0	1182	
508	8	Michigan	Big Ten	0	1099	
509	9	Michigan State	Big Ten	0	1074	
510	10	Oklahoma State	Big 12	0	1045	
511	11	Texas A&M	SEC	0	1023	
512	12	Ole Miss	SEC	0	862	
513	13	Wake Forest	ACC	0	769	
514	14	Iowa	Big Ten	0	636	
515	15	BYU	FBS Independents	0	552	
516	16	UT San Antonio	Conference USA	0	525	
517	17	Houston	American Athletic	0	472	
518	18	Baylor	Big 12	0	449	
519	19	NC State	ACC	0	445	

520	20	Auburn	SEC	0	382
521	21	Coastal Carolina	Sun Belt	0	335
522	22	Pittsburgh	ACC	0	293
523	23	Penn State	Big Ten	0	249
524	24	Wisconsin	Big Ten	0	177
525	25	Louisiana	Sun Belt	0	164

	season	week	poll
501	2021	11	Coaches Poll
502	2021	11	Coaches Poll
503	2021	11	Coaches Poll
504	2021	11	Coaches Poll
505	2021	11	Coaches Poll
506	2021	11	Coaches Poll
507	2021	11	Coaches Poll
508	2021	11	Coaches Poll
509	2021	11	Coaches Poll
510	2021	11	Coaches Poll
511	2021	11	Coaches Poll
512	2021	11	Coaches Poll
513	2021	11	Coaches Poll
514	2021	11	Coaches Poll
515	2021	11	Coaches Poll
516	2021	11	Coaches Poll
517	2021	11	Coaches Poll
518	2021	11	Coaches Poll
519	2021	11	Coaches Poll
520	2021	11	Coaches Poll
521	2021	11	Coaches Poll
522	2021	11	Coaches Poll
523	2021	11	Coaches Poll
524	2021	11	Coaches Poll
525	2021	11	Coaches Poll

## Rankings for Week 12 – AP Top 25:

	rank	school	conference	first_place_votes	points \
576	1	Georgia	SEC	62	1550
577	2	Alabama	SEC	0	1449
578	3	Cincinnati	American Athletic	0	1420
579	4	Oregon	Pac-12	0	1353
580	5	Ohio State	Big Ten	0	1341
581	6	Notre Dame	FBS Independents	0	1175
582	7	Michigan State	Big Ten	0	1161
583	8	Michigan	Big Ten	0	1134
584	9	Oklahoma State	Big 12	0	1106
585	10	Ole Miss	SEC	0	943
586	11	Baylor	Big 12	0	882
587	12	Oklahoma	Big 12	0	870
588	13	Wake Forest	ACC	0	851
589	14	BYU	FBS Independents	0	671
590	15	UT San Antonio	Conference USA	0	591
591	16	Texas A&M	SEC	0	583
592	17	Houston	American Athletic	0	509
593	18	Iowa	Big Ten	0	491
594	19	Wisconsin	Big Ten	0	467
595	20	Pittsburgh	ACC	0	358

596	21	Arkansas	SEC	0	277
597	22	Louisiana	Sun Belt	0	261
598	23	San Diego State	Mountain West	0	239
599	24	Utah	Pac-12	0	141
600	25	NC State	ACC	0	95

	season	week	poll
576	2021	12	AP Top 25
577	2021	12	AP Top 25
578	2021	12	AP Top 25
579	2021	12	AP Top 25
580	2021	12	AP Top 25
581	2021	12	AP Top 25
582	2021	12	AP Top 25
583	2021	12	AP Top 25
584	2021	12	AP Top 25
585	2021	12	AP Top 25
586	2021	12	AP Top 25
587	2021	12	AP Top 25
588	2021	12	AP Top 25
589	2021	12	AP Top 25
590	2021	12	AP Top 25
591	2021	12	AP Top 25
592	2021	12	AP Top 25
593	2021	12	AP Top 25
594	2021	12	AP Top 25
595	2021	12	AP Top 25
596	2021	12	AP Top 25
597	2021	12	AP Top 25
598	2021	12	AP Top 25
599	2021	12	AP Top 25
600	2021	12	AP Top 25

## Rankings for Week 12 – Coaches Poll:

	rank	school	conference	first_place_votes	points \
551	1	Georgia	SEC	62	1550
552	2	Alabama	SEC	0	1464
553	3	Cincinnati	American Athletic	0	1401
554	4	Ohio State	Big Ten	0	1363
555	5	Oregon	Pac-12	0	1320
556	6	Notre Dame	FBS Independents	0	1181
557	7	Michigan	Big Ten	0	1153
558	8	Michigan State	Big Ten	0	1139
559	9	Oklahoma State	Big 12	0	1102
560	10	Ole Miss	SEC	0	948
561	11	Oklahoma	Big 12	0	878
562	12	Wake Forest	ACC	0	847
563	13	Baylor	Big 12	0	826
564	14	Iowa	Big Ten	0	637
565	15	BYU	FBS Independents	0	605
566	16	Texas A&M	SEC	0	560
567	17	Houston	American Athletic	0	541
568	18	UT San Antonio	Conference USA	0	528
569	19	Pittsburgh	ACC	0	446
570	20	Wisconsin	Big Ten	0	407
571	21	Louisiana	Sun Belt	0	239

572	22	Arkansas	SEC	0	212
573	23	San Diego State	Mountain West	0	210
574	24	NC State	ACC	0	138
575	25	Utah	Pac-12	0	133

	season	week		poll
551	2021	12	Coaches	Poll
552	2021	12	Coaches	Poll
553	2021	12	Coaches	Poll
554	2021	12	Coaches	Poll
555	2021	12	Coaches	Poll
556	2021	12	Coaches	Poll
557	2021	12	Coaches	Poll
558	2021	12	Coaches	Poll
559	2021	12	Coaches	Poll
560	2021	12	Coaches	Poll
561	2021	12	Coaches	Poll
562	2021	12	Coaches	Poll
563	2021	12	Coaches	Poll
564	2021	12	Coaches	Poll
565	2021	12	Coaches	Poll
566	2021	12	Coaches	Poll
567	2021	12	Coaches	Poll
568	2021	12	Coaches	Poll
569	2021	12	Coaches	Poll
570	2021	12	Coaches	Poll
571	2021	12	Coaches	Poll
572	2021	12	Coaches	Poll
573	2021	12	Coaches	Poll
574	2021	12	Coaches	Poll
575	2021	12	Coaches	Poll

## Rankings for Week 13 – AP Top 25:

	rank	school	conference	first_place_votes	points \
626	1	Georgia	SEC	62	1550
627	2	Ohio State	Big Ten	0	1434
628	3	Alabama	SEC	0	1423
629	4	Cincinnati	American Athletic	0	1416
630	5	Notre Dame	FBS Independents	0	1262
631	6	Michigan	Big Ten	0	1246
632	7	Oklahoma State	Big 12	0	1209
633	8	Ole Miss	SEC	0	1060
634	9	Baylor	Big 12	0	1046
635	10	Oklahoma	Big 12	0	1001
636	11	Oregon	Pac-12	0	849
637	12	Michigan State	Big Ten	0	778
638	13	BYU	FBS Independents	0	771
639	14	Texas A&M	SEC	0	628
640	15	UT San Antonio	Conference USA	0	583
641	16	Utah	Pac-12	0	561
642	17	Iowa	Big Ten	0	538
643	18	Wisconsin	Big Ten	0	517
644	19	Houston	American Athletic	0	516
645	20	Pittsburgh	ACC	0	445
646	21	Wake Forest	ACC	0	344
647	22	San Diego State	Mountain West	0	273

648	23	Louisiana	Sun Belt	0	246
649	24	NC State	ACC	0	141
650	25	Arkansas	SEC	0	105

	season	week	poll
626	2021	13	AP Top 25
627	2021	13	AP Top 25
628	2021	13	AP Top 25
629	2021	13	AP Top 25
630	2021	13	AP Top 25
631	2021	13	AP Top 25
632	2021	13	AP Top 25
633	2021	13	AP Top 25
634	2021	13	AP Top 25
635	2021	13	AP Top 25
636	2021	13	AP Top 25
637	2021	13	AP Top 25
638	2021	13	AP Top 25
639	2021	13	AP Top 25
640	2021	13	AP Top 25
641	2021	13	AP Top 25
642	2021	13	AP Top 25
643	2021	13	AP Top 25
644	2021	13	AP Top 25
645	2021	13	AP Top 25
646	2021	13	AP Top 25
647	2021	13	AP Top 25
648	2021	13	AP Top 25
649	2021	13	AP Top 25
650	2021	13	AP Top 25

## Rankings for Week 13 – Coaches Poll:

	rank	school	conference	first_place_votes	points \
601	1	Georgia	SEC	62	1550
602	2	Alabama	SEC	0	1450
603	3	Ohio State	Big Ten	0	1428
604	4	Cincinnati	American Athletic	0	1388
605	5	Notre Dame	FBS Independents	0	1258
606	6	Michigan	Big Ten	0	1250
607	7	Oklahoma State	Big 12	0	1210
608	8	Ole Miss	SEC	0	1049
609	9	Oklahoma	Big 12	0	1010
610	10	Baylor	Big 12	0	977
611	11	Oregon	Pac-12	0	864
612	12	Iowa	Big Ten	0	722
613	13	Michigan State	Big Ten	0	698
614	14	Texas A&M	SEC	0	683
615	15	BYU	FBS Independents	0	675
616	16	Houston	American Athletic	0	572
617	17	Pittsburgh	ACC	0	507
618	18	Wisconsin	Big Ten	0	485
619	19	Utah	Pac-12	0	478
620	20	UT San Antonio	Conference USA	0	475
621	21	Wake Forest	ACC	0	404
622	22	San Diego State	Mountain West	0	257
623	23	Louisiana	Sun Belt	0	236



624	24	NC State	ACC	0	196
625	25	Kentucky	SEC	0	91

	season	week	poll
601	2021	13	Coaches Poll
602	2021	13	Coaches Poll
603	2021	13	Coaches Poll
604	2021	13	Coaches Poll
605	2021	13	Coaches Poll
606	2021	13	Coaches Poll
607	2021	13	Coaches Poll
608	2021	13	Coaches Poll
609	2021	13	Coaches Poll
610	2021	13	Coaches Poll
611	2021	13	Coaches Poll
612	2021	13	Coaches Poll
613	2021	13	Coaches Poll
614	2021	13	Coaches Poll
615	2021	13	Coaches Poll
616	2021	13	Coaches Poll
617	2021	13	Coaches Poll
618	2021	13	Coaches Poll
619	2021	13	Coaches Poll
620	2021	13	Coaches Poll
621	2021	13	Coaches Poll
622	2021	13	Coaches Poll
623	2021	13	Coaches Poll
624	2021	13	Coaches Poll
625	2021	13	Coaches Poll

## Rankings for Week 14 – AP Top 25:

	rank	school	conference	first_place_votes	points \
676	1	Georgia	SEC	62	1550
677	2	Michigan	Big Ten	0	1449
678	3	Cincinnati	American Athletic	0	1422
679	4	Alabama	SEC	0	1388
680	5	Oklahoma State	Big 12	0	1291
681	6	Notre Dame	FBS Independents	0	1264
682	7	Ohio State	Big Ten	0	1147
683	8	Ole Miss	SEC	0	1105
684	9	Baylor	Big 12	0	1066
685	10	Oregon	Pac-12	0	932
686	11	Michigan State	Big Ten	0	877
687	12	BYU	FBS Independents	0	839
688	13	Oklahoma	Big 12	0	837
689	14	Utah	Pac-12	0	667
690	15	Iowa	Big Ten	0	662
691	16	Houston	American Athletic	0	603
692	17	Pittsburgh	ACC	0	589
693	18	Wake Forest	ACC	0	485
694	19	San Diego State	Mountain West	0	416
695	20	Louisiana	Sun Belt	0	317
696	21	NC State	ACC	0	310
697	22	Clemson	ACC	0	269
698	23	Arkansas	SEC	0	214
699	24	Texas A&M	SEC	0	117

700	25	Kentucky	SEC	0	82
	season	week	poll		
676	2021	14	AP Top 25		
677	2021	14	AP Top 25		
678	2021	14	AP Top 25		
679	2021	14	AP Top 25		
680	2021	14	AP Top 25		
681	2021	14	AP Top 25		
682	2021	14	AP Top 25		
683	2021	14	AP Top 25		
684	2021	14	AP Top 25		
685	2021	14	AP Top 25		
686	2021	14	AP Top 25		
687	2021	14	AP Top 25		
688	2021	14	AP Top 25		
689	2021	14	AP Top 25		
690	2021	14	AP Top 25		
691	2021	14	AP Top 25		
692	2021	14	AP Top 25		
693	2021	14	AP Top 25		
694	2021	14	AP Top 25		
695	2021	14	AP Top 25		
696	2021	14	AP Top 25		
697	2021	14	AP Top 25		
698	2021	14	AP Top 25		
699	2021	14	AP Top 25		
700	2021	14	AP Top 25		

## Rankings for Week 14 – Coaches Poll:

	rank	school	conference	first_place_votes	points	\
651	1	Georgia	SEC	62	1550	
652	2	Alabama	SEC	0	1440	
653	3	Michigan	Big Ten	0	1408	
654	4	Cincinnati	American Athletic	0	1399	
655	5	Oklahoma State	Big 12	0	1285	
656	6	Notre Dame	FBS Independents	0	1250	
657	7	Ohio State	Big Ten	0	1133	
658	8	Ole Miss	SEC	0	1097	
659	9	Baylor	Big 12	0	1046	
660	10	Oregon	Pac-12	0	932	
661	11	Oklahoma	Big 12	0	851	
662	12	Iowa	Big Ten	0	845	
663	13	Michigan State	Big Ten	0	840	
664	14	BYU	FBS Independents	0	741	
665	15	Pittsburgh	ACC	0	640	
666	16	Houston	American Athletic	0	607	
667	17	Utah	Pac-12	0	596	
668	18	Wake Forest	ACC	0	531	
669	19	San Diego State	Mountain West	0	396	
670	20	NC State	ACC	0	334	
671	21	Louisiana	Sun Belt	0	268	
672	22	Kentucky	SEC	0	226	
673	23	Texas A&M	SEC	0	202	
674	24	Clemson	ACC	0	170	
675	25	Arkansas	SEC	0	128	

	season	week		poll
651	2021	14	Coaches	Poll
652	2021	14	Coaches	Poll
653	2021	14	Coaches	Poll
654	2021	14	Coaches	Poll
655	2021	14	Coaches	Poll
656	2021	14	Coaches	Poll
657	2021	14	Coaches	Poll
658	2021	14	Coaches	Poll
659	2021	14	Coaches	Poll
660	2021	14	Coaches	Poll
661	2021	14	Coaches	Poll
662	2021	14	Coaches	Poll
663	2021	14	Coaches	Poll
664	2021	14	Coaches	Poll
665	2021	14	Coaches	Poll
666	2021	14	Coaches	Poll
667	2021	14	Coaches	Poll
668	2021	14	Coaches	Poll
669	2021	14	Coaches	Poll
670	2021	14	Coaches	Poll
671	2021	14	Coaches	Poll
672	2021	14	Coaches	Poll
673	2021	14	Coaches	Poll
674	2021	14	Coaches	Poll
675	2021	14	Coaches	Poll

## Rankings for Week 15 – AP Top 25:

	rank	school	conference	first_place_votes	points	\
726	1	Alabama	SEC	50	1535	
727	2	Michigan	Big Ten	9	1480	
728	3	Georgia	SEC	0	1408	
729	4	Cincinnati	American Athletic	3	1404	
730	5	Notre Dame	FBS Independents	0	1280	
731	6	Baylor	Big 12	0	1228	
732	7	Ohio State	Big Ten	0	1177	
733	8	Ole Miss	SEC	0	1101	
734	9	Oklahoma State	Big 12	0	1060	
735	10	Utah	Pac-12	0	929	
736	11	Michigan State	Big Ten	0	895	
737	12	BYU	FBS Independents	0	866	
738	13	Pittsburgh	ACC	0	838	
739	14	Oklahoma	Big 12	0	807	
740	15	Oregon	Pac-12	0	594	
741	16	Louisiana	Sun Belt	0	490	
742	17	Iowa	Big Ten	0	446	
743	18	NC State	ACC	0	404	
744	19	Clemson	ACC	0	395	
745	20	Wake Forest	ACC	0	393	
746	21	Houston	American Athletic	0	358	
747	22	Arkansas	SEC	0	279	
748	23	Texas A&M	SEC	0	171	
749	24	UT San Antonio	Conference USA	0	146	
500	25	Kentucky	SEC	0	129	

	season	week	poll
726	2021	15	AP Top 25
727	2021	15	AP Top 25
728	2021	15	AP Top 25
729	2021	15	AP Top 25
730	2021	15	AP Top 25
731	2021	15	AP Top 25
732	2021	15	AP Top 25
733	2021	15	AP Top 25
734	2021	15	AP Top 25
735	2021	15	AP Top 25
736	2021	15	AP Top 25
737	2021	15	AP Top 25
738	2021	15	AP Top 25
739	2021	15	AP Top 25
740	2021	15	AP Top 25
741	2021	15	AP Top 25
742	2021	15	AP Top 25
743	2021	15	AP Top 25
744	2021	15	AP Top 25
745	2021	15	AP Top 25
746	2021	15	AP Top 25
747	2021	15	AP Top 25
748	2021	15	AP Top 25
749	2021	15	AP Top 25
500	2021	15	AP Top 25

## Rankings for Week 15 – Coaches Poll:

	rank	school	conference	first_place_votes	points	\
701	1	Alabama	SEC	54	1540	
702	2	Michigan	Big Ten	5	1474	
703	3	Georgia	SEC	0	1420	
704	4	Cincinnati	American Athletic	3	1392	
705	5	Notre Dame	FBS Independents	0	1266	
706	6	Baylor	Big 12	0	1204	
707	7	Ohio State	Big Ten	0	1170	
708	8	Ole Miss	SEC	0	1134	
709	9	Oklahoma State	Big 12	0	1036	
710	10	Michigan State	Big Ten	0	903	
711	11	Utah	Pac-12	0	893	
712	12	Pittsburgh	ACC	0	886	
713	13	Oklahoma	Big 12	0	853	
714	14	BYU	FBS Independents	0	792	
715	15	Oregon	Pac-12	0	589	
716	16	Iowa	Big Ten	0	561	
717	17	Louisiana	Sun Belt	0	444	
718	18	NC State	ACC	0	436	
719	19	Wake Forest	ACC	0	389	
720	20	Kentucky	SEC	0	327	
721	21	Houston	American Athletic	0	315	
722	22	Clemson	ACC	0	252	
723	23	Texas A&M	SEC	0	239	
724	24	Arkansas	SEC	0	185	
725	25	UT San Antonio	Conference USA	0	146	

	season	week	poll
--	--------	------	------

701	2021	15	Coaches Poll
702	2021	15	Coaches Poll
703	2021	15	Coaches Poll
704	2021	15	Coaches Poll
705	2021	15	Coaches Poll
706	2021	15	Coaches Poll
707	2021	15	Coaches Poll
708	2021	15	Coaches Poll
709	2021	15	Coaches Poll
710	2021	15	Coaches Poll
711	2021	15	Coaches Poll
712	2021	15	Coaches Poll
713	2021	15	Coaches Poll
714	2021	15	Coaches Poll
715	2021	15	Coaches Poll
716	2021	15	Coaches Poll
717	2021	15	Coaches Poll
718	2021	15	Coaches Poll
719	2021	15	Coaches Poll
720	2021	15	Coaches Poll
721	2021	15	Coaches Poll
722	2021	15	Coaches Poll
723	2021	15	Coaches Poll
724	2021	15	Coaches Poll
725	2021	15	Coaches Poll

Unique weeks in the rankings data: [ 1 2 3 4 5 7 6 8 9 10 15 11 12 13 14]

Unique polls in the rankings data: ['Coaches Poll' 'AP Top 25']

```
In [198... # Load the cfb_rankings_2021 table from the database, filtering for "AP Top
query = """
SELECT * FROM cfb_rankings_2021
WHERE poll IN ('AP Top 25', 'Coaches Poll')
"""
rankings_df = pd.read_sql(query, db_engine)

# Filter for teams ranked #1 in both "AP Top 25" and "Coaches Poll"
ranked_1_ap = rankings_df[(rankings_df['poll'] == 'AP Top 25') & (rankings_c
ranked_1_coaches = rankings_df[(rankings_df['poll'] == 'Coaches Poll') & (ra

# Merge the two DataFrames on 'week' and 'school' to find teams that are #1
ranked_1_both = pd.merge(ranked_1_ap, ranked_1_coaches, on=['week', 'school']

# Count the number of weeks each team was ranked #1 in both polls
team_ranked_1_counts = ranked_1_both['school'].value_counts()

# Display the results
print("Teams ranked #1 in both 'AP Top 25' and 'Coaches Poll' and the number
print(team_ranked_1_counts)

# Optionally, display the details of the weeks each team was ranked #1 in bo
print("\nDetails of the weeks each team was ranked #1 in both 'AP Top 25' ar
print(ranked_1_both[['week', 'school']].sort_values(by='week'))
```

Teams ranked #1 in both 'AP Top 25' and 'Coaches Poll' and the number of weeks:

school

Georgia 8

Alabama 7

Name: count, dtype: int64

Details of the weeks each team was ranked #1 in both 'AP Top 25' and 'Coaches Poll':

	week	school
0	1	Alabama
1	2	Alabama
2	3	Alabama
3	4	Alabama
4	5	Alabama
5	6	Alabama
6	7	Georgia
7	8	Georgia
8	9	Georgia
9	10	Georgia
10	11	Georgia
11	12	Georgia
12	13	Georgia
13	14	Georgia
14	15	Alabama

```
In [199... # Load the cfb_rankings_2021 table from the database, filtering for "AP Top
query = """
SELECT * FROM cfb_rankings_2021
WHERE poll IN ('AP Top 25', 'Coaches Poll')
"""
rankings_df = pd.read_sql(query, db_engine)

# Filter for teams ranked in the top 5 in both "AP Top 25" and "Coaches Poll"
ranked_top5_ap = rankings_df[(rankings_df['poll'] == 'AP Top 25') & (rankings_df['rank'] <= 5)]
ranked_top5_coaches = rankings_df[(rankings_df['poll'] == 'Coaches Poll') & (rankings_df['rank'] <= 5)]

# Merge the two DataFrames on 'week' and 'school' to find teams that are in the top 5 in both polls
ranked_top5_both = pd.merge(ranked_top5_ap, ranked_top5_coaches, on=['week', 'school'])

# Count the number of weeks each team was in the top 5 in both polls
team_ranked_top5_counts = ranked_top5_both['school'].value_counts()

# Display the results
print("Teams in the top 5 in both 'AP Top 25' and 'Coaches Poll' and the number of weeks they were in the top 5 in both polls:")
print(team_ranked_top5_counts)

# Optionally, display the details of the weeks each team was in the top 5 in both polls
print("\nDetails of the weeks each team was in the top 5 in both 'AP Top 25' and 'Coaches Poll':")
print(ranked_top5_both[['week', 'school']].sort_values(by='week'))
```

Teams in the top 5 in both 'AP Top 25' and 'Coaches Poll' and the number of weeks:

school	
Alabama	15
Georgia	15
Oklahoma	9
Cincinnati	9
Ohio State	6
Oregon	4
Iowa	3
Notre Dame	2
Michigan	2
Clemson	1
Texas A&M	1
Penn State	1
Oklahoma State	1

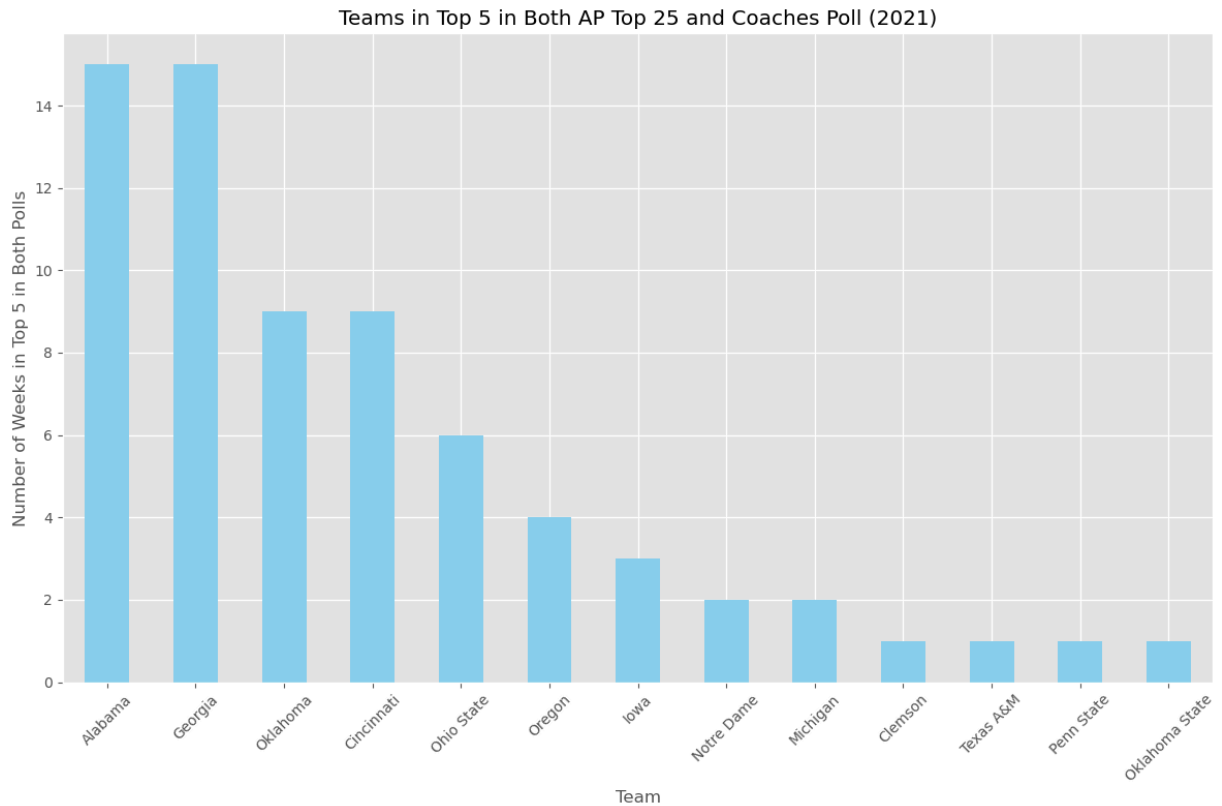
Name: count, dtype: int64

Details of the weeks each team was in the top 5 in both 'AP Top 25' and 'Coaches Poll':

	week	school
0	1	Alabama
1	1	Oklahoma
2	1	Clemson
3	1	Ohio State
4	1	Georgia
..	...	...
66	15	Georgia
67	15	Cincinnati
64	15	Alabama
65	15	Michigan
68	15	Notre Dame

[69 rows x 2 columns]

```
In [200... # Create the bar chart
plt.figure(figsize=(12, 8))
team_ranked_top5_counts.plot(kind='bar', color='skyblue')
plt.xlabel('Team')
plt.ylabel('Number of Weeks in Top 5 in Both Polls')
plt.title('Teams in Top 5 in Both AP Top 25 and Coaches Poll (2021)')
plt.xticks(rotation=45)
plt.tight_layout()
plt.savefig('/Users/shaunmckellarjr/Desktop/Shawn_Projects/CFB_Data/top_5_te
plt.show()
```



```
In [204... # Find the initial rankings for each team in the 'AP Top 25' and 'Coaches Poll'
initial_ranks_ap = rankings_df[(rankings_df['poll'] == 'AP Top 25') & (rankings_df['week'] == 1)]
initial_ranks_coaches = rankings_df[(rankings_df['poll'] == 'Coaches Poll') & (rankings_df['week'] == 1)]

# Calculate the ranking changes over the season
final_ranks_ap = rankings_df[(rankings_df['poll'] == 'AP Top 25') & (rankings_df['week'] == 12)]
final_ranks_coaches = rankings_df[(rankings_df['poll'] == 'Coaches Poll') & (rankings_df['week'] == 12)]

# Calculate rank change
rank_changes_ap = final_ranks_ap.merge(initial_ranks_ap, on='school', how='left')
rank_changes_ap['rank_change_ap'] = rank_changes_ap['initial_rank_ap'] - rank_changes_ap['final_rank_ap']

rank_changes_coaches = final_ranks_coaches.merge(initial_ranks_coaches, on='school', how='left')
rank_changes_coaches['rank_change_coaches'] = rank_changes_coaches['initial_rank_coaches'] - rank_changes_coaches['final_rank_coaches']

# Combine both rank changes
rank_changes = rank_changes_ap.merge(rank_changes_coaches, on='school', how='left')
rank_changes['total_rank_change'] = rank_changes['rank_change_ap'] + rank_changes['rank_change_coaches']

# Select top 10 teams with the most improvement
top_improvers = rank_changes.sort_values(by='total_rank_change', ascending=False).head(10)

# Print the result
print("Teams with the most improvement in their rankings from the start to the end of the season")
print(top_improvers)

# Visualize the results
plt.figure(figsize=(12, 8))
ax = top_improvers.set_index('school')[['rank_change_ap', 'rank_change_coaches', 'total_rank_change']]
plt.xlabel('Team')
plt.ylabel('Improvement in Rankings')
plt.xticks(ax.index)
```



```
plt.title('Top 10 Teams with Most Improvement in Rankings (2021)')

# Annotate initial rankings
for idx, row in top_improvers.iterrows():
    ax.text(idx, row['rank_change_ap'] / 2, f"{row['initial_rank_ap']}", color='green')
    ax.text(idx, row['rank_change_ap'] + row['rank_change_coaches'] / 2, f"{row['initial_rank_coaches']}", color='blue')

plt.legend(['AP Rank Change', 'Coaches Rank Change'], loc='upper left')
plt.xticks(rotation=45)
plt.tight_layout()
plt.savefig('/Users/shaunmckellarjr/Desktop/Shawn_Projects/CFB_Data/most_improvement_2021.png')
plt.show()
```

Teams with the most improvement in their rankings from the start to the end of the season in both 'AP Top 25' and 'Coaches Poll':

	school	final_rank_ap	initial_rank_ap	rank_change_ap	\
8	Ole Miss	8	0.0	0.0	
10	Utah	10	24.0	14.0	
16	Louisiana	16	23.0	7.0	
9	Oklahoma State	9	0.0	0.0	
4	Cincinnati	4	8.0	4.0	
5	Notre Dame	5	9.0	4.0	
3	Georgia	3	5.0	2.0	
17	Iowa	17	18.0	1.0	
0	Kentucky	25	0.0	0.0	
22	Arkansas	22	0.0	0.0	

	final_rank_coaches	initial_rank_coaches	rank_change_coaches	\
8	8	25.0	17.0	
10	11	0.0	0.0	
16	17	23.0	6.0	
9	9	22.0	13.0	
4	4	10.0	6.0	
5	5	7.0	2.0	
3	3	5.0	2.0	
17	16	18.0	2.0	
0	20	0.0	0.0	
22	24	0.0	0.0	

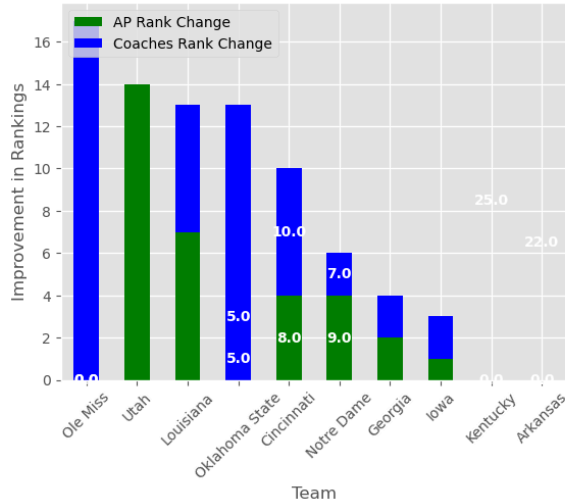
	total_rank_change
8	17.0
10	14.0
16	13.0
9	13.0
4	10.0
5	6.0
3	4.0
17	3.0
0	0.0
22	0.0

```
/var/folders/sh/8jrc1l412v3gtlzc2bx_qcw0000gn/T/ipykernel_31697/1056884378.py:41: UserWarning: Tight layout not applied. The left and right margins cannot be made large enough to accommodate all axes decorations.
```

```
plt.tight_layout()
```

```
<Figure size 1200x800 with 0 Axes>
```

Top 10 Teams with Most Improvement in Rankings (2021)



```
In [205... # Data for visualization
teams = top_improvers['school']
initial_ap_ranks = top_improvers['initial_rank_ap'].fillna(26) # Fill NaNs
final_ap_ranks = top_improvers['final_rank_ap']
initial_coaches_ranks = top_improvers['initial_rank_coaches'].fillna(26) #
final_coaches_ranks = top_improvers['final_rank_coaches']

x = np.arange(len(teams)) # the label locations
width = 0.2 # the width of the bars

fig, ax = plt.subplots(figsize=(12, 8))

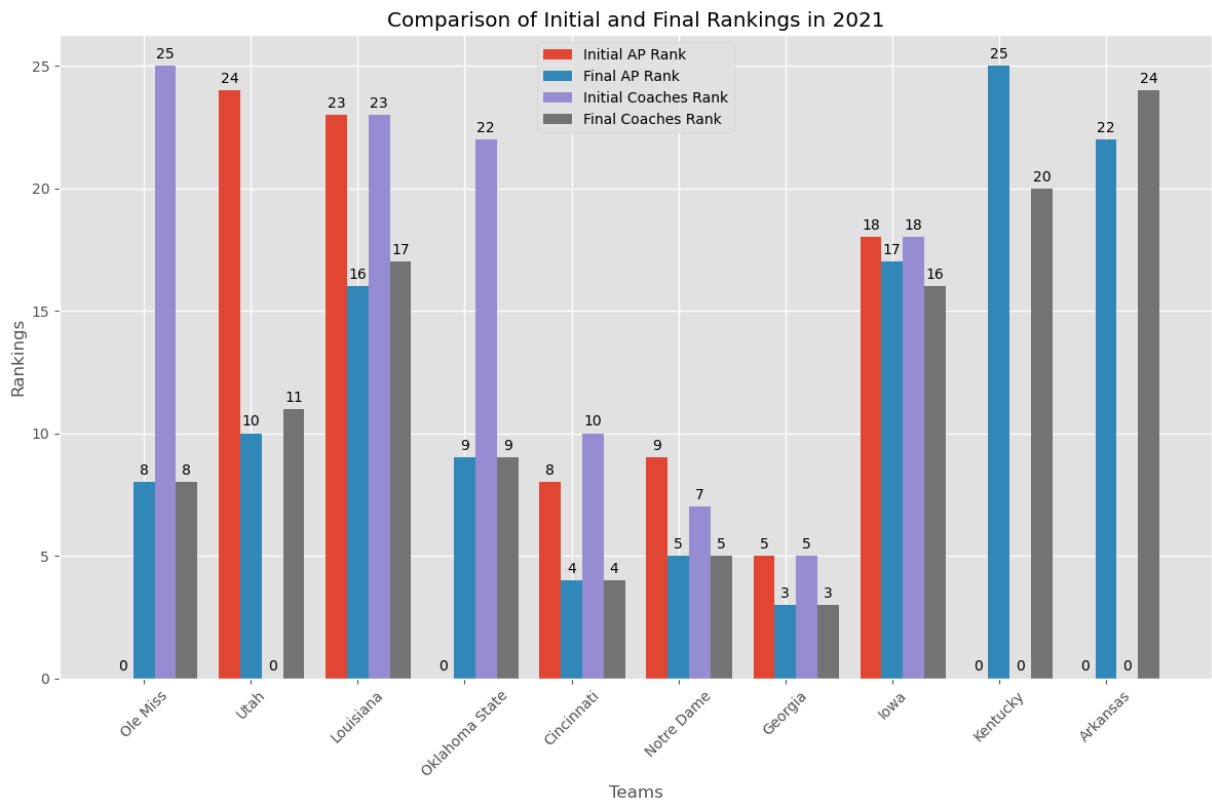
bars1 = ax.bar(x - width, initial_ap_ranks, width, label='Initial AP Rank')
bars2 = ax.bar(x, final_ap_ranks, width, label='Final AP Rank')
bars3 = ax.bar(x + width, initial_coaches_ranks, width, label='Initial Coach
bars4 = ax.bar(x + 2*width, final_coaches_ranks, width, label='Final Coaches

# Added text for labels, title and custom x-axis tick labels.
ax.set_xlabel('Teams')
ax.set_ylabel('Rankings')
ax.set_title('Comparison of Initial and Final Rankings in 2021')
ax.set_xticks(x)
ax.set_xticklabels(teams, rotation=45)
ax.legend()

# Added value labels on the bars
def add_labels(bars):
    for bar in bars:
        height = bar.get_height()
        ax.annotate(f'{int(height)}',
                    xy=(bar.get_x() + bar.get_width() / 2, height),
                    xytext=(0, 3), # 3 points vertical offset
                    textcoords="offset points",
                    ha='center', va='bottom')

add_labels(bars1)
add_labels(bars2)
add_labels(bars3)
add_labels(bars4)
```

```
plt.tight_layout()
plt.show()
```



```
In [208... # Inspected the merged DataFrame to check column
names print("Columns in the merged DataFrame:")
print(merged_df.columns)

#Displayed the first few rows of the merged
DataFrame print("Head of the merged DataFrame:")
print(merged_df.head())
```

Columns in the merged DataFrame:

```
Index(['rank_x', 'school', 'conference', 'first_place_votes', 'points',
      'season', 'week', 'poll', 'team', 'rank_y'],
      dtype='object')
```

Head of the merged DataFrame:

	rank_x	school	conference	first_place_votes	points	season
0	25	Kentucky	SEC	0	129	2021
1	1	Alabama	SEC	54	1540	2021
2	2	Michigan	Big Ten	5	1474	2021
3	3	Georgia	SEC	0	1420	2021
4	4	Cincinnati	American Athletic	3	1392	2021

	week	poll	team	rank_y
0	15	AP Top 25	Kentucky	32
1	15	Coaches Poll	Alabama	1
2	15	Coaches Poll	Michigan	10
3	15	Coaches Poll	Georgia	3
4	15	Coaches Poll	Cincinnati	42

```
In [211... import seaborn as sns
import matplotlib.pyplot as plt

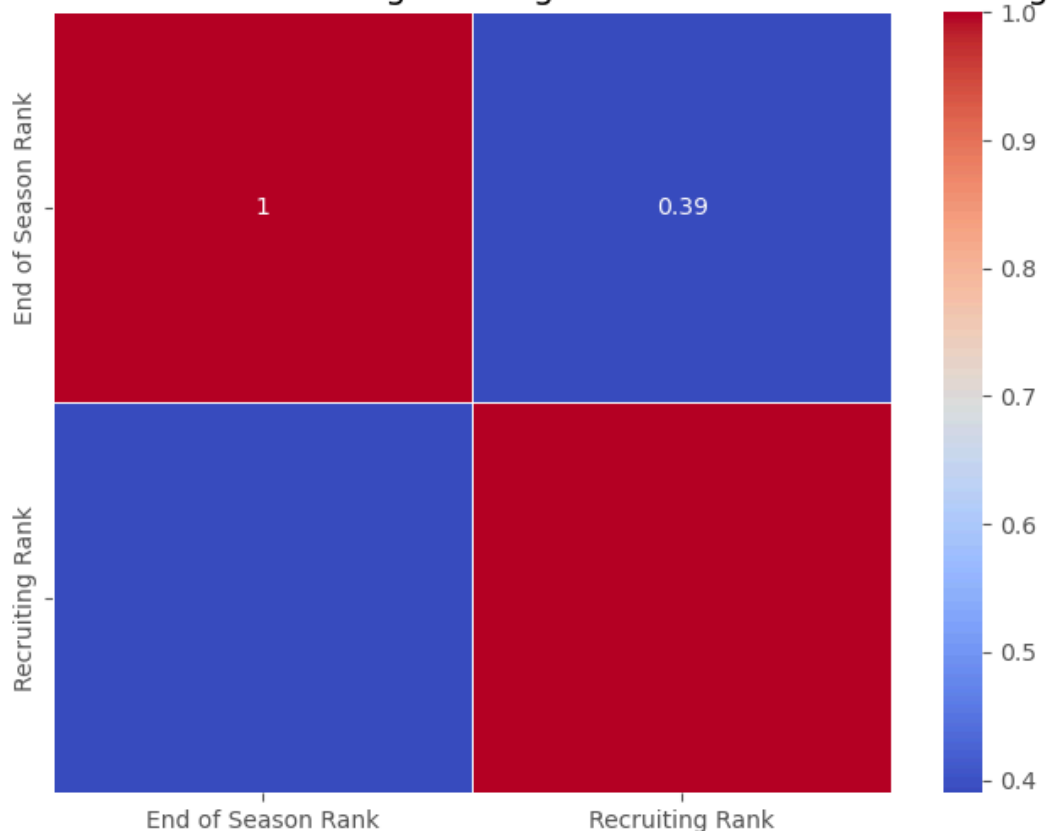
# Calculated the correlation between recruiting rankings and end-of-season
ra correlation_df = merged_df[['rank_x', 'rank_y']].corr()

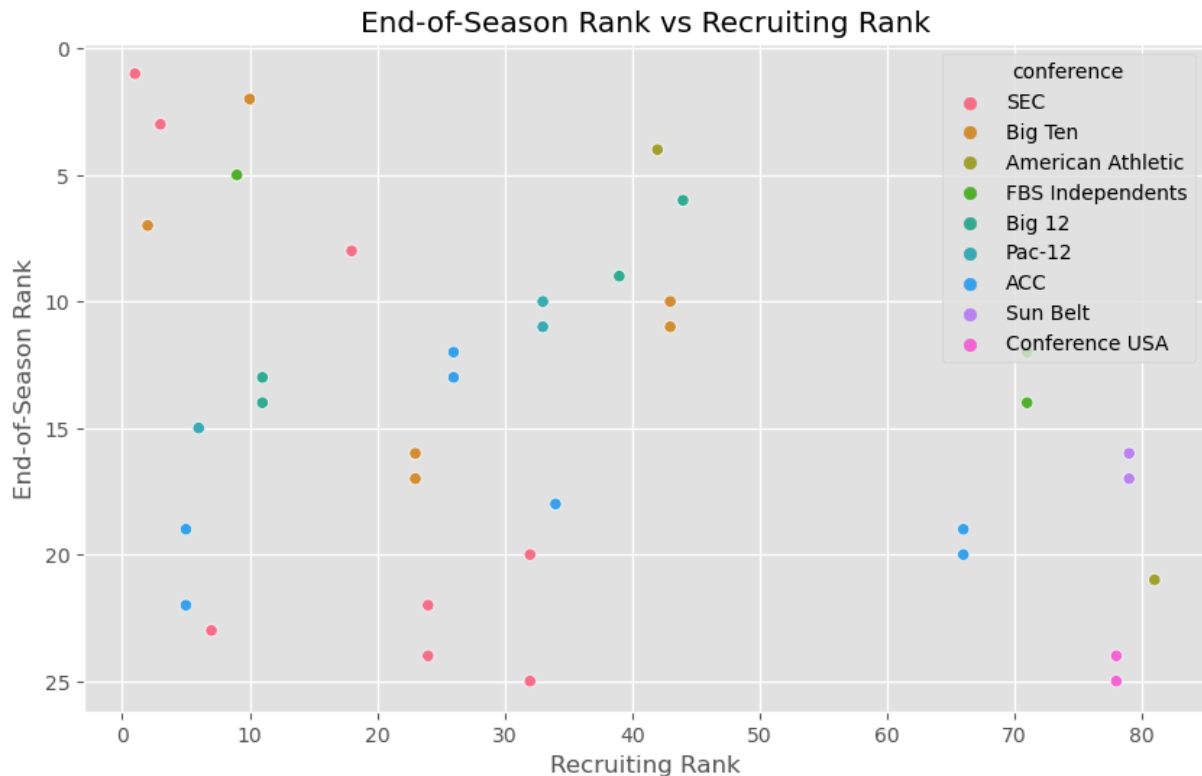
# Renamed columns for clarity in visualization
correlation_df.columns = ['End of Season Rank', 'Recruiting Rank']
correlation_df.index = ['End of Season Rank', 'Recruiting Rank']

# Visualized the correlation results
plt.figure(figsize=(8, 6))
sns.heatmap(correlation_df, annot=True, cmap='coolwarm', linewidths=.5)
plt.title('Correlation between Recruiting Rankings and End-of-Season Ranking')
plt.show()

# Scatter plot to visualize the relationship between recruiting rank and end
plt.figure(figsize=(10, 6))
sns.scatterplot(data=merged_df, x='rank_y', y='rank_x', hue='conference')
plt.title('End-of-Season Rank vs Recruiting Rank')
plt.xlabel('Recruiting Rank')
plt.ylabel('End-of-Season Rank')
plt.gca().invert_yaxis() # Invert y-axis to have rank 1 at the top
plt.show()
```

Correlation between Recruiting Rankings and End-of-Season Rankings





```
In [215... print("Columns in end_of_season_rankings DataFrame:")
print(end_of_season_rankings.columns)

print("Columns in team_recruiting_df DataFrame:")
print(team_recruiting_df.columns)
```

```
Columns in end_of_season_rankings DataFrame:
Index(['rank', 'school', 'conference', 'first_place_votes', 'points', 'season',
       'week', 'poll'],
      dtype='object')
Columns in team_recruiting_df DataFrame:
Index(['team', 'rank'], dtype='object')
```

```
In [216... import seaborn as sns
import matplotlib.pyplot as plt

# Aggregated data to ensure each team appears only once
final_rankings_agg = end_of_season_rankings.groupby('school').agg({
    'rank': 'min', # Assuming min rank represents the final rank
    'conference': 'first'
}).reset_index()

# Renamed the column to avoid confusion during the merge
final_rankings_agg.rename(columns={'rank': 'end_of_season_rank'}, inplace=True)

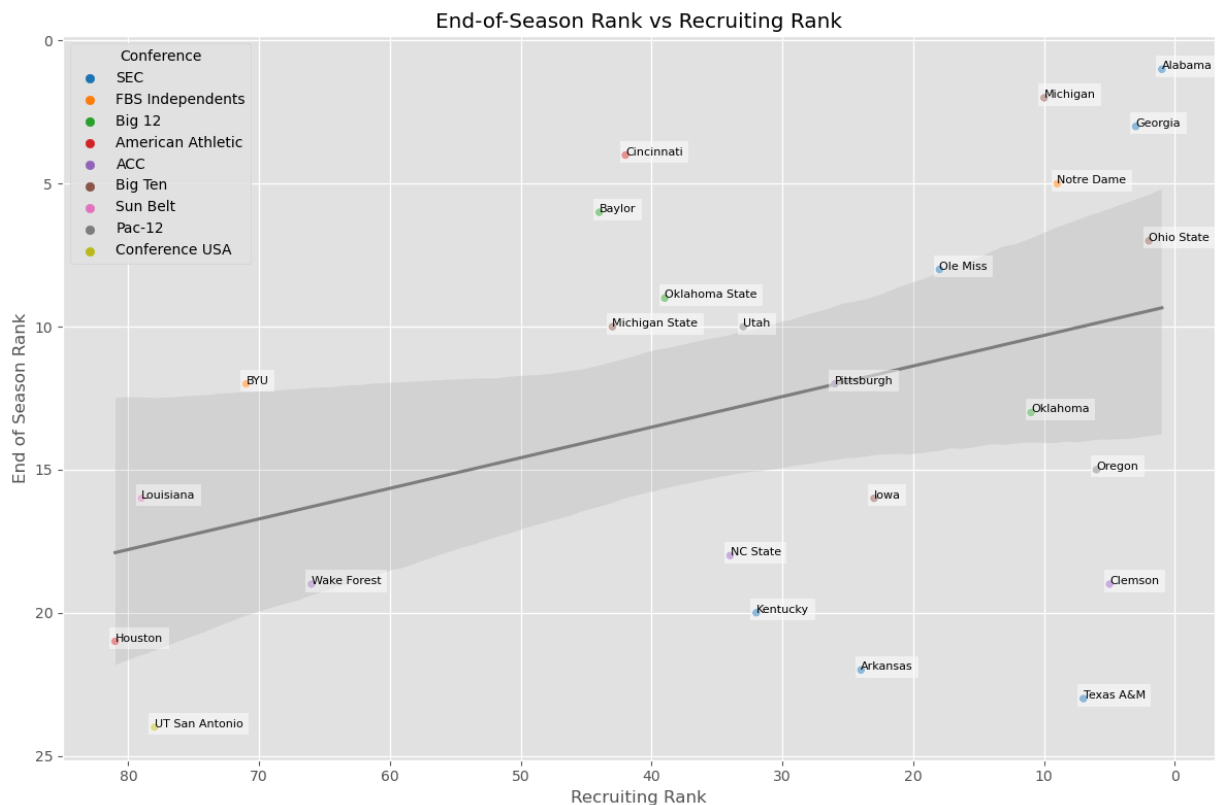
# Merged with recruiting data
merged_agg_df = pd.merge(final_rankings_agg, team_recruiting_df, left_on='school', right_on='team')

# Renamed the column to avoid confusion during plotting
merged_agg_df.rename(columns={'rank': 'recruiting_rank'}, inplace=True)
```

```
# Plotted the updated scatter plot
plt.figure(figsize=(12, 8))
sns.scatterplot(x='recruiting_rank', y='end_of_season_rank', hue='conference')
sns.regplot(x='recruiting_rank', y='end_of_season_rank', data=merged_agg_df,

for i in range(merged_agg_df.shape[0]):
    plt.text(x=merged_agg_df.recruiting_rank[i], y=merged_agg_df.end_of_season_rank[i],
             fontdict=dict(color='black', size=8),
             bbox=dict(facecolor='white', alpha=0.5, edgecolor='none'))

plt.xlabel('Recruiting Rank')
plt.ylabel('End of Season Rank')
plt.title('End-of-Season Rank vs Recruiting Rank')
plt.legend(title='Conference')
plt.gca().invert_yaxis()
plt.gca().invert_xaxis()
plt.tight_layout()
plt.show()
```



```
In [240... import pandas as pd
import numpy as np
import cfbd
from cfbd.rest import ApiException
from sqlalchemy import create_engine, text
import os
import matplotlib.pyplot as plt
import seaborn as sns
from statsmodels.tsa.seasonal import seasonal_decompose
from statsmodels.tsa.arima.model import ARIMA
```

```

In [241... # Set some configurations
pd.set_option('display.max_columns', None) # Do not truncate columns

# Fetched environment variables
CFBD_API_KEY = os.getenv('CFBD_API_KEY', '0I4K3SFuwfg78al1MkMCKZfXXehF/vz3Ud

# Configuration for cfbd API
def configure_cfbd_api(api_key):
    config = cfbd.Configuration()
    config.api_key['Authorization'] = api_key
    config.api_key_prefix['Authorization'] = 'Bearer'
    return cfbd.ApiClient(config)

api_config = configure_cfbd_api(CFBD_API_KEY)

# Initialized APIs
teams_api = cfbd.TeamsApi(api_config)
conferences_api = cfbd.ConferencesApi(api_config)
games_api = cfbd.GamesApi(api_config)
players_api = cfbd.PlayersApi(api_config)
stats_api = cfbd.StatsApi(api_config)
rankings_api = cfbd.RankingsApi(api_config)
recruiting_api = cfbd.RecruitingApi(api_config)
venues_api = cfbd.VenuesApi(api_config)
coaches_api = cfbd.CoachesApi(api_config)

# Fetched data from APIs
def fetch_data(api, fetch_function, **kwargs):
    try:
        data = fetch_function(**kwargs)
        if not data:
            raise ValueError("No data retrieved.")
        return data
    except ApiException as e:
        print(f"Error fetching data: {e}")
        return []
    except Exception as e:
        print(f"Error fetching data: {e}")
        return []

# Flattened nested dictionary
columns def flatten_columns(df,
col)col_flat = pd.json_normalize(df[col])
    col_flat.columns = [f"{col}_{subcol}" for subcol in col_flat.columns]
    df = df.drop(col, axis=1).join(col_flat)
    return df

```

```

In [242... # Fetched and processing all data
teams = fetch_data(teams_api, teams_api.get_fbs_teams)
conferences = fetch_data(conferences_api, conferences_api.get_conferences)
games = fetch_data(games_api, games_api.get_games, year=2021)
team_stats = fetch_data(stats_api, stats_api.get_team_season_stats, year=2021)
rankings = fetch_data(rankings_api, rankings_api.get_rankings, year=2021)
recruiting = fetch_data(recruiting_api, recruiting_api.get_recruiting_player
team_recruiting = fetch_data(recruiting_api, recruiting_api.get_recruiting_t

```

```
venues = fetch_data(venues_api, venues_api.get_venues)
coaches = fetch_data(coaches_api, coaches_api.get_coaches)
```

```
In [249... # Processed teams data
teams_data = []
for team in teams:
    team_dict = team.to_dict()
    location = team_dict.pop('location', {})
    for key, value in location.items():
        team_dict[f'location_{key}'] = value
    teams_data.append(team_dict)

teams_df = pd.DataFrame(teams_data)
```

```
In [250... # Processed conferences data
conferences_data = [conf.to_dict() for conf in conferences]
conferences_df = pd.DataFrame(conferences_data)
```

```
In [251... # Processed games data
games_data = []
for g in games:
    game_dict = {
        'home_team': g.home_team,
        'home_points': g.home_points,
        'away_team': g.away_team,
        'away_points': g.away_points,
        'venue': g.venue,
        'start_date': g.start_date,
        'conference_game': g.conference_game,
        'neutral_site': g.neutral_site,
        'season': g.season,
        'week': g.week,
    }
    games_data.append(game_dict)

games_df = pd.DataFrame(games_data)
games_df['margin'] = games_df['home_points'] - games_df['away_points']
```

```
In [252... # Processed player stats data
player_stats_data = [stat.to_dict() for stat in player_stats]
player_stats_df = pd.DataFrame(player_stats_data)

# Processed team stats data
team_stats_data = [stat.to_dict() for stat in team_stats]
team_stats_df = pd.DataFrame(team_stats_data)
```

```
In [253... # Processed rankings data
rankings_data = []
for ranking in rankings:
    for poll in ranking.polls:
        for rank in poll.ranks:
            rank_dict = rank.to_dict()
            rank_dict.update({
                'season': ranking.season,
                'week': ranking.week,
```



```

        'poll': poll.poll,
        'team': rank.school
    })
    rankings_data.append(rank_dict)

rankings_df = pd.DataFrame(rankings_data)

```

```

In [255... # Processed recruiting data
recruiting_data = [rec.to_dict() for rec in recruiting]
recruiting_df = pd.DataFrame(recruiting_data)

# Processed team recruiting data
team_recruiting_data = [rec.to_dict() for rec in team_recruiting]
team_recruiting_df = pd.DataFrame(team_recruiting_data)

# Processed venues data
venues_data = [venue.to_dict() for venue in venues]
venues_df = pd.DataFrame(venues_data)

# Processed coaches data
coaches_data = [coach.to_dict() for coach in coaches]
coaches_df = pd.DataFrame(coaches_data)

```

```

In [256... # Flattened the 'hometown_info' column in recruiting_df if it
exists if 'hometown_info' in recruiting_df.columns:
    recruiting_df = flatten_columns(recruiting_df, 'hometown_info')

# Flattened the 'location' column in venues_df if it exists
if 'location' in venues_df.columns:
    venues_df = flatten_columns(venues_df, 'location')

# Flattened the 'seasons' column in coaches_df if it
exists if 'seasons' in coaches_df.columns:
    coaches_df = coaches_df.explode('seasons')
    coaches_df = flatten_columns(coaches_df, 'seasons')

```

```

In [257... # Insert data into PostgreSQL database
def insert_data_to_db(df, table_name, engine):
    df.to_sql(table_name, engine, if_exists='replace', index=False)

insert_data_to_db(games_df, 'cfb_games_2021', db_engine)
insert_data_to_db(teams_df, 'cfb_teams_2021', db_engine)
insert_data_to_db(conferences_df, 'cfb_conferences_2021', db_engine)
insert_data_to_db(player_stats_df, 'cfb_player_stats_2021', db_engine)
insert_data_to_db(team_stats_df, 'cfb_team_stats_2021', db_engine)
insert_data_to_db(rankings_df, 'cfb_rankings_2021', db_engine)
insert_data_to_db(recruiting_df, 'cfb_recruiting_2021', db_engine)
insert_data_to_db(team_recruiting_df, 'cfb_team_recruiting_2021', db_engine)
insert_data_to_db(venues_df, 'cfb_venues_2021', db_engine)
insert_data_to_db(coaches_df, 'cfb_coaches_2021', db_engine)

```

```
In [273... # Define the years to fetch data for
years = [2018, 2019, 2020, 2021]
```

```
In [274... # Initialize empty lists to store data for all years
rankings_data = []
recruiting_data = []
```

```
In [276... # Database connection
db_string = "postgresql://postgres:Lebronjames6@localhost:5432/CFB_Data"
db_engine = create_engine(db_string)
```

```
In [277... for year in years:
    # Fetched rankings data
    year_rankings = fetch_data(rankings_api, rankings_api.get_rankings, year)
    for ranking in year_rankings:
        for poll in ranking.polls:
            for rank in poll.ranks:
                rank_dict = rank.to_dict()
                rank_dict.update({
                    'season': ranking.season,
                    'week': ranking.week,
                    'poll': poll.poll,
                    'team': rank.school
                })
                rankings_data.append(rank_dict)

    # Fetched recruiting data
    year_recruiting = fetch_data(recruiting_api, recruiting_api.get_recruiting_data, year)
    recruiting_data.extend([rec.to_dict() for rec in year_recruiting])
```

```
In [278... # Converted lists to DataFrames
rankings_df = pd.DataFrame(rankings_data)
recruiting_df = pd.DataFrame(recruiting_data)
```

```
In [279... # Inspected columns
print("Columns in recruiting_df:", recruiting_df.columns)
print("Columns in rankings_df:", rankings_df.columns)
```

Columns in recruiting\_df: Index(['year', 'rank', 'team', 'points'], dtype='object')

Columns in rankings\_df: Index(['rank', 'school', 'conference', 'first\_place\_votes', 'points', 'season', 'week', 'poll', 'team'], dtype='object')

```
In [280... # Ensured 'season' column exists in recruiting_df
if 'year' in recruiting_df.columns:
    recruiting_df.rename(columns={'year': 'season'}, inplace=True)

# Ensured 'team' column exists in recruiting_df
if 'school' in recruiting_df.columns:
    recruiting_df.rename(columns={'school': 'team'}, inplace=True)
```

```
In [281... # Inspected for duplicates
print(recruiting_df.duplicated(subset=['team', 'season']).sum())
print(rankings_df.duplicated(subset=['team', 'season']).sum())

0
4734
```

```
In [282... # Aggregated rankings data to ensure unique team-season combinations
rankings_df = rankings_df.groupby(['team', 'season']).agg({
    'rank': 'min',
    'conference': 'first',
    'first_place_votes': 'sum',
    'points': 'sum'
}).reset_index()
```

```
In [283... # Merged recruiting data with rankings data on 'team' and 'season'
merged_df = pd.merge(recruiting_df, rankings_df, left_on=['team', 'season'],
```

```
In [284... # Set the season as the time index
merged_df['season'] = pd.to_datetime(merged_df['season'], format='%Y')
merged_df.set_index('season', inplace=True)
```

```
In [285... # Sorted by season
merged_df = merged_df.sort_index()

print(merged_df.head())
```

	rank_x	team	points_x	rank_y	conference	\
season						
2018-01-01	1	Georgia	323.31	2	SEC	
2018-01-01	2	Ohio State	317.06	2	Big Ten	
2018-01-01	3	Texas	300.06	6	Big 12	
2018-01-01	4	USC	291.20	12	Pac-12	
2018-01-01	5	Alabama	289.94	1	SEC	

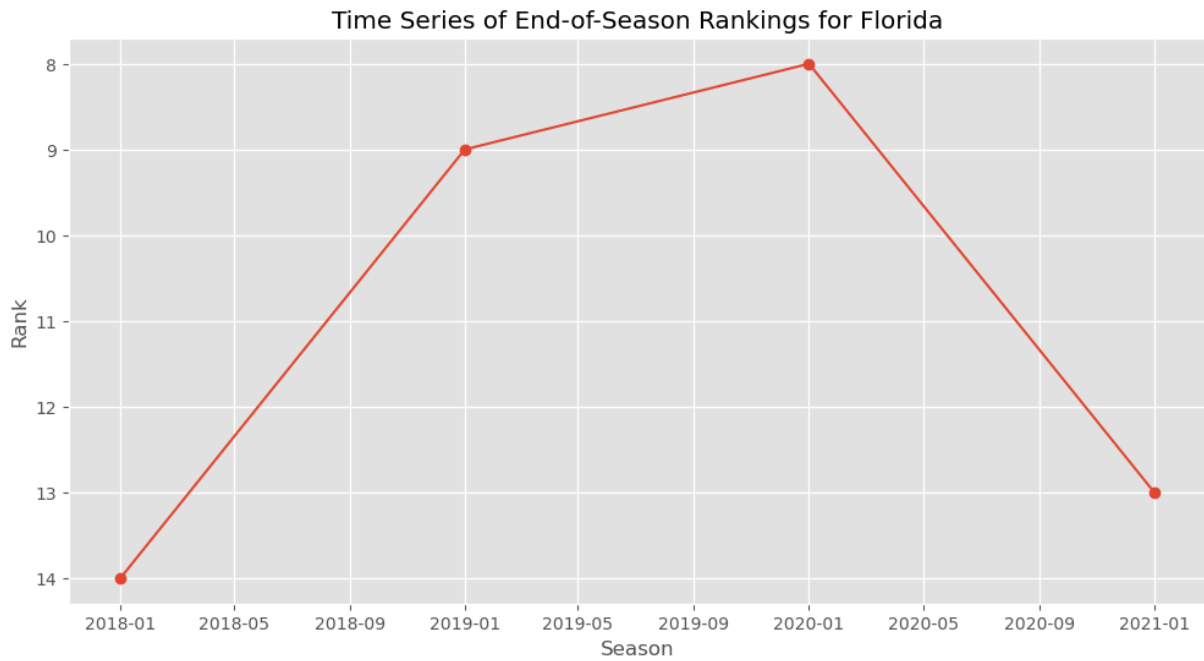
	first_place_votes	points_y
season		
2018-01-01	0.0	40261.0
2018-01-01	11.0	37978.0
2018-01-01	0.0	17037.0
2018-01-01	0.0	3173.0
2018-01-01	1784.0	46633.0

```
In [286... # Time Series Analysis and Visualization
import statsmodels.api as sm
from statsmodels.tsa.seasonal import seasonal_decompose
from statsmodels.tsa.arima.model import ARIMA
```

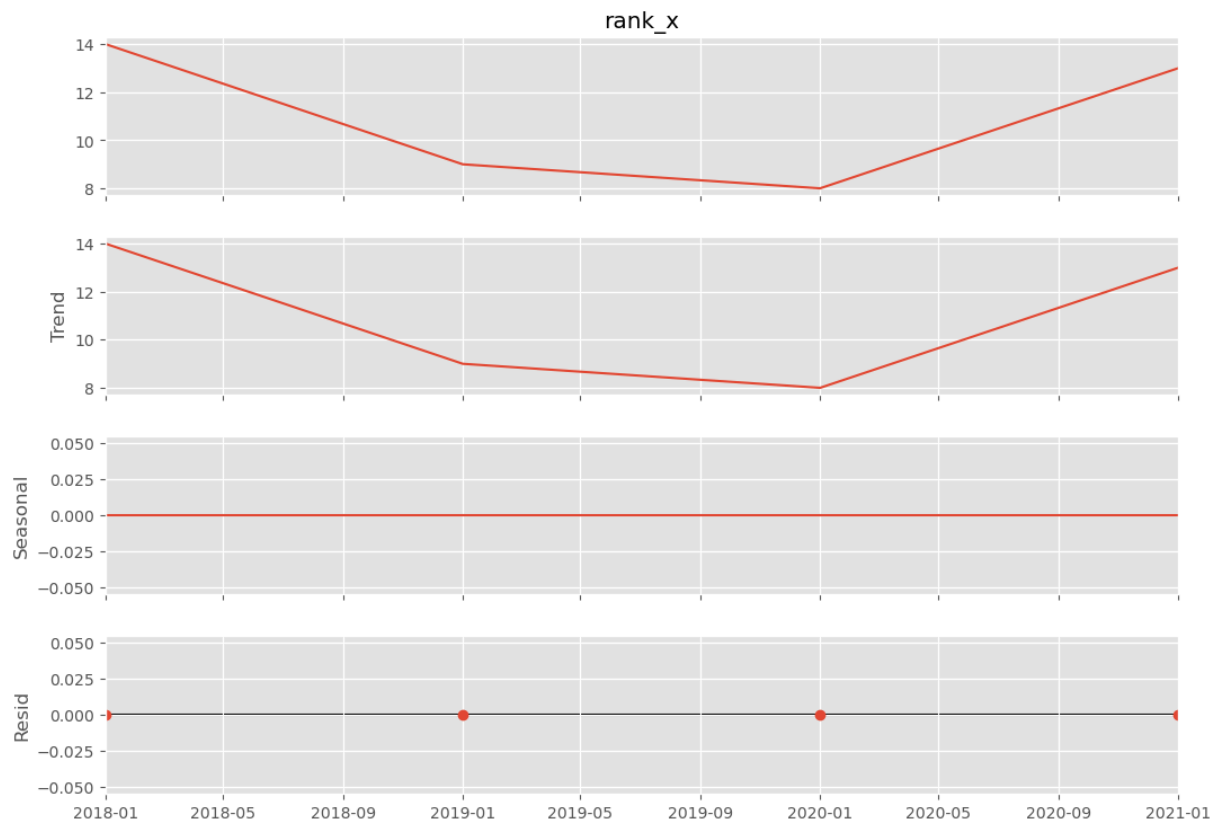
```
In [287... # Plot the time series data for Florida
team_name = 'Florida'
team_data = merged_df[merged_df['team'] == team_name]
```

```
In [289... plt.figure(figsize=(12, 6))
plt.plot(team_data.index, team_data['rank_x'], marker='o')
plt.title(f'Time Series of End-of-Season Rankings for {team_name}')
```

```
plt.xlabel('Season')
plt.ylabel('Rank')
plt.gca().invert_yaxis() # Invert y-axis to show rank 1 at the top
plt.grid(True)
plt.show()
```



```
In [291... # Decomposed the time series data
decomposition = seasonal_decompose(team_data['rank_x'], model='additive', pe
fig = decomposition.plot()
fig.set_size_inches(12, 8)
plt.show()
```



```
In [292... # Fit ARIMA model
model = ARIMA(team_data['rank_x'], order=(1, 1, 1))
model_fit = model.fit()
print(model_fit.summary())
```

## SARIMAX Results

```

=====
==
Dep. Variable:          rank_x    No. Observations:
4
Model:                ARIMA(1, 1, 1)    Log Likelihood          -8.1
87
Date:                 Mon, 03 Jun 2024    AIC                    22.3
74
Time:                 21:38:56    BIC                    19.6
70
Sample:              01-01-2018    HQIC                   16.9
39
                    - 01-01-2021
Covariance Type:          opg
=====

```

```

=====
==
              coef      std err          z      P>|z|      [0.025      0.97
5]
-----
--
ar.L1          0.0712        3.589        0.020        0.984        -6.963         7.1
06
ma.L1         -0.9991       1943.997       -0.001        1.000       -3811.164       3809.1
65
sigma2         8.9716       1.74e+04        0.001        1.000       -3.41e+04       3.41e+
04
=====
=====

```

```

=====
Ljung-Box (L1) (Q):          0.07    Jarque-Bera (JB):
0.49
Prob(Q):          0.80    Prob(JB):
0.78
Heteroskedasticity (H):      nan    Skew:
0.65
Prob(H) (two-sided):      nan    Kurtosis:
1.50
=====
=====

```

## Warnings:

```

[1] Covariance matrix calculated using the outer product of gradients (compl
ex-step).

```

```

# Forecast future rankings
forecast_steps = 5
In [293...] forecast = model_fit.forecast(steps=forecast_steps)
print(f'Forecasted Rankings for the next {forecast_steps} seasons:')
print(forecast)

```

Forecasted Rankings for the next 5 seasons:

2022-01-01	11.228241
2023-01-01	11.102007
2024-01-01	11.093014
2025-01-01	11.092373
2026-01-01	11.092327

Freq: AS-JAN, Name: predicted\_mean, dtype: float64

```

In [367...] # Fetched the actual rankings for 2022 and
2023 actual_rankings_2022_2023 =
pd.DataFrame({pd.to_datetime(['2022-01-01', '2023-01-01']),
               'team': ['Florida', 'Florida'],
               'rank': [74, 84] # Replace these with actual fetched data
            })

```

```

In [368...] # Appended actual rankings to the historical data
historical_and_actual_rankings = pd.concat([merged_df.reset_index(), actual_

```

```

In [369...] # Set the season as the time index
historical_and_actual_rankings['season'] = pd.to_datetime(historical_and_act
historical_and_actual_rankings.set_index('season', inplace=True)

```

```

In [370... # Filtered data for Florida
florida_data =
historical_and_actual_rankings[historical_and_actual_rankings

In [371... # Trained the SARIMAX model on the historical data (2018-2021)
train_data = florida_data.loc['2018-01-01':'2021-01-01']['rank_x']
model = SARIMAX(train_data, order=(1, 1, 1))
results = model.fit()

```

RUNNING THE L-BFGS-B CODE

\* \* \*

Machine precision = 2.220D-16

N = 3 M = 10

At X0 0 variables are exactly at the bounds

At iterate 0 f= 2.14461D+00 |proj g|= 7.20919D-02

At iterate 5 f= 2.10819D+00 |proj g|= 4.86131D-02

At iterate 10 f= 2.05067D+00 |proj g|= 1.42843D-02

At iterate 15 f= 2.04733D+00 |proj g|= 4.13528D-03

At iterate 20 f= 2.04685D+00 |proj g|= 5.78180D-04

At iterate 25 f= 2.04679D+00 |proj g|= 4.11393D-04

At iterate 30 f= 2.04678D+00 |proj g|= 1.46127D-04

At iterate 35 f= 2.04678D+00 |proj g|= 4.21176D-05

\* \* \*

Tit = total number of iterations

Tnf = total number of function evaluations

Tnint = total number of segments explored during Cauchy searches

Skip = number of BFGS updates skipped

Nact = number of active bounds at final generalized Cauchy point

Projg = norm of the final projected gradient

F = final function value

\* \* \*

N	Tit	Tnf	Tnint	Skip	Nact	Projg	F
3	36	47	1	0	0	2.442D-05	2.047D+00
F = 2.0467783388057033							

CONVERGENCE: REL\_REDUCTION\_OF\_F\_<=\_FACTR\*EPSMCH



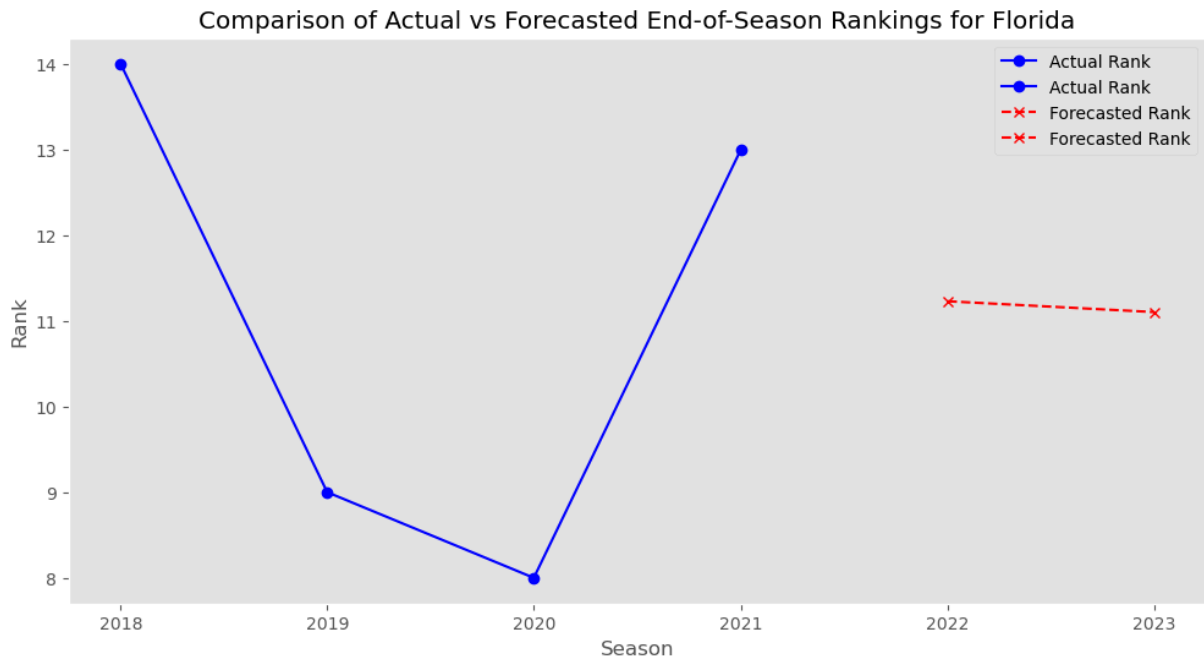
```

# Forecast the rankings for 2022 and 2023
forecast = results.get_forecast(steps=2)
forecast_index = pd.date_range(start='2022-01-01', periods=2, freq='AS-JAN')
In [372...] forecast_df = forecast.summary_frame()
forecast_df.index = forecast_index
forecast_df['team'] = 'Florida'

# Combine actual and forecasted data for comparison
combined_df = pd.concat([florida_data.reset_index(), forecast_df.reset_index()])
In [373...] combined_df = combined_df.rename(columns={'index': 'season', 'rank_x': 'actual_rank', 'rank_y': 'forecasted_rank'})

# Plot the actual vs forecasted rankings
plt.figure(figsize=(12, 6))
In [374...] plt.plot(combined_df['season'], combined_df['actual_rank'], marker='o', label='Actual')
plt.plot(combined_df['season'], combined_df['forecasted_rank'], marker='x', label='Forecasted')
plt.title('Comparison of Actual vs Forecasted End-of-Season Rankings for Florida')
plt.xlabel('Season')
plt.ylabel('Rank')
plt.legend()
plt.grid()
plt.show()

```



```
In [375... # Printed the comparison data
print(combined_df[['season', 'team', 'actual_rank', 'forecasted_rank']])
```

	season	season	team	actual_rank	forecasted_rank
0	2018-01-01	NaT	Florida	14.0	NaN
1	2019-01-01	NaT	Florida	9.0	NaN
2	2020-01-01	NaT	Florida	8.0	NaN
3	2021-01-01	NaT	Florida	13.0	NaN
4	2022-01-01	NaT	Florida	NaN	NaN
5	2023-01-01	NaT	Florida	NaN	NaN
0	NaT	2022-01-01	Florida	NaN	11.228241
1	NaT	2023-01-01	Florida	NaN	11.102007

```
In [377... actual_rankings_2022_2023 = pd.DataFrame({
    'season': pd.to_datetime(['2022-01-01', '2023-01-01']),
    'team': ['Florida', 'Florida'],
    'actual_rank': [74, 84]
```

```
In [378... # Inspected the columns for duplicates
print("Columns in combined_df:", combined_df.columns)
print("Columns in actual_rankings_2022_2023:", actual_rankings_2022_2023.col

Columns in combined_df: Index(['season', 'actual_rank', 'team', 'points_x',
'rank_y', 'conference',
'first_place_votes', 'points_y', 'rank', 'season', 'forecasted_rank',
'mean_se', 'mean_ci_lower', 'mean_ci_upper'],
dtype='object')
Columns in actual_rankings_2022_2023: Index(['season', 'team', 'actual_rank'], dtype='object')
```

```
In [379... # Removed duplicate columns in combined_df
combined_df = combined_df.loc[:, ~combined_df.columns.duplicated()]
```

```

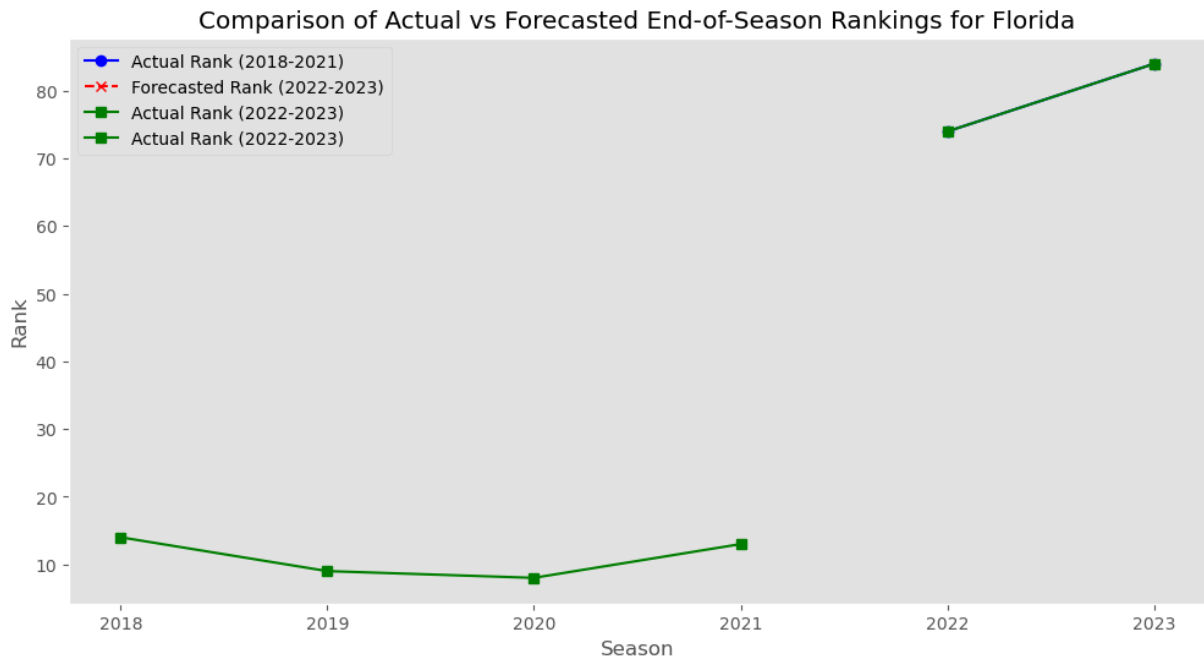
In [380... # Ensure the season column is properly formatted as datetime in both DataFrames
combined_df.loc[:, 'season'] = pd.to_datetime(combined_df['season'], errors='coerce')
actual_rankings_2022_2023.loc[:, 'season'] = pd.to_datetime(actual_rankings_2022_2023['season'], errors='coerce')

In [381... # Ensure unique indices in both DataFrames
combined_df = combined_df.reset_index(drop=True).drop_duplicates(subset=['season', 'team'])
actual_rankings_2022_2023 = actual_rankings_2022_2023.reset_index(drop=True)

In [382... # Merging actual rankings with forecasted data
comparison_df = pd.concat([combined_df, actual_rankings_2022_2023[['actual_rank', 'forecasted_rank']]])

In [383... # Plotting actual vs forecasted rankings
plt.figure(figsize=(12, 6))
plt.plot(comparison_df.index, comparison_df['rank'], marker='o', label='Actual Rank (2018-2021)')
plt.plot(comparison_df.index, comparison_df['forecasted_rank'], marker='x', label='Forecasted Rank (2022-2023)')
plt.plot(comparison_df.index, comparison_df['actual_rank'], marker='s', label='Actual Rank (2022-2023)')
plt.title('Comparison of Actual vs Forecasted End-of-Season Rankings for Florida')
plt.xlabel('Season')
plt.ylabel('Rank')
plt.legend()
plt.grid()
plt.show()

```



```

In [384... # Print the comparison data
print(comparison_df[['team', 'rank', 'forecasted_rank', 'actual_rank']])

```

season	team	rank	forecasted_rank	actual_rank	actual_rank
2018-01-01	Florida	NaN	NaN	14.0	NaN
2019-01-01	Florida	NaN	NaN	9.0	NaN
2020-01-01	Florida	NaN	NaN	8.0	NaN
2021-01-01	Florida	NaN	NaN	13.0	NaN
2022-01-01	Florida	74.0	NaN	NaN	74.0
2023-01-01	Florida	84.0	NaN	NaN	84.0
NaT	Florida	NaN	11.228241	NaN	NaN