

IBEX

The pinnacle in Articulated Trucks



ibexforklifts.com

**IBEX articulated trucks,
offer the latest innovations
in design and leading
features in the market.**



Introducing IBEX

With decades of expertise in delivering cost-effective solutions for materials handling challenges, rest assured that investing in an IBEX truck means opting for the finest quality available in the market.

Our trucks undergo meticulous craftsmanship utilizing cutting-edge technology and extensive research and development resources. We remain committed to continuous product enhancement, ensuring unmatched excellence for our customers.

IBEX trucks embody durability, versatility, and longevity, engineered to withstand rigorous usage indoors and outdoors, all manufactured to precise standards.

Our innovative products integrate advanced technology to offer a wide range of benefits, including enhanced lift height and load capacity, operator ergonomics and safety, user-friendly operation, and highly efficient AC technology and components for reduced operating costs. These features contribute to increased productivity and optimized warehouse utilisation.

And that's not all – every truck is backed by a standard 5-year, 5,000-hour factory warranty – fundamental reasons why our customers enjoy unparalleled reliability at the most competitive total cost of ownership.

For dependable performance, design excellence, and trusted materials handling solutions, look no further than IBEX.



//

Our operations demand highly resilient trucks capable of handling our demanding workload with minimal risk of interruptions.

The market leading features, such as the electronic hydraulic interface, guiding lasers, lithium batteries, and superior ergonomics gave us assurance that this machine would deliver the results we needed.

Driver satisfaction is paramount, and in our case unanimous: the IBEX outshines and out performs other articulated trucks in the market and is our preferred articulated partner.

//

Simon Rabbidge
Head of Supply Chain
Citta Limited

Get the advantages of IBEX

Choosing an articulated truck, especially an IBEX model, over other market alternatives offers several compelling advantages:

Storage Density

IBEX articulated trucks are specifically engineered to optimise storage density within warehouse environments. With their ability to operate in aisles as narrow as 1.6 meters, IBEX trucks enable businesses to maximise vertical space utilisation and store more inventory within the same footprint.

Versatility

IBEX articulated trucks streamline warehouse operations by eliminating the need for multiple types of forklifts. They can function as counterbalance trucks for offloading in the yard and seamlessly transition loads to indoor racking. This versatility reduces the need for additional equipment, simplifying logistics and improving overall efficiency.

Ease of Use

IBEX articulated trucks are designed for ease of use both indoors and outdoors. Operators can effortlessly manoeuvre loads thanks to features like large rubber tires, which enable smooth loading and offloading even in semi-rough yards. This ease of use translates to time and cost savings for businesses.


Productivity

By using a single IBEX articulated truck, operators can increase productivity and eliminate time-consuming double handling. With swift “truck to rack” operations and the ability to transport loads from trailer to racking position in a single operation, IBEX trucks help optimise workflow and minimise downtime.

Cost-effectiveness

Investing in an IBEX articulated truck can be more cost-effective than purchasing multiple specialised forklifts. The versatility and efficiency of IBEX trucks can lead to reduced equipment costs, lower maintenance expenses, and increased overall profitability for businesses.

IBEX articulated trucks offer a comprehensive solution for materials handling challenges, combining versatility, efficiency, productivity, ease of use, and cost-effectiveness to meet the diverse needs of modern warehouses and distribution centres.






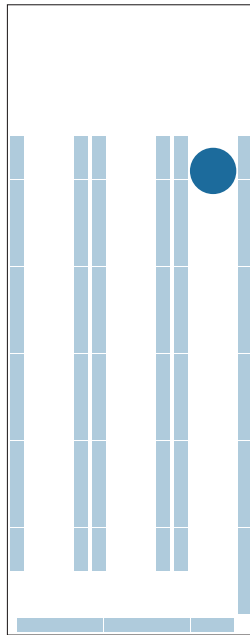
LIFTS
UP TO HEIGHTS
15M




COUNTERBALANCE



REACH TRUCK



IBEX



KEY ● = Aisle Width

**OPTIMISE YOUR
WAREHOUSE**

**INCREASE
STORAGE BY
50%**



After Sales & Support

At IBEX, we understand that reliable servicing and maintenance are essential to keep your operations running smoothly.

That's why we offer comprehensive support tailored to meet the unique needs of your IBEX forklift fleet.

With our commitment to excellence and customer satisfaction, you can trust us to keep your equipment operating at peak performance.

Dedicated Service Team

Our experienced and factory-trained service technicians are dedicated to ensuring the longevity and reliability of your IBEX forklifts. Equipped with extensive knowledge of IBEX products and advanced diagnostic tools, our service team is ready to handle any maintenance or repair needs promptly and efficiently. Whether it's routine maintenance, troubleshooting issues, or conducting repairs, you can rely on our service technicians to deliver exceptional service every time.

Scheduled Maintenance Programs

To minimise downtime and maximise the lifespan of your IBEX articulated trucks, we offer tailored scheduled maintenance programs designed to suit your operational requirements. Our proactive approach to maintenance helps identify potential issues early, preventing costly breakdowns and ensuring uninterrupted productivity. With regular inspections and preventative maintenance tasks performed by our skilled technicians, you can have peace of mind knowing that your IBEX forklifts are always in optimal condition.

Genuine Parts and Accessories

We understand the importance of using genuine parts and accessories to maintain the performance and reliability of your IBEX forklifts. That's why we stock a 100% comprehensive inventory of genuine IBEX parts and accessories, ensuring quick access to the components you need for repairs and replacements.

24/7 Emergency Support

In the event of unexpected breakdowns or emergencies, our 24/7 emergency support team is available to provide immediate assistance. Whether it's after-hours service calls or urgent repairs, you can count on our dedicated support team to respond promptly and restore your IBEX forklift to operation as quickly as possible.

Customer Training & Support

To empower your staff and optimise the performance of your IBEX forklift fleet, we offer comprehensive training programs tailored to your specific needs. From operator training to maintenance best practices, our expert trainers provide hands-on instruction to ensure your team has the knowledge and skills to operate and maintain your IBEX forklifts safely and efficiently.

Warranty

All IBEX forklifts are backed by a 5-year or 5,000 hours parts warranty as standard, giving you peace of mind and a sound return on investment.

Back Up Machinery

With a comprehensive rental fleet and dedicated support machines of various mast heights, we are always able to keep your operation moving in the event of any unexpected downtime.

With IBEX, you can trust that your forklift servicing and maintenance needs are in good hands – our after sales initiatives are all designed to keep your IBEX forklifts operating at their best, so you can focus on what matters most—growing your business.



Benefits

- High capacity lithium iron phosphate batteries
- Full AC 80 volt operating system
- 220 degree articulating angle
- Electro hydraulic multi way valve
- Operator sensing
- Guidance assistance options
- Numerous configurations
- Ergonomically designed cab
- Regenerative braking & lowering

Specifications

Specification	15N/20S/25W/30W
Capacity	1500kg - 3000kg
Mast Range	4300mm - 15000mm
Travel Speed	16km/h
Lift Speed (Laden)	0.55
Lift Speed (Unladen)	0.7
Front Tyres	413 x 178mm
Rear Tyres	457 x 178mm
Gradeability (Laden)	18%
Gradeability (Unladen)	20%

Battery Type	Lead Acid or Lithium
Battery Capacity Range	300Ah to 900Ah
Battery Voltage	80V
Weight of Truck (With Battery)	6400kg - 7800kg
Standard Colour	Blue & Grey
Mast Rotation	220 Degrees
Tilt Fwd/Backward	3/1 Degrees
Overhead Guard Height	2270mm
Load Centre	600mm
Minimum Aisle	1600mm
Minimum Transfer Aisle	2700mm



IBEX

Contact Us

09 956 5992

sales@ibexforklifts.com

ibexforklifts.com