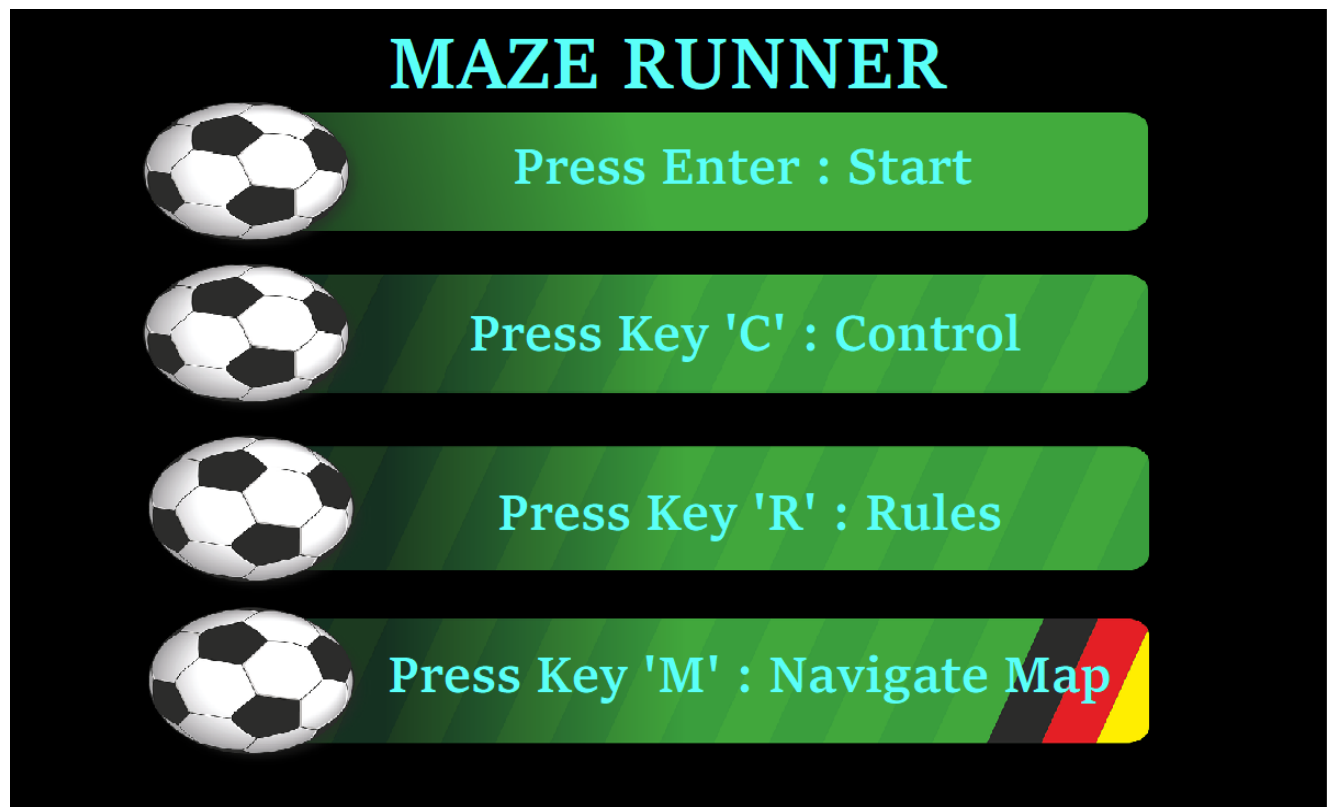


****MAZE RUNNER****

In this game, two players race against each other. On the front page it contains rules, controls, map navigation and start. If you want to start a game you have to press the 'ENTER' option.



And then it shows that you have to wait for another player to join until another player comes.



Before Starting Game:

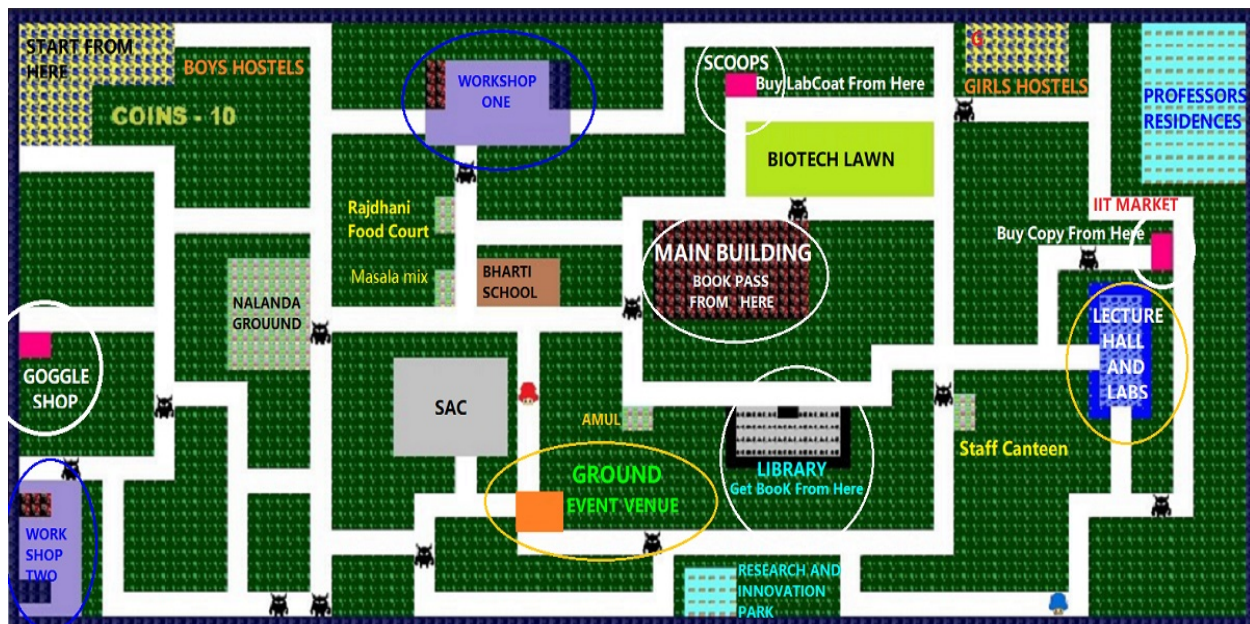
- **For Rules:** If you press key 'R' and then you will see tasks that you have to complete. And also you have to complete these tasks as per given in rules. If you want to do other tasks firstly then you will not be able to complete this task until you complete the previous task.

RULES

1. Purchase Copy, Google, and LabCoat from the shop and issue a book from the library.
2. Attend a lab in LHC.
3. Get Pass from Main Building.
4. Go to ground to complete the game.
5. Attend workshops to earn coins.

Press 'BACKSPACE' : To Go Back

- **Navigating Map:** Before starting the game you have to navigate a map to see the positions of Library(Issue Book), Lecture Hall Complex(To Attend Lab), Main Building(To Book Pass), Shops(To Buy Lab Coat, Copy and Goggles) etc.



Here Player's Task
Status and Suggestion
are Visible

SCORE BOARD

CAMPUS MAP


Click BACKSPACE
To Go Back


Here Opponents Task
Status Visible


Remember all places rounded is circle


- **Control**: You can see here how to move the player. Using the arrow key you can move the player UP, DOWN, LEFT, RIGHT in which direction you want to move. To stop a player you will have to press 'BACKSPACE'. If a player wants to exit the game you will have to press 'ESC'. You can also see the game description in which it shows how to play the game.


CONTROL


Press  : To Move 'UP'

Press  : To Move 'DOWN'

Press  : To Move 'LEFT'

Press  : To Move 'RIGHT'

Press  : For 'EXIT GAME'

Press  : To 'STOP'

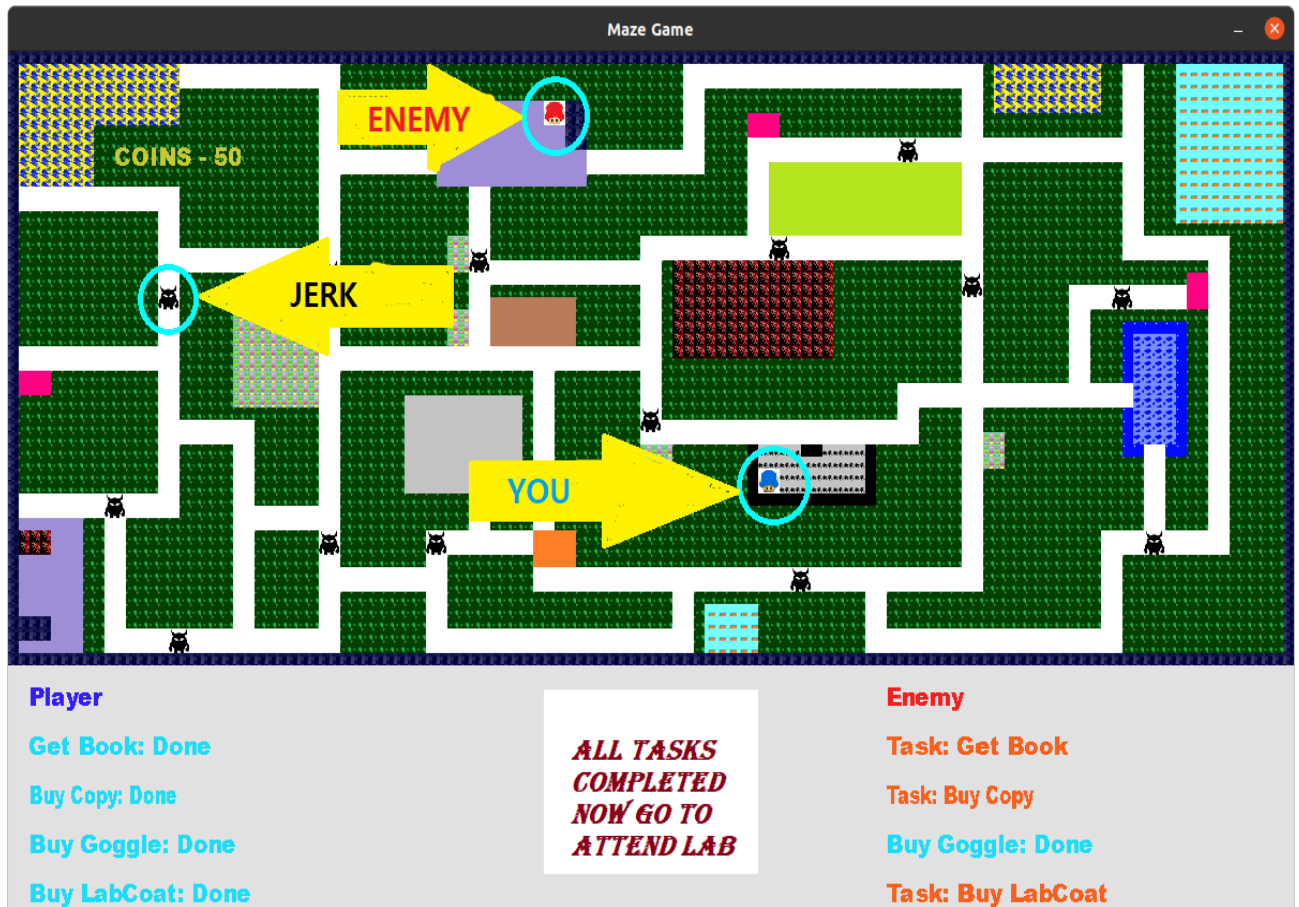
****GAME DESCRIPTION****

In this game you have to complete some tasks. If you do not buy all materials and do not issue a book from the library which is required for the lab, you can not enter into the LHC & Main Building. And also until you do not attend the lab in LHC, you cannot enter the Main building to get a pass. You need to keep track of your coins. If you collide with a jerk then you lose 20 coins.

Press 'BACKSPACE' : To Go Back

Description :

- Initially both players have 400 coins each. In both player's screens you will see the enemy in red and your color is blue.



- Earning money from Workshops : If you do not have enough coins to buy material, then you can go to workshops where you can earn 20 coins each time after entering from one position to another position. There are two workshops wherever you want you can go there.

Tasks :

1. Firstly you have to issue a book from library which doesn't costs any type of coins i.e. (FREE) and also you have to buy a copy (50 COINS) , goggles(50 COINS) and Lab Coat(200 COINS).
2. As jerks wander everywhere you have to escape from them otherwise every time you collide with them you may lose 10, 20 or may be more coins as per collision level.
3. Secondly, Now you have all materials required for the lab, so you can enter into LHC to attend a lab.
4. Thirdly, You have to book a pass from the Main Building and get entry in the event organized at the ground.
5. After entering the ground Game Completed and that player will win who completed the game first.
6. Also If one player quit the game (By Pressing 'ESC') in between then the other player will win.
7. Also keep track of your coins. If any player's coin becomes zero then another player will win the game.

Some Screenshots of game while playing:



THANK YOU

Enjoy the Game :)