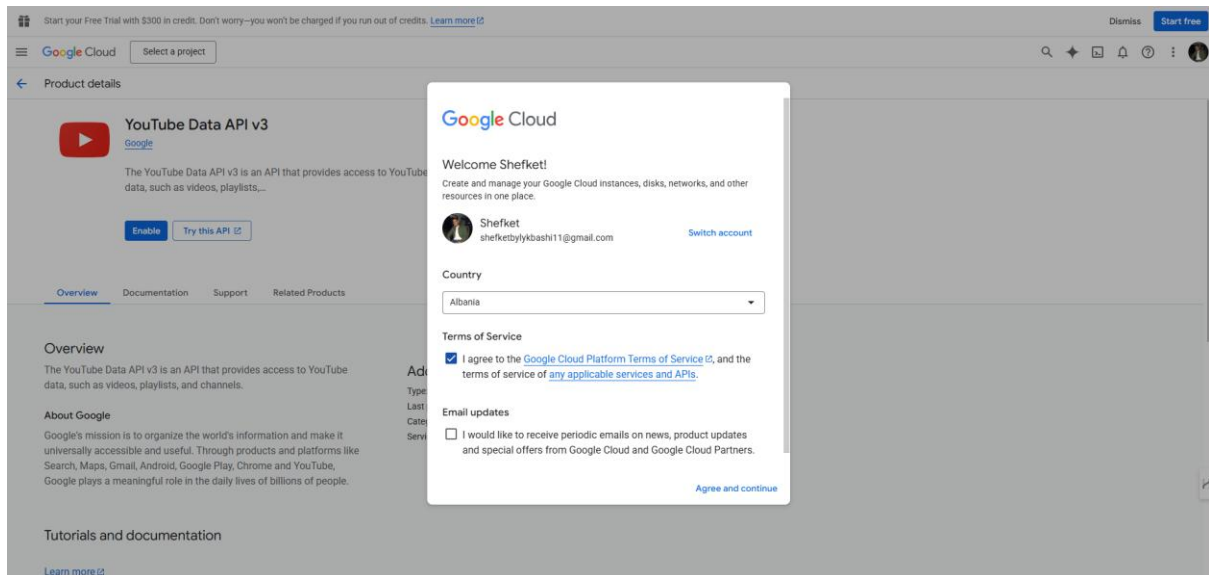


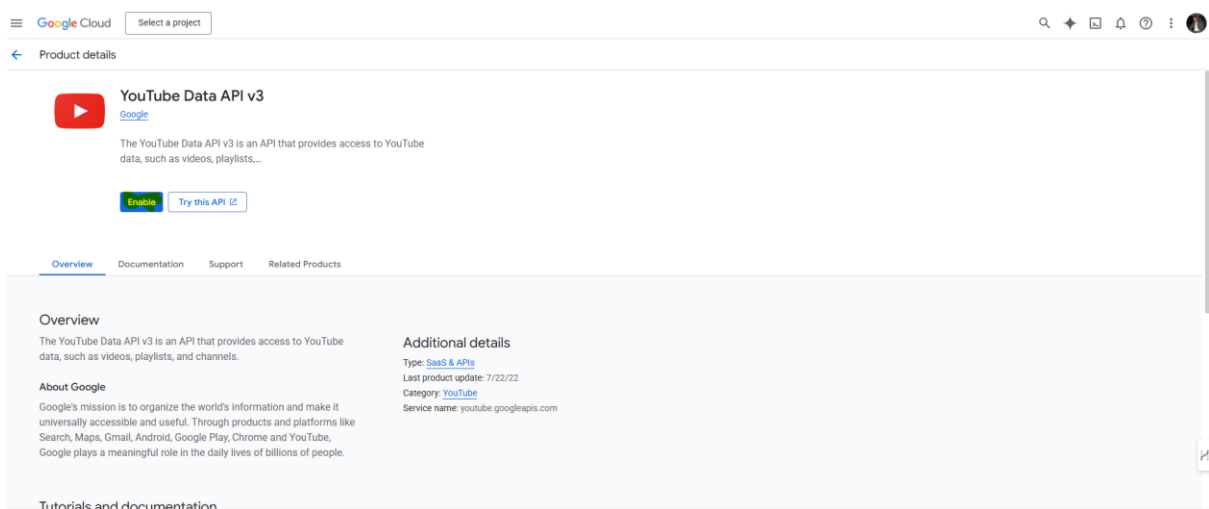
1. Open the YouTube Data API page:

<https://console.cloud.google.com/marketplace/product/google/youtube.googleapis.com>

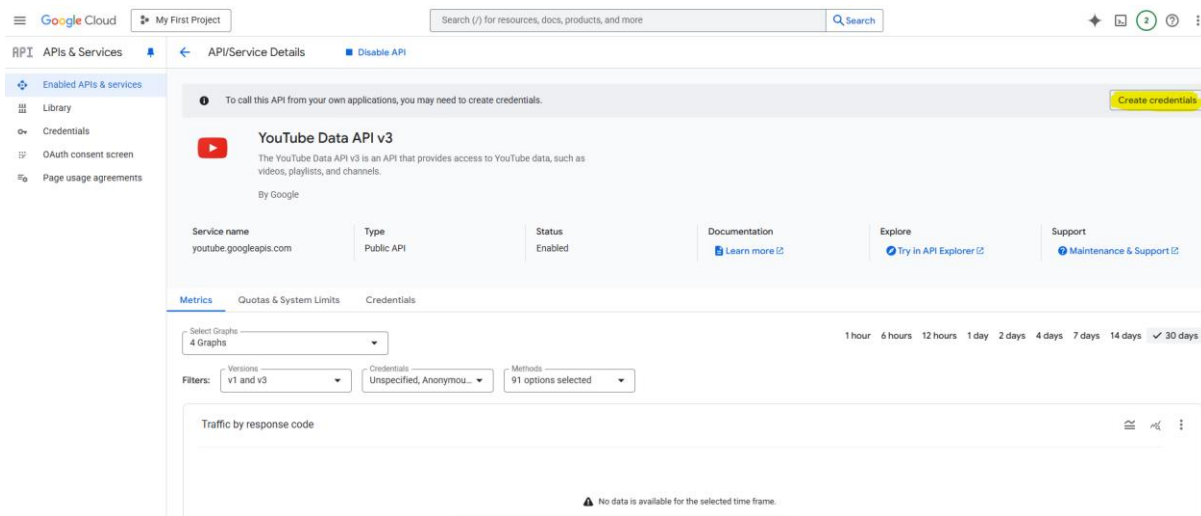
2. Accept the Terms & Conditions when prompted.



3. Click **Enable** to activate the YouTube Data API v3 .



4. Click **Create Credentials** → **API Key**



5. Select the credentials type and continues

1 Credential Type

Which API are you using?

Different APIs use different auth platforms and some credentials can be restricted to only call certain APIs.

Select an API *

YouTube Data API v3

What data will you be accessing? *

Different credentials are required to authorize access depending on the type of data that you request. [Learn more](#)

☐ User data ?

Data belonging to a Google user, like their email address or age. User consent required. This will create an OAuth client.

☒ Public data

Google data that is publicly available, like public Maps data showing restaurant information. This will create an API key.

Next

2 Your Credentials

Done

Cancel

6. Google Cloud will generate a new API Key for you.

Copy the displayed **API Key**.

2 Your Credentials

Your API key



We recommend restricting this key before using it in production.

Restrict key

Here is your API key. This is always available for you on the [credentials page](#)

.

API key 1