

Bike Stores Sales Dashboard

State and City

All

Category & Product

All

Brand

All

Date

All

1615

Orders

1444

Customers

278

Products

7078

Units sold

195

Cities

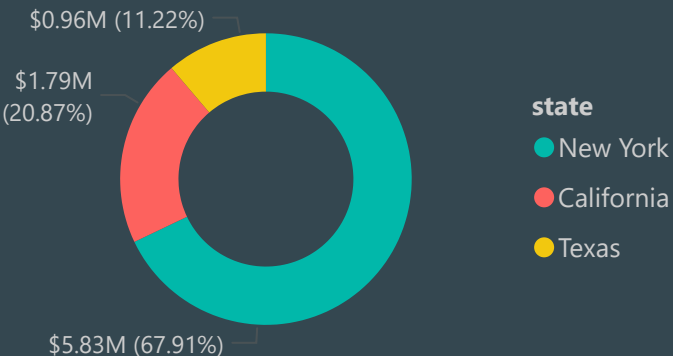
6

Sales representative

\$8.58M

Total Revenue

Total Revenue by State



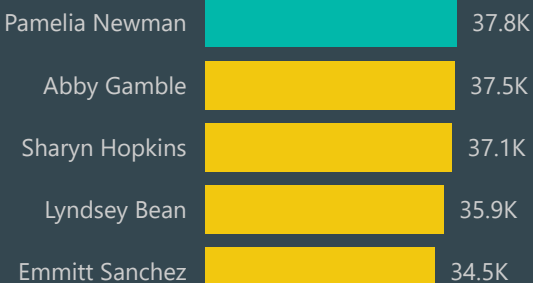
Top 5 cities by Revenue

Top 5 cities that have highest revenue




Top 5 Customers by Revenue

Top 5 customers that have highest revenue



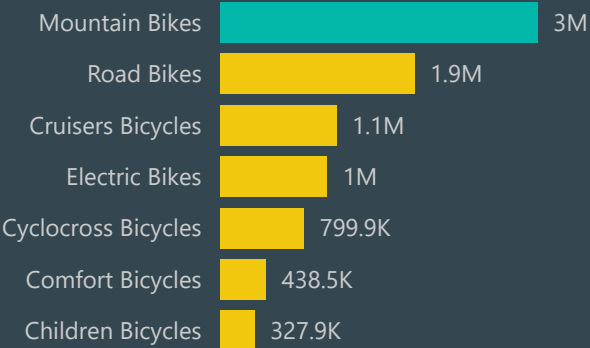
Total Revenue by Sales representative

Sales Representative Performance Comparison

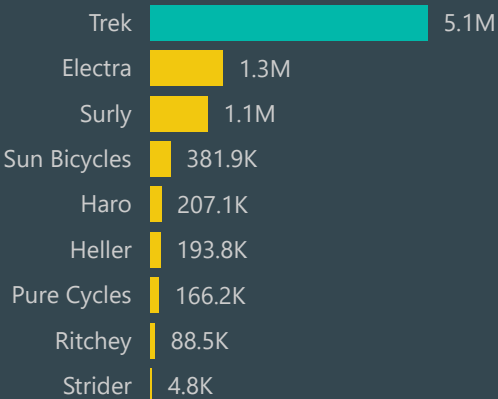


Total Revenue by Category

Drill up ↑ for Category OR Drill down ↓↓ for Products



Total Revenue by Brand



Total Revenue for All Years Over All Months

Drill up ↑ to show (Revenue by Year) Or Drill down ↓↓ for (Revenue by Month)

