

ROAD ACCIDENT ANALYSIS

ROAD SURFACE TYPE

All

Weather_Conditions

All

Total CY Casualties

196K

-11.9%

Total CY ACCIDENTS

144K

-11.7%

CY SERIOUS Casualties

3K

-33.3%

CY SERIOUS Casualties

27K

-16.2%

CY SLIGHT Casualties

166K

-10.6%

CASUALTIES BY VEHICLE TYPE



Agricultural vehicle

399



BIKES

15610



BUSES

6573



CARS

155804



OTHERS

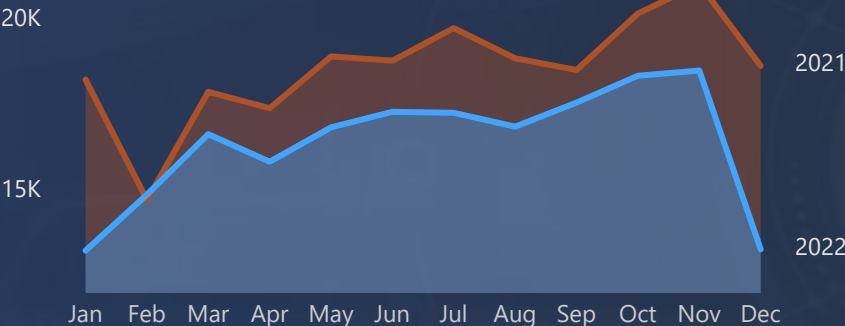
1446



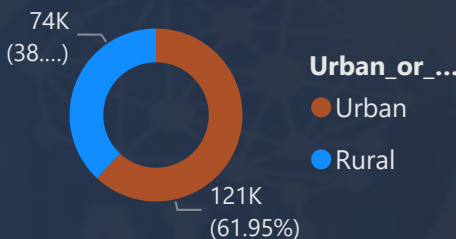
VANS

15905

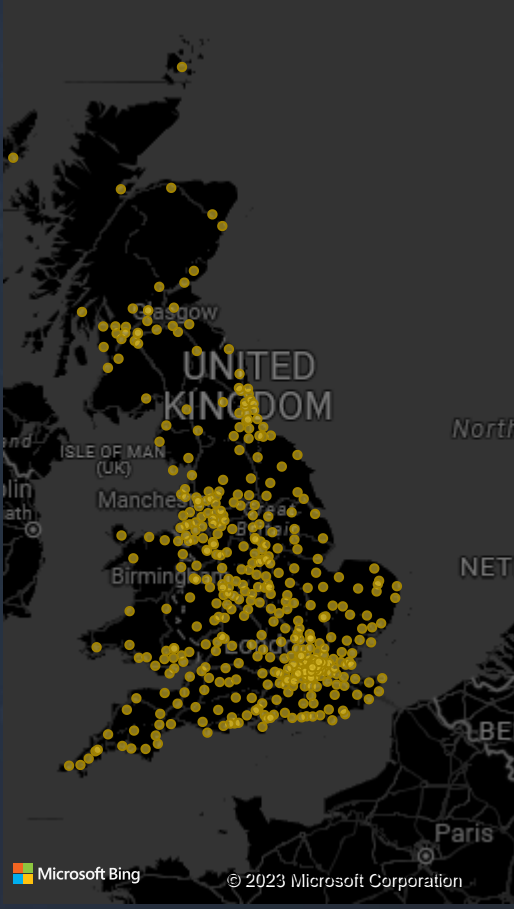
CY CASUALTIES VS PY CASUALTIES MONTH TREND



casualties by Urban/Rural_Area



CASUALTIES BY LOCATION



casualties by Road_Type



casualties by LIGHT conditions

