

Bank Loan Report | Summary



Summary

Overview

Details

State

All



Grade

All



Purpose

house



Total Loan Application

366

MTD

37

MoM

-5.1%

Total Funded Amount

\$4.8M

MTD

\$591.6K

MoM

-18.5%

Total Funded Amount

5.2M

MTD

\$618.9K

MoM

-8.0%

Average Interest Rate

12.4%

MTD

8.8%

MoM

-18.5%

Average DTI

10.7%

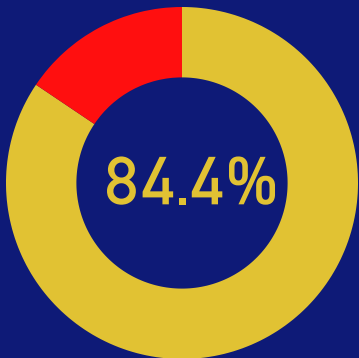
MTD

8.8%

MoM

-18.5%

Good Loan Issued



Good Loan Applications

\$309.0

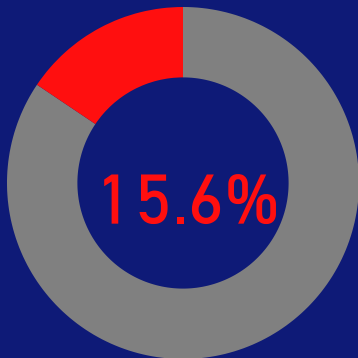
Good Loan Funded Amount

\$4.1M

Good Loan Recieved Amount

\$4.7M

Bad Loan Issued



Bad Loan Applications

\$57.0

Bad Loan Funded Amount

\$725.5K

Bad Loan Recieved Amount

\$457.3K

Loan Status

loan_status	Total Loan Applications	Total Funded Amount	Total Amount Recieved	MTD Funded Amount	MTD Total Amount Recieved	Average Interest Rate	Average DTI
Fully Paid	295	\$37,99,925	4353971	\$4,99,600	\$5,31,287	11.74%	10.43%
Charged Off	57	\$7,25,450	457278	\$36,800	\$19,436	15.33%	11.27%
Current	14	\$2,99,550	374289	\$55,150	\$68,217	13.92%	13.04%
Total	366	\$48,24,925	5185538	\$5,91,550	\$6,18,940	12.38%	10.66%

Bank Loan Report | Overview



Summary

Overview

Details

Select Measure

Total Loan Applicatio...

State

All

Grade

All

Purpose

All

Total Loan Application

38.6K

MTD

4314

MoM

6.9%

Total Funded Amount

\$435.8M

MTD

\$54.0M

MoM

2.7%

Total Funded Amount

473.1M

MTD

\$58.1M

MoM

15.8%

Average Interest Rate

12.0%

MTD

13.7%

MoM

2.7%

Average DTI

13.3%

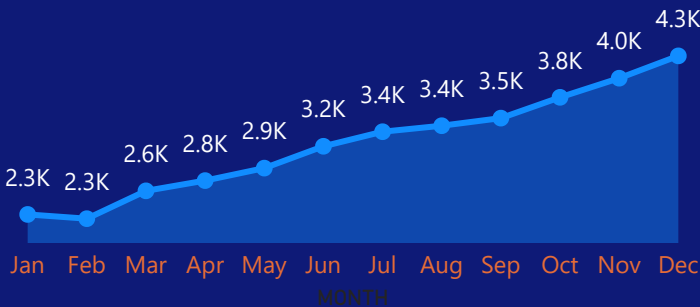
MTD

13.7%

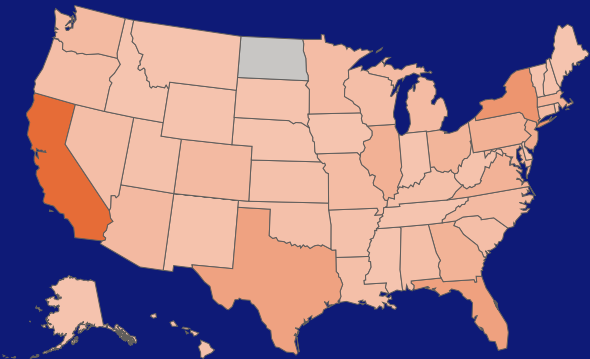
MoM

2.7%

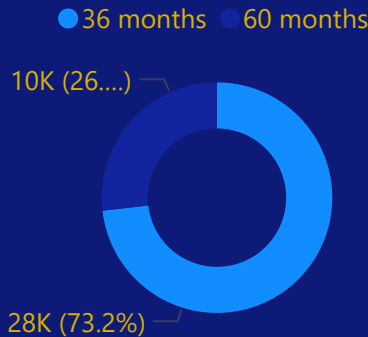
Total Loan Applications by MONTH



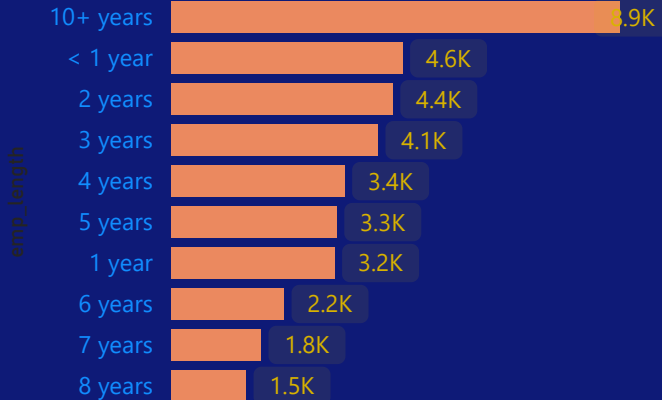
Total Loan Applications by State



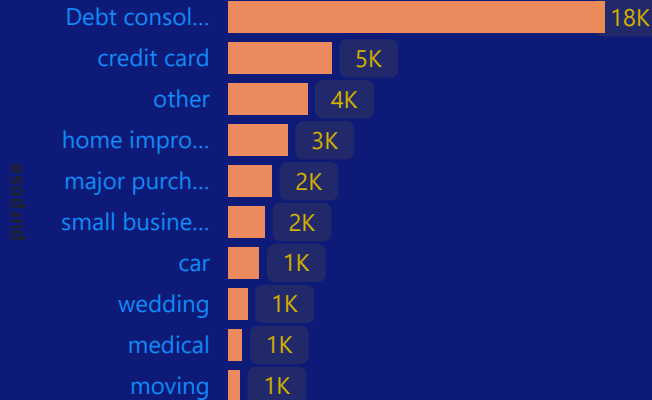
Total Loan Applications by term



Total Loan Applications by emp_length



Total Loan Applications by purpose



Total Loan Applications by Home Ownership





Bank Loan Report | Details

Total Loan Application

38.6K

MTD
4314

MoM
6.9%

Total Funded Amount

\$435.8M

MTD
\$54.0M

MoM
2.7%

Total Funded Amount

473.1M

MTD
\$58.1M

MoM
15.8%

Average Interest Rate

12.0%

MTD
13.7%

MoM
2.7%

Average DTI

13.3%

MTD
13.7%

MoM
2.7%

Summary

Overview

Details

Select Measure

Total Loan Applicatio...

State

All

Grade

All

Purpose

All

id	Purpose	Gome_Ownership	Grade	sub_grade	issue_date	Total Funded Amount	Sum of int_rate	Sum of installment	Total Amount Recieved
242695	vacation	MORTGAGE	B	B5	08 January 2021	\$500	0.11	16.31	580
312505	other	MORTGAGE	B	B2	08 March 2021	\$500	0.10	16.08	579
306018	Debt consolidation	RENT	C	C5	08 March 2021	\$700	0.12	23.35	840
311591	credit card	RENT	A	A1	08 March 2021	\$725	0.07	22.51	777
253227	credit card	RENT	C	C5	08 February 2021	\$750	0.12	25.02	900
244029	Debt consolidation	MORTGAGE	A	A1	08 January 2021	\$800	0.07	24.84	813
159713	educational	RENT	C	C1	07 November 2021	\$900	0.10	29.16	987
262961	home improvement	OWN	A	A5	08 February 2021	\$900	0.09	28.47	947
278066	other	RENT	B	B2	08 March 2021	\$950	0.10	30.55	1082
113179	wedding	MORTGAGE	C	C2	07 August 2021	\$1,000	0.11	32.55	704
184908	Debt consolidation	RENT	B	B4	07 December 2021	\$1,000	0.10	32.10	1171
186499	other	MORTGAGE	A	A1	07 December 2021	\$1,000	0.07	30.94	1111
263677	major purchase	OWN	B	B3	08 February 2021	\$1,000	0.10	32.31	1104
315507	medical	RENT	A	A2	08 March 2021	\$1,000	0.08	31.19	1108
341833	wedding	OWN	A	A1	08 April 2021	\$1,000	0.07	31.05	1118
348522	other	RENT	B	B1	08 May 2021	\$1,000	0.09	32.01	1070
253227	credit card	RENT	C	C5	08 February 2021	\$750	0.12	25.02	900
Total						\$43,57,57,075	4,647.96	1,26,09,065.75	473070933