

Diversity & Inclusion

Department ▼

Age Group ▼

Region Group ▼

All ▼

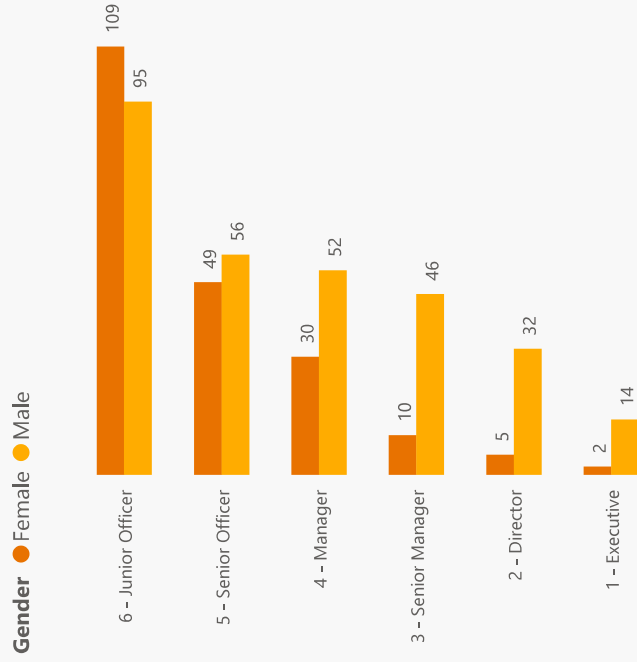
All ▼

All ▼

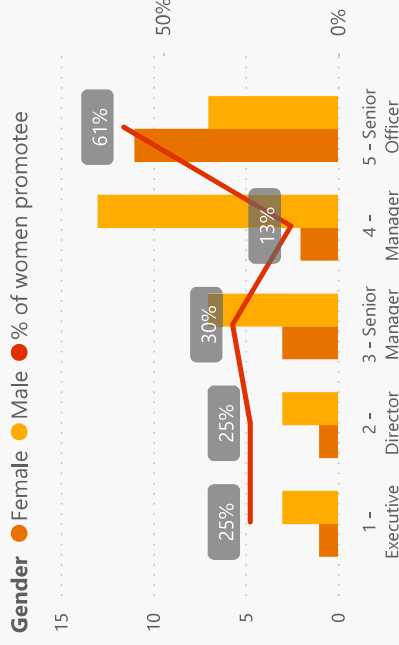
KPI 1 - Hiring History

41% of women hired

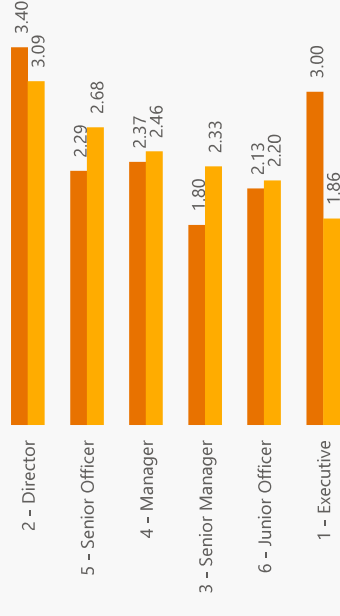
59% of men hired



KPI 2 - Promotion (FY21)



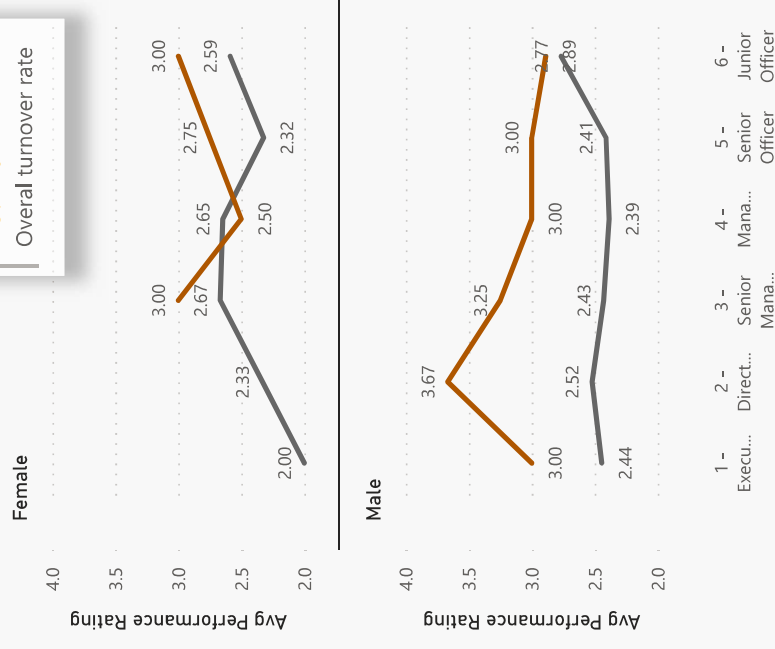
Average time (in years) in job level



KPI 3 - Turnover Rate (FY20)

Left this FY? ● No ● Yes

10.1% Overall turnover rate



Diversity & Inclusion

Department

All



Age Group



All



Region Group



All

KPI 4 - Performance Rating

2.41

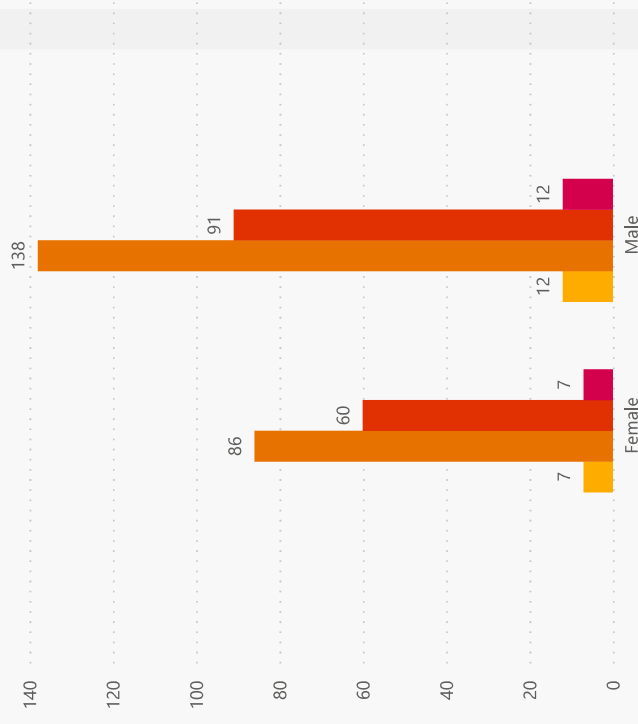
Avg Rating Men

2.42

Avg Rating Women

FY20 Performance...

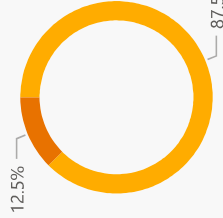
1 2 3 4



KPI 5 - Executive Gender Balance

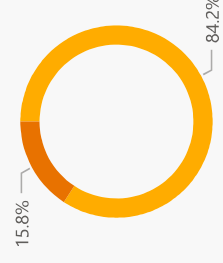
FY 20 Job Level

Gender Male Female



FY 21 Job Level

Gender Male Female



FY 20 Hires

Gender Male



FY 20 Pomotion

Gender Male



KPI 6 - Age Group

223

Employee from 20 to 29 Age Group

