

EMPLOYEE ATTENDANCE INSIGHTS

91.83%

Presence %

10.00%

WFH %

1.10%

SL %

Apr 22

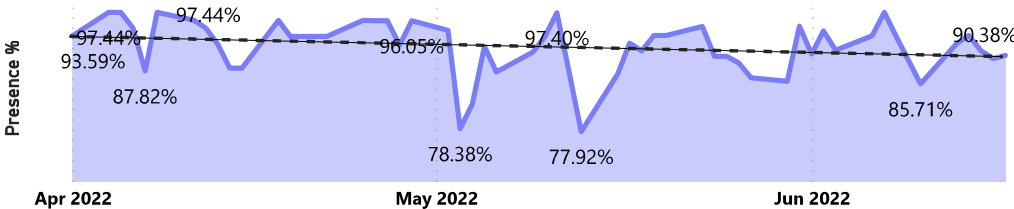
May 22

Jun 22

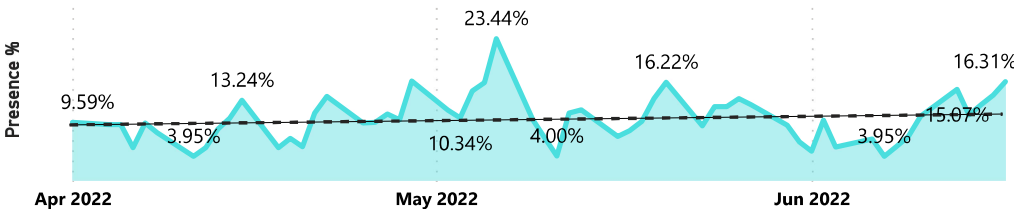
Name	Presence %	WFH %	SL %
Zaiden Wheeler	80.00%	100.00%	0.00%
Xiomara Ruiz	92.86%	1.92%	3.57%
Will Mahoney	94.64%	3.77%	0.00%
Weston Horton	91.07%	1.96%	0.00%
Tucker Austin	94.64%	1.89%	3.57%
Trystan Ortega	72.22%	0.00%	1.85%
Total	91.83%	10.00%	1.10%

Employee Code	01 April 2022	04 April 2022	05 April 2022
Atq -331	HPL	WFH	WFH
Atq -334	P	P	P
Atq -335	P	P	P
Atq -343	P	P	P
Atq -348	P	P	P
Atq -349	P	P	P
Atq -350			
Total	HML	HPL	HPL

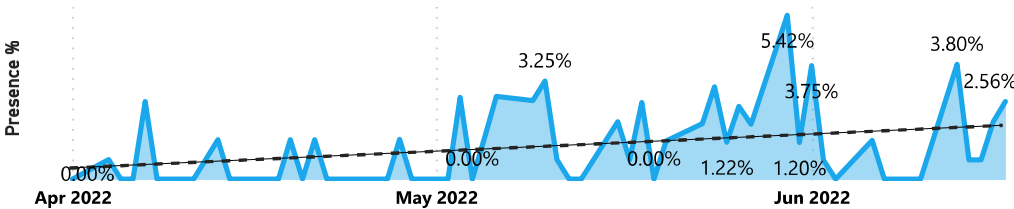
Presence % by Date



WFH % by Date



SL % by Date



Day of Week	Presence %
Mon	93.21%
Tue	93.03%
Wed	92.11%
Thu	90.72%
Fri	90.19%
Total	91.83%

Day of Week	WFH %
Fri	13.01%
Mon	8.77%
Thu	11.51%
Tue	8.11%
Wed	8.43%
Total	10.00%

Day of Week	SL %
Fri	0.70%
Mon	1.62%
Thu	1.05%
Tue	1.22%
Wed	0.93%
Total	1.10%