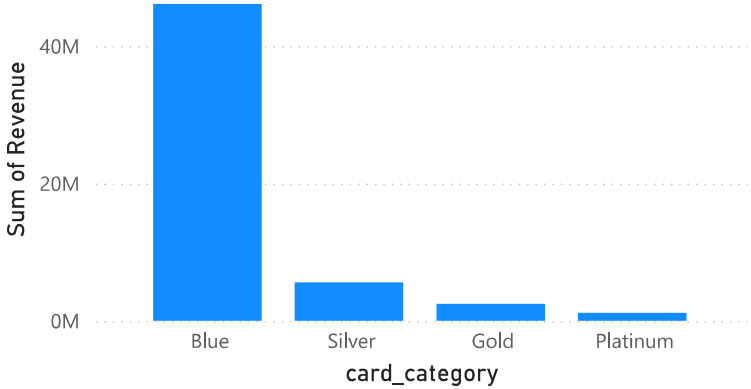




Sum of Revenue by card_category



week_num	Week_num2	Sum of Revenue	Previous_week_Revenue	Current_week_Revenue	wow_revenue
Week-52	52	9,33,134.43	1070439	933134	-12.8%
Week-51	51	10,70,439.10	1026549	1070439	4.3%
Week-50	50	10,26,549.11	980152	1026549	4.7%
Week-49	49	9,80,152.37	1008777	980152	-2.8%
Week-48	48	10,08,776.60	1047120	1008777	-3.7%



Credit Card Transaction Report

week_start_date

All

Revenue

55M

Amount

45M

Total
Interest

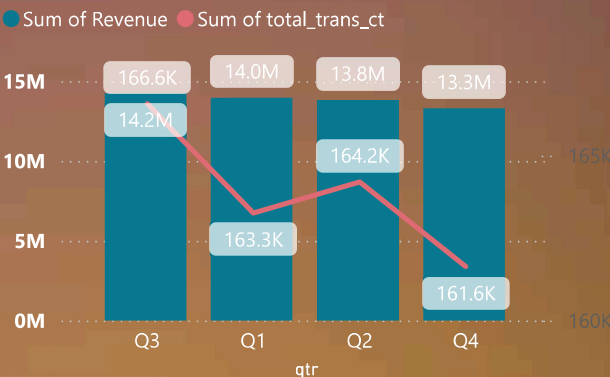
8M

Count

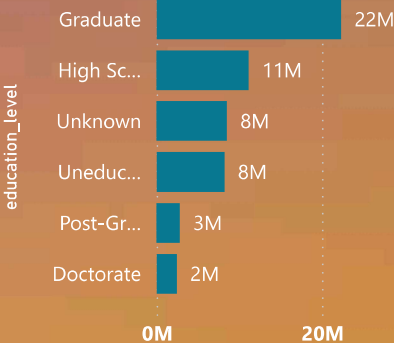
656K

card_category	Sum of Revenue	Sum of total_trans_amt	Sum of interest_earned
Blue	4,61,39,397.74	36957875	64,95,887.74
Silver	55,86,332.28	4586746	8,12,081.28
Gold	24,54,072.16	2024078	3,73,784.16
Platinum	11,35,608.05	953314	1,61,629.05

Qtr Revenue and Total Transaction Count




Sum of Revenue by education_level



Sum of Revenue by card_category



Sum of Revenue by use_chip



Q4 Q3 Q2 Q1

F M

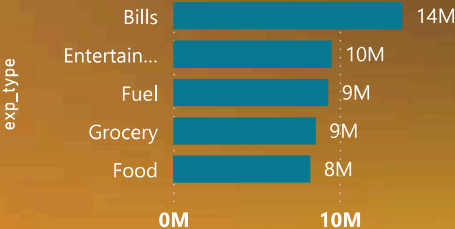
Silver Blue Gold Platinum

Med Low High

Sum of Revenue by customer_job



Sum of Revenue by exp_type



Credit Card Customer Report

Q4

Q3

Q2

Q1

week_start_date

All

Revenue

55M

Amount

45M

Total
Income

576M

CSS

3.19

Med

Low

High

M

F

F

M

Silver

Blue

Gold


Platinum

Revenue by Week



Sum of Revenue by state_cd and gender

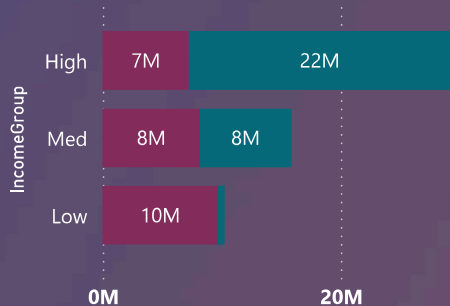
gender ● F ● M



card_category	Sum of Revenue	Sum of income	Sum of interest_earned
Blue	4,61,39,397.74	478817411	64,95,887.74
Gold	24,54,072.16	26457162	3,73,784.16
Platinum	11,35,608.05	12669620	1,61,629.05
Silver	55,86,332.28	57970246	8,12,081.28

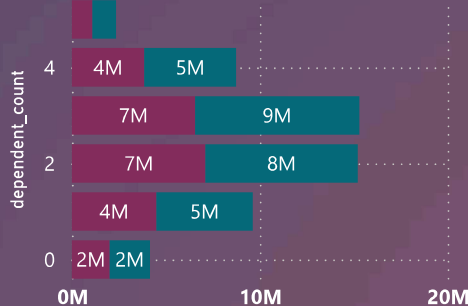
Sum of Revenue by IncomeGroup and gender

gender ● F ● M



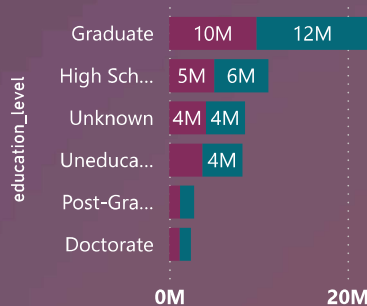
Sum of Revenue by dependent_count and gender

gender ● F ● M



Sum of Revenue by education_level and gender

gender ● F ● M



Sum of Revenue by AgeGroup and gender

gender ● F ● M

