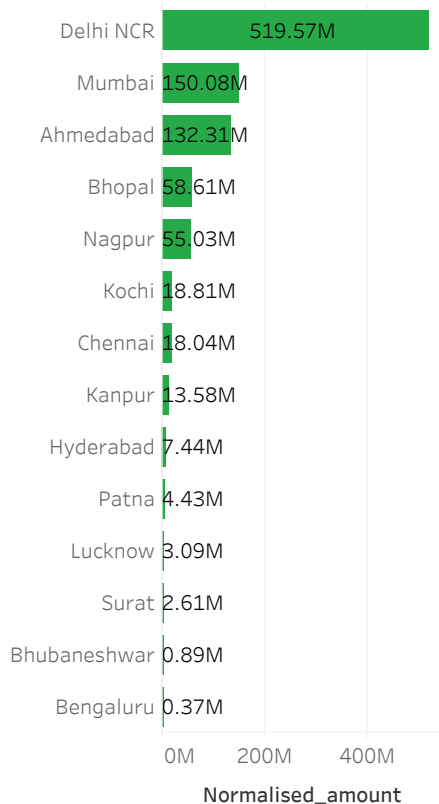


AtliQ Hardware Sales Insights

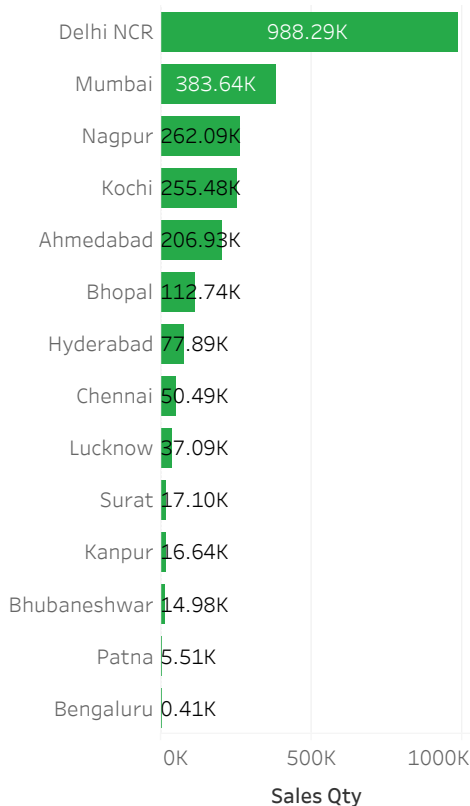
Total Revenue
984.87M

Sales Quantity
2,429,282

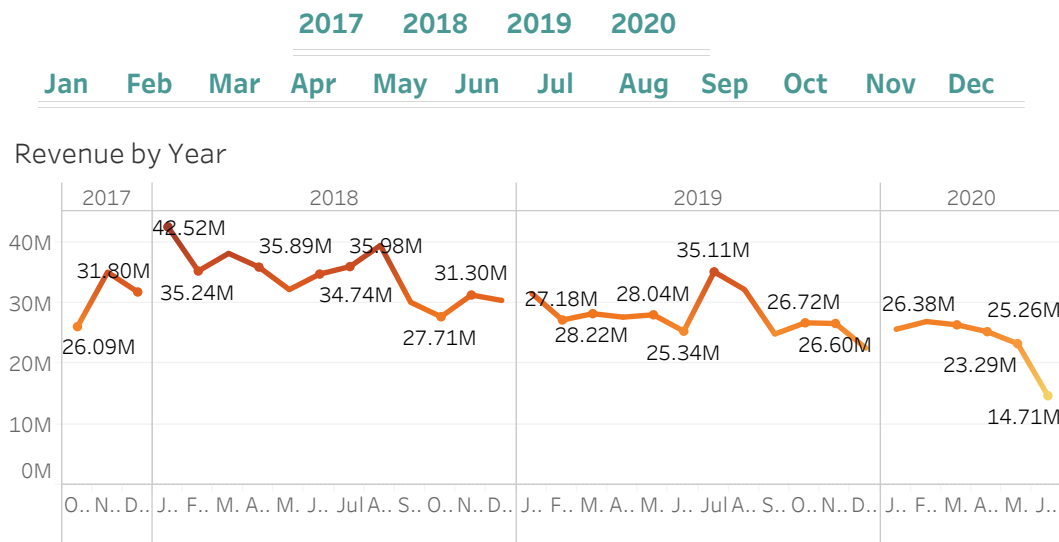
Revenue by Markets



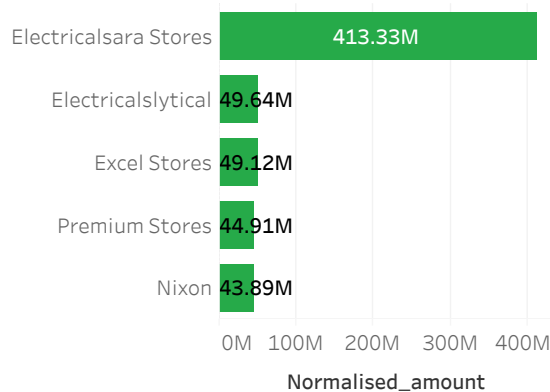
Sales Quantity by Markets



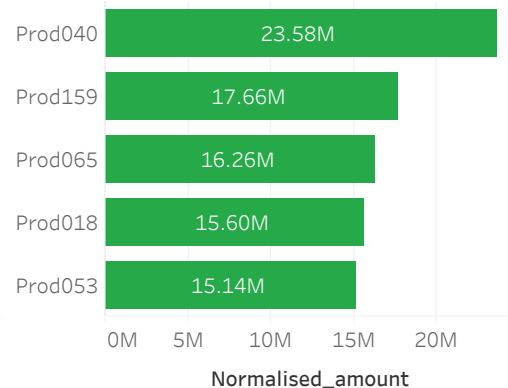
Revenue by Year



Top 5 Customer



Top 5 Products

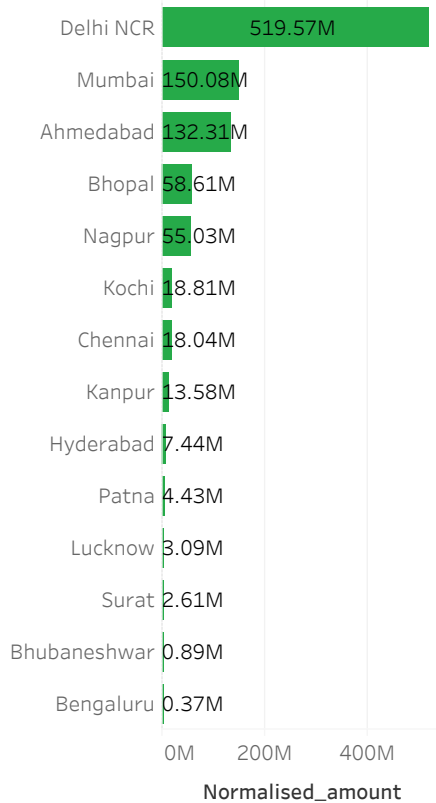


AtliQ Hardware Profit Analysis

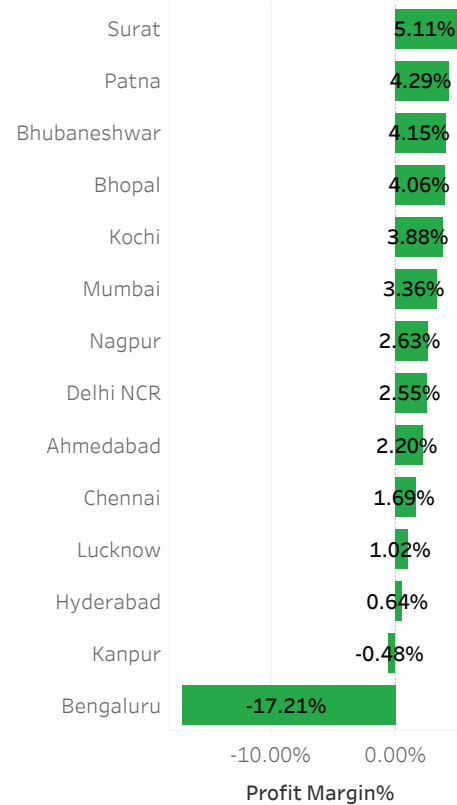
Total Revenue
984.87M

Total Profit
25.74M

Revenue by Markets

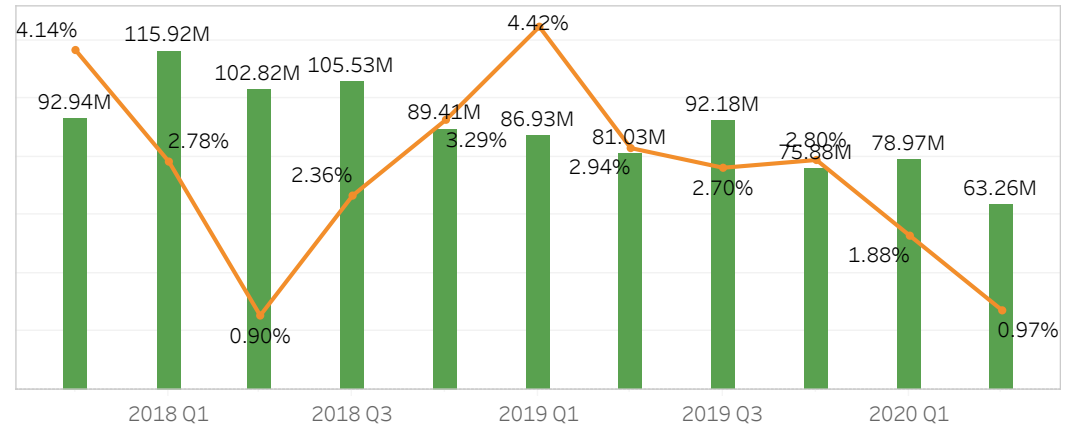


Profit by Markets



2017 2018 2019 2020
Jan Feb Mar Apr May Jun Jul Aug Sep Oct Nov Dec

Profit Trend



Customer table

Custmer Na..	Revenue	Profit	Profit Marg..
Electricalsar..	413,333,588	9,307,899	2.30%
Nixon	43,893,083	1,785,811	4.24%
Electricalslyt..	49,644,189	1,688,260	3.52%
Leader	16,529,970	1,246,643	8.16%
Premium Sto..	44,961,416	1,053,784	4.55%
Control	31,771,997	825,928	2.67%
Electricalsoc..	17,489,935	724,632	4.32%
Excel Stores	49,115,620	679,991	1.40%
Surge Stores	28,648,916	656,033	2.34%
Forward Stor..	21,026,079	560,789	2.74%
Nomad Stores	17,739,351	512,481	2.97%
Surface Stor..	15,242,562	490,679	3.33%
Logic Stores	13,201,366	486,810	3.83%
Modular	17,270,851	451,682	2.67%

E-Commerce

