

# Electric Vehicle Data Analysis



Total Vehicles  
**150,422**



Avg Electric Range  
**67.83 Miles**



Total BEV Vehicles  
**116,750**  
% of Total: 77.61%

Total PHEV Vehicles  
**33,672**  
% of Total: 22.39%

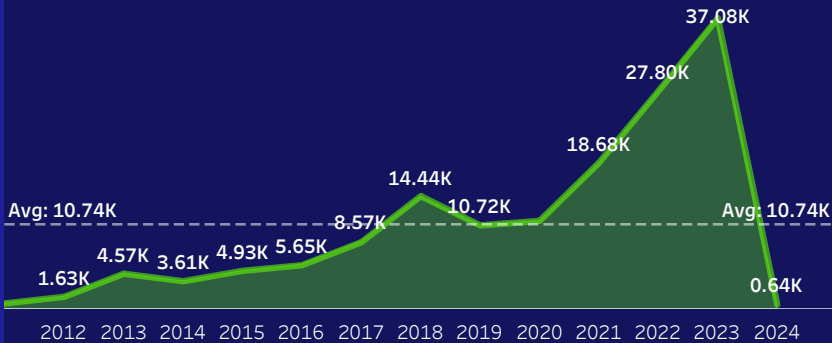
EV Types  
All

State  
All

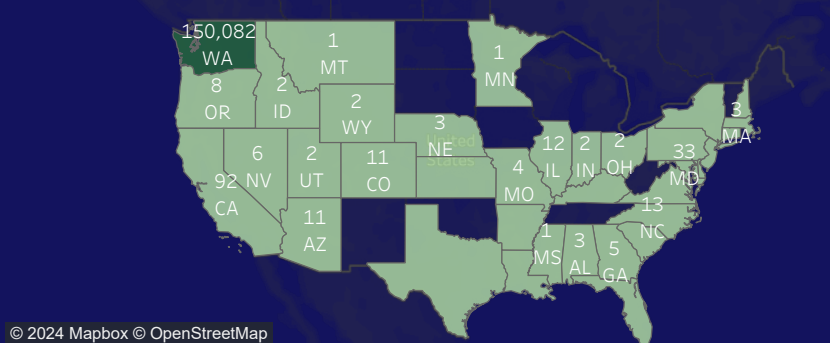
CAFV Eligibility  
All

Model  
All

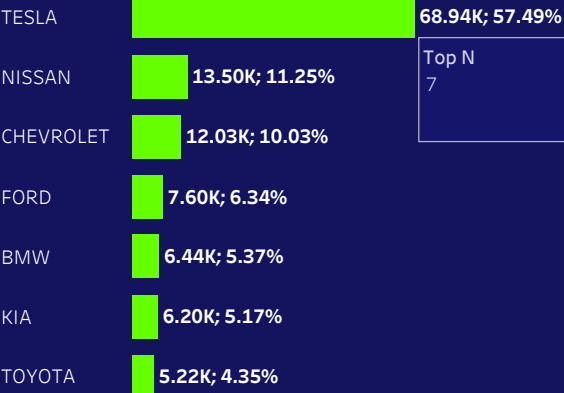
Total Vehicle by Model Year



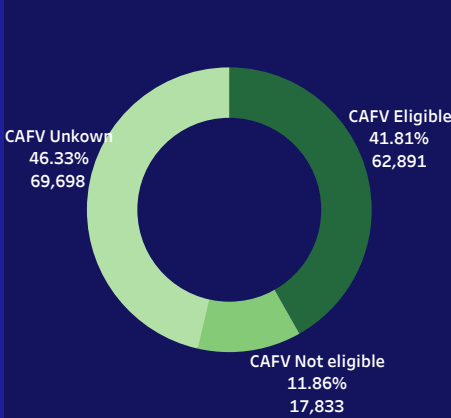
Total Vehicles by State



Top 7 Make by Total Vehicles



Total Vehicles by CAFV Eligibility



Total Vehicles by Model

Model	Make	EV Ty..	Total Vehi..	% of Total
MODEL Y	TESLA	BEV	28,502	18.95%
MODEL 3	TESLA	BEV	27,709	18.42%
LEAF	NISSAN	BEV	13,187	8.77%
MODEL S	TESLA	BEV	7,611	5.06%
BOLT EV	CHEVROLET	BEV	5,733	3.81%
MODEL X	TESLA	BEV	5,114	3.40%
VOLT	CHEVROLET	PHEV	4,890	3.25%
ID.4	VOLKSWAGEN	BEV	2,999	1.99%
NIRO	KIA	BEV	1,854	1.23%
		PHEV	1,022	0.68%
PACIFICA	CHRYSLER	PHEV	2,642	1.76%
WRANGLER	JEEP	PHEV	2,629	1.75%
MUSTANG MA..	FORD	BEV	2,619	1.74%
PRIUS PRIME	TOYOTA	PHEV	2,527	1.68%
XE	BMW	PHEV	2,068	1.37%

