

HIGHLIGHTS

Greatest Margin of Win (BY Wickets)


TEAM 1	TEAM 2	WINNER	MARGIN	Year
Royals	RCB	RCB	10 wickets	2021

Greatest Margin of Win (BY RUN)

TEAM 1	TEAM 2	WINNER	MARGIN	Year
RCB	Royals	RCB	112 runs	2023
Super Kings	Capitals	Super Kings	91 runs	2022

Greatest Margin of Win (BY Wickets)

PLAYER'S	4's	6's	TEAM INNINGS
ShubmanGill	186	56	50
FafduPlessis	169	72	46
JosButtler	152	72	38



10
TOTAL TEAMS

206
TOTAL MATCH PLAYED

Super Kings
MOST WINNING TEAM





HOME

STATS

POINTS TABLE

TOP PICKS

IPL STATS



BATTING RECORDS



BOWLING RECORDS



ALL ROUNDER



QUALIFYING TEAM



ORANGE CAP



PURPLE CAP



2024 WINNER PREDICT

[HOME](#)[STATS](#)[POINTS TABLE](#)[TOP PICKS](#)

TOP RUN GETTERS

[TOP 10 Bat](#)[AVERAGE](#)[STRIK RATE](#)[BOUNDARY](#)

FAF Du Plessis CSK

Runs	Matches	Avg	Sr
1831	46	43.60	140.85
Hs	50's	100's	
96	17	0	

PLAYER	TEAM	RUNS	HS	AVG	BF	SR	100	50's	4s	6s
FafduPlessis	Super Kings	1831	96	43.60	1300	140.85	0	17	169	72
RuturajGaikwad	Super Kings	1593	101	37.93	1157	137.68	1	11	143	67
JosButtler	Royals	1509	124	41.92	1027	146.93	5	8	152	72
SanjuSamson	Royals	1304	119	32.60	902	144.57	1	7	113	67
GlennMaxwell	RCB	1214	78	34.69	752	161.44	0	12	108	67
ViratKohli	RCB	1385	101	33.78	1090	127.06	2	11	140	33
KLRahul	Punjab Kings	1516	103	50.53	1148	132.06	2	12	121	64
SuryakumarYadav	Mumbai	1225	103	35.00	763	160.55	1	10	128	54
ShubmanGill	KKR	1851	129	40.24	1331	139.07	3	11	186	56
ShikharDhawan	Capitals	1392	99	39.77	1081	128.77	0	9	156	40

[HOME](#)[STATS](#)[POINTS TABLE](#)[TOP PICKS](#)

BATTING AVERAGE

[TOP 10 Bat](#)[AVERAGE](#)[STRICK RATE](#)[BOUNDARY](#)

Vivrant Sharma SRH

Runs	Matches	Avg	Sr
69	1	69.00	17
Hs		50's	
69		1	

PLAYER	RUNS	HS	AVG	BF	SR	100	50's	4s	6s
VivrantSharma	69	69	69.00	47	146.81	0	1	9	2
SaurabhTiwary	115	50	57.50	97	118.56	0	1	10	2
KLRahul	1516	103	50.53	1148	132.06	2	12	121	64
CameronGreen	452	100	50.22	282	160.28	1	2	40	22
RinkuSingh	648	67	49.85	434	149.31	0	4	48	36
HeinrichKlaasen	448	104	49.78	253	177.08	1	2	32	25
ChrisLynn	49	49	49.00	35	140.00	0	0	4	3
DevonConway	924	92	48.63	654	141.28	0	9	99	30
SaiSudharsan	507	96	46.09	370	137.03	0	4	47	15
FafduPlessis	1831	96	43.60	1300	140.85	0	17	169	72



STRICK RATE

TOP 10 Bat

AVERAGE

STRICK RATE

BOUNDARY



Tim David MI

Runs	Matches	Sr
418	24	25.63
Sr	Hs	
106.72	46	

PLAYER	RUNS	HS	AVG	BF	SR	100	50's	4's	6's
TimDavid	418	46	27.87	235	106.72	0	0	24	31
RashidKhan	304	79	20.27	172	106.05	0	1	20	24
PatCummins	156	66	22.29	80	117.00	0	2	10	14
MohammadNabi	34	17	11.33	20	102.00	0	0	3	2
MarkWood	11	10	11.00	5	132.00	0	0	1	1
KrishnappaGowtham	60	23	15.00	35	102.86	0	0	2	5
HeinrichKlaasen	448	104	49.78	253	106.25	1	2	32	25
DhruvJurel	152	34	21.71	88	103.64	0	0	11	9
DavidWiese	21	12	21.00	11	114.55	0	0	0	3
AkashDeep	17	17	8.50	10	102.00	0	0	2	1



BOUNDARY %

TOP 10 Bat

AVERAGE

STRICK RATE

BOUNDARY



Akash Deep RCB

Runs	Matches	AVG
17	2	8.50
Sr	Hs	
170.00	17	

PLAYER	RUNS	HS	AVG	BF	SR	Boundary %	100	50's	4's	6's
AkashDeep	17	17	8.50	10	170.00	100.00%	0	0	2	1
DavidWiese	21	12	21.00	11	190.91	100.00%	0	0	0	3
MarkWood	11	10	11.00	5	220.00	100.00%	0	0	1	1
PatCummins	156	66	22.29	80	195.00	100.00%	0	2	10	14
RashidKhan	304	79	20.27	172	176.74	100.00%	0	1	20	24



TOP WICKET TAKER



MOHAMMED SHAMI GT

Wicket	Matches	Econ	Maidens
67	47	7.92	3
	BBI 4/53	Avg 2/0	

Top Wicket Taker

Average

Economy Rate

Most Dot Balls

PLAYER	OV	RUNS	WKTS	AVG	ECON	SR
MohammedShami	178	1405	67	20.97	7.88	15.98
YuzvendraChahal	174	1333	66	20.20	7.68	15.77
HarshalPatel	156	1323	65	20.35	8.50	14.37
RashidKhan	183	1317	63	20.90	7.22	17.38
AveshKhan	133	1115	47	23.72	8.36	17.03
ArshdeepSingh	141	1220	45	27.11	8.63	18.84
KagisoRabada	124	1069	45	23.76	8.62	16.53
VarunChakravarthyy	159	1209	44	27.48	7.58	21.74
ShardulThakur	128	1220	43	28.37	9.54	17.85
TrentBoult	151	1210	42	28.81	8.02	21.54



BEST BOWLING AVERAGE

1



AIDEN MARKRAM SRH

Wicket	Matches	Econ	Maidens
2	12	8.58	0
BBI		4w/5w	
1/36		0/0	

[Top Wicket Taker](#)[Average](#)[Economy Rate](#)[Most Dot Balls](#)

PLAYER	TEAM	OV	RUNS	AVG	WKTS	ECON	SR
AidenMarkram	Punjab Kings	18	157	78.50	2	8.67	54.30
DeepakHooda	Punjab Kings	21	187	62.33	3	8.90	42.00
FabianAllen	Punjab Kings	15	136	68.00	2	9.07	45.00
HrithikShokeen	Mumbai	34	314	62.80	5	9.24	40.80
JayantYadav	Mumbai	21	156	78.00	2	7.43	63.00
JofraArcher	Mumbai	20	190	95.00	2	9.50	60.00
MahipalLomror	Royals	11	82	82.00	1	7.45	66.00
MayankDagar	Sunrisers	11	83	83.00	1	7.55	66.00
RiyanParag	Royals	10	132	66.00	2	13.07	30.30
ShreyasGopal	Royals	10	118	118.00	1	11.80	60.00



BEST BOWLING ECONOMY

1



ARSHAD KHAN MI

Wicket	Matches	Econ	Maidens
5	6	13.66	0
BBI		4w/5w	
3/48		0/0	

Top Wicket Taker

Average

Economy Rate

Most Dot Balls

PLAYER	OV	RUNS	WKTS	AVG	ECON	SR	BBI
ArshadKhan	14	190	5	38.00	13.87	16.44	-
BenStokes	2	30	0	0.00	15.00	0.00	12/0
DarylMitchell	2	27	0	0.00	13.50	0.00	7/0
DewaldBrevis	0	8	1	8.00	26.67	1.80	8/1
DuanJansen	4	53	1	53.00	13.25	24.00	53/1
GurnoorBrar	3	42	0	0.00	14.00	0.00	42/0
KamleshNagarkoti	4	54	0	0.00	13.50	0.00	25/0
KulwantKhejroliya	4	64	2	32.00	15.24	12.60	-
MohitRathee	2	29	0	0.00	14.50	0.00	29/0
YashasviJaiswal	0	6	0	0.00	60.00	0.00	6/0

[HOME](#)[STATS](#)[POINTS TABLE](#)[TOP PICKS](#)

MOST DOT BALLS



SHREYAS IYER KKR

Wicket	Matches	Econ	Maidens
0	1	7.00	0
	BBI	Dot	
	0/7	4	

[Top Wicket Taker](#)[Average](#)[Economy Rate](#)[Most Dot Balls](#)

PLAYER	OV	RUNS	WKTS	DOT %	SR	BBI	AVG	ECON
ShreyasIyer	1	7	0	66.67%	0.00	7/0	0.00	7.00
ImranTahir	4	16	2	58.33%	12.00	16/2	8.00	4.00
ReeceTopley	2	14	1	58.33%	12.00	14/1	14.00	7.00
DewaldBrevis	0	8	1	55.56%	1.80	8/1	8.00	16.00
SimarjeetSingh	18	138	4	52.78%	27.00	-	34.50	49.41



Back

ALL ROUNDER



Andre Russell



Rashid Khan

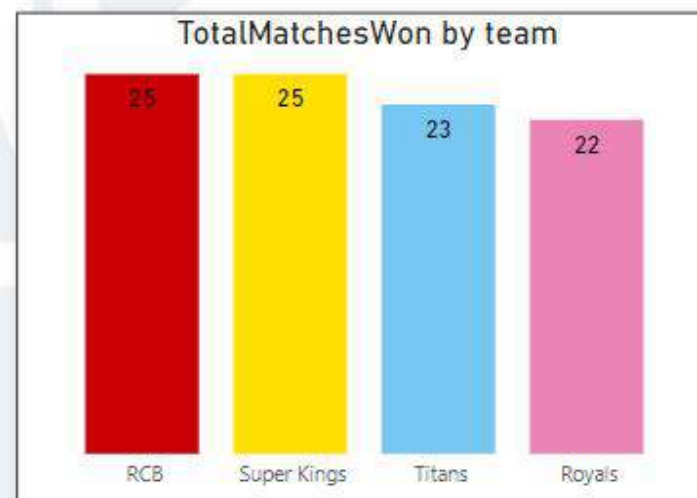


Ravindra Jadeja

QUALIFYING TEAM

[← Back](#)

# TEAM	PLAYED	WON	RANK
RCB	45	25	1
Royals	45	22	1
Super Kings	45	25	1
Titans	33	23	6



Most Runs

[2021](#)
[2022](#)
[2023](#)
[Predict 2024](#)

1

 **ORANGE CAP**
**RUTURAJ
GAIKWAD**

**RUNS
635**


2

**FAF DU
PLESSIS**

**RUNS
633**


3

**KL
RAHUL**

**RUNS
626**


PLAYER	RUNS	HS	AVG	S/R	100	50's	4s	6s
RuturajGaikwad	635	101	45.36	136.27	1	4	64	23
FafduPlessis	633	95	45.21	138.21	0	6	60	23
KL Rahul	626	98	62.60	138.80	0	6	48	30
ShikharDhawan	559	92	39.93	125.62	0	3	60	16
GlennMaxwell	513	78	42.75	144.10	0	6	48	21

Most Runs

1

 **ORANGE CAP**
**JOS
BUTTLER**

RUNS
863


2

**KL
RAHUL**

RUNS
616


3

**QUINTON
DEKOCK**

RUNS
508


PLAYER	RUNS	HS	AVG	S/R	100	50's	4s	6s
JosButtler	863	116	57.53	149.05	4	4	83	45
KLRahul	616	103	51.33	135.38	2	4	45	30
QuintondeKock	508	140	36.29	148.97	1	3	47	23
HardikPandya	487	87	44.27	131.27	0	4	49	12
ShubmanGill	483	96	34.50	132.33	0	4	51	11

[← Back](#)

Most Runs

[2021](#)
[2022](#)
[2023](#)
[Predict 2024](#)

1



ORANGE CAP

SHUBMAN
GILL



RUNS
890



2

FAF DU
PLESSIS



RUNS
730



3

DEVON
CONWAY



RUNS
672



PLAYER	RUNS	HS	AVG	S/R	100	50's	4s	6s
ShubmanGill	890	129	59.33	157.80	3	4	85	33
FafduPlessis	730	84	56.15	153.68	0	8	60	36
DevonConway	672	92	51.69	139.71	0	6	77	18
ViratKohli	639	101	53.25	139.82	2	6	65	16
YashasviJaiswal	625	124	48.08	163.61	1	5	82	26



Predicted Runs

1

VIRAT KOHLI

RCB

ORANGE CAP

2

DAVID WARNER

DC

3

NICOLAS POORAN

LSG

Run Predict



Run Predict



Run Predict



Most Wickets

1

PURPLE CAP

**HARSHAL
PATEL**



RUNS

32



2

**AVESH
KHAN**



RUNS

21



3

**JASPRIT
BUMRAH**



RUNS

21



PLAYER	OVERS	RUNS	WKTS	AVG	ECON	SR
HarshalPatel	56	459	32	14.34	8.17	10.54
AveshKhan	57	416	21	19.81	7.30	16.29
JaspritBumrah	55	410	21	19.52	7.45	15.71
ShardulThakur	60	527	21	25.10	8.86	17.00
MohammedShami	52	395	19	20.79	7.54	16.55

Most Wickets

1


PURPLE CAP
**YUZVENDRA
CHahal**

RUNS
27


2

**WANINDU
HASARANGA**

RUNS
26


3

**KAGISO
RABADA**

RUNS
23


PLAYER	OVERS	RUNS	WKTS	AVG	ECON	SR
YuzvendraChahal	68	527	27	19.52	7.75	15.11
WaninduHasaranga	57	430	26	16.54	7.54	13.15
KagisoRabada	48	406	23	17.65	8.46	12.52
UmranMalik	49	444	22	20.18	9.04	13.39
KuldeepYadav	49	419	21	19.95	8.48	14.11


[Back](#)
[2021](#)
[2022](#)
[2023](#)
[Predict 2024](#)

Most Wickets

1



PURPLE CAP

MOHAMMED
SHAMI



RUNS

28



2

MOHIT
SHARMA



RUNS

27



3

RASHID
KHAN



RUNS

27



PLAYER	OVERS	RUNS	WKTS	AVG	ECON	SR
MohammedShami	65	522	28	18.64	8.03	13.93
MohitSharma	44	361	27	13.37	8.26	9.71
RashidKhan	67	552	27	20.44	8.24	14.89
PiyushChawla	61	495	22	22.50	8.11	16.64
TusharDeshpande	56	563	21	26.81	10.14	15.86



Most Wickets 2024

1



PURPLE CAP

MOHAMMED
SHAMI



GT



2

RASHID
KHAN



GT



3

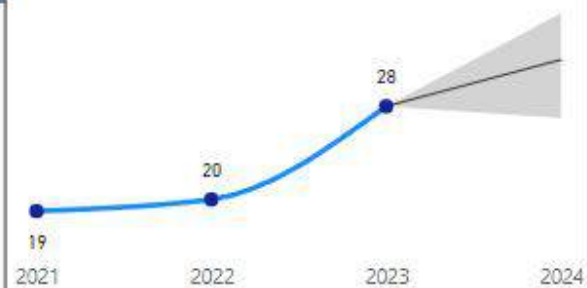
YUZVENDRA
CHahal



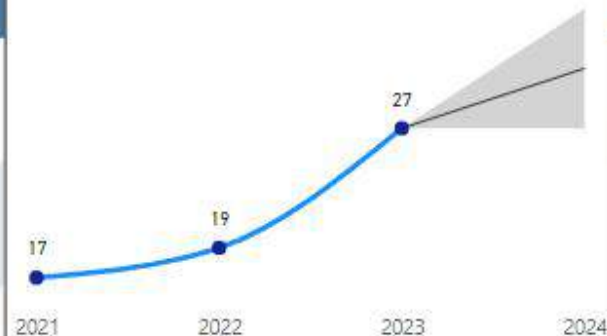
RR



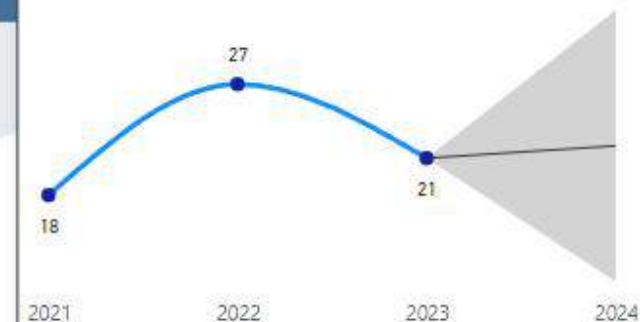
Run Predict



Run Predict



Run Predict





WINNER / RUNNER UP

WINNER



CHENNAI SUPER KINGS

RUNNER UP



ROYAL CHALLENGERS BENGALURU

TOP PICKS

[← Back](#)

Team Performance

25.63

Batting Avg

134.82

Batting S/R

14.70

Avg Ball Faced

20.36

Bowling S/R

28.44





Bowling Avg

8.45

Economy

37.42%

Dot ball's

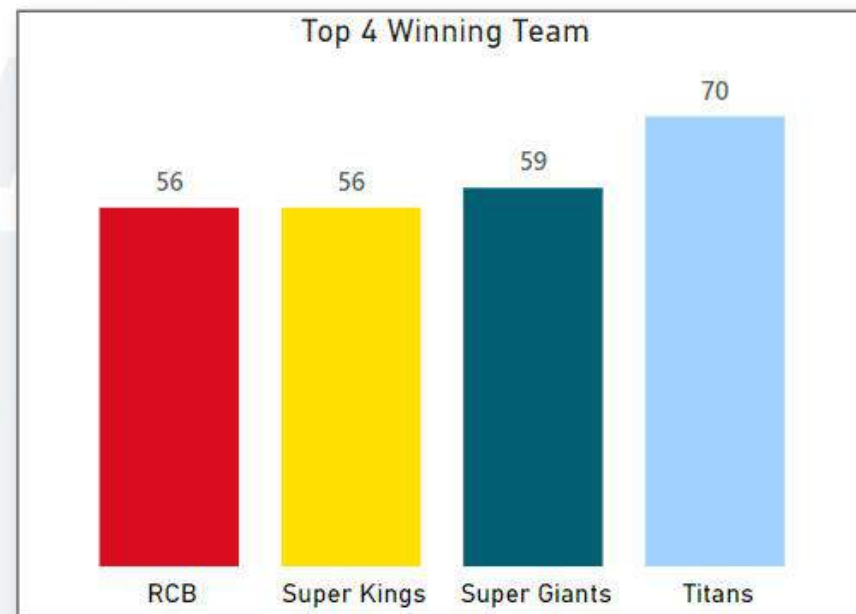
name	IMAGES	Team	Batting Style	Bowling Style	Playing Role	Batting Avg	Batting S/R	Economy	Bowling Avg	Batting Order
ShubmanGill		KKR	Right hand Bat	Right arm Offbreak	Opening Batter	40.24	139.07			1
FafduPlessis		Super Kings	Right hand Bat	Legbreak	Middle order Batter	43.60	140.85			2
ViratKohli		RCB	Right hand Bat	Right arm Medium	Top order Batter	33.78	127.06			3
GlennMaxwell		RCB	Right hand Bat	Right arm	Batting	34.69	161.44	7.91	32.83	5



MOST WINING TEAM

[TOP 4 TEAM](#)
[Chasing Target Win](#)

TEAM	Matches	WON	WIN %
RCB	45	25	55.56
Super Giants	29	17	58.62
Super Kings	45	25	55.56
Titans	33	23	69.70




[Back](#)


MOST CHASING TARGET WINS

[TOP 4 TEAM](#)
[Chasing Target Win](#)


TEAM	MATCHES	RANK BY MATCH
Super Giants	29	7
Titans	33	6
Sunrisers	41	5
Punjab Kings	42	4
Capitals	43	3
Mumbai	44	2
KKR	45	1
RCB	45	1
Royals	45	1
Super Kings	45	1

Chasing Targets Team



POINTS TABLE

 BackSEASON
2022

IMAGE	TEAM	P	W	L	PTS
	Capitals	29	7	22	14
	KKR	35	6	29	12
	Mumbai	39	4	35	8
	Punjab Kings	38	7	31	14
	RCB	30	9	21	18
	Royals	33	10	23	20
	Sunrisers	35	6	29	12