



Product_brand	Total Transactions	Total Profit	Profit Margin	Return Rate
Hermanos	5525	22,647.43	0.59	0.01
Tell Tale	5224	20,111.16	0.58	0.01
Ebony	5104	19,619.53	0.60	0.01
Tri-State	4936	19,215.41	0.59	0.01
High Top	4750	18,698.67	0.60	0.01
Nationeel	4410	18,471.69	0.60	0.01
Fast	4185	16,600.21	0.61	0.01
Fort West	4163	16,025.17	0.60	0.01
Horatio	4050	16,763.47	0.58	0.01
Best Choice	3988	17,056.68	0.61	0.01
Red Wing	3963	16,131.33	0.59	0.01
Big Time	3961	16,207.50	0.60	0.01
Sunset	3895	13,857.25	0.60	0.01
Carrington	3770	14,364.44	0.60	0.01
High Quality	3639	16,284.99	0.60	0.01
BBB Best	3567	13,029.63	0.62	0.01
Cormorant	3546	14,872.41	0.61	0.01
PigTail	3521	11,737.14	0.61	0.01
Golden	3461	12,917.53	0.59	0.01
Imagine	3439	14,373.71	0.61	0.01
Denny	3409	14,882.53	0.58	0.01
Super	3404	12,985.46	0.61	0.01
Landslide	3337	10,652.81	0.59	0.01
Plato	3336	12,510.77	0.64	0.01
CDR	3054	11,965.57	0.59	0.01
Just Right	2677	9,722.83	0.59	0.01
Better	2656	8,577.24	0.61	0.01
Pleasant	2535	9,990.03	0.60	0.01
Blue Label	2453	9,839.29	0.59	0.01
Carlson	2447	10,004.36	0.61	0.01
Total	180823	702,790.46	0.60	0.01

View Product Details



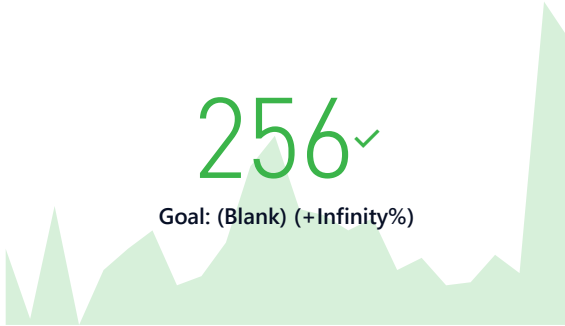
Current Month Transactions



Current Month Profit

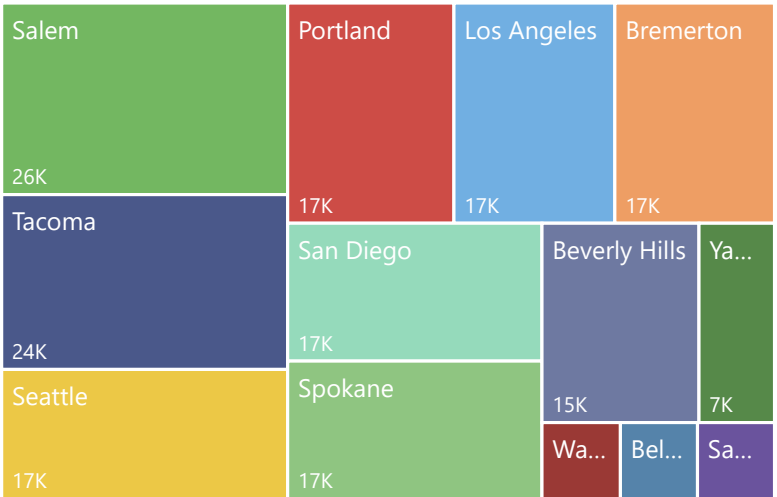
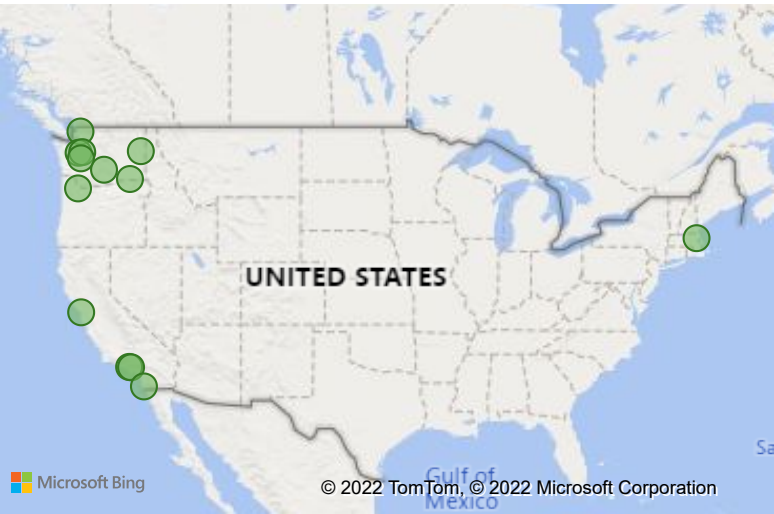


Current Month Returns

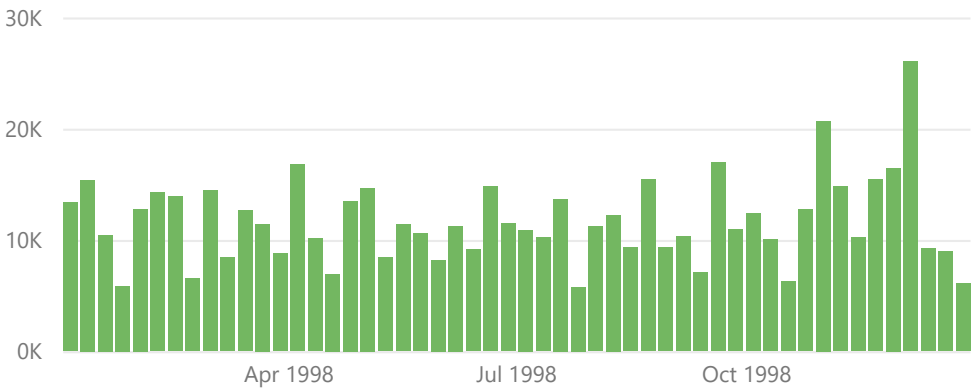


Country/Regi...

- Select all
- Canada
- Mexico
- USA



Weekly Revenue Trending



Revenue vs. Target

