

# Pizza Sales Dashboard



Jan/2015  
-Dec/2015

pizza category

All

1/1/2015

12/31/2015



Home



Worest/Best



817.9K  
Total Revenue



38.31  
Avg Order Value



49.6K  
Total Pizzas Sold

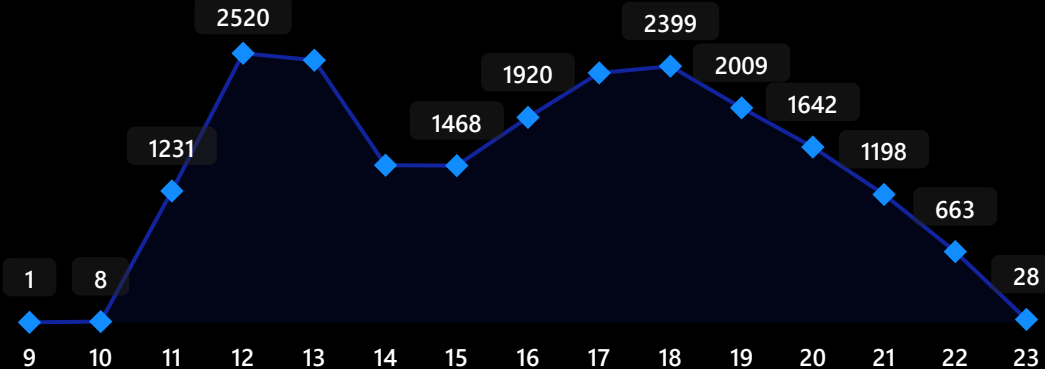


21.4K  
Total Orders

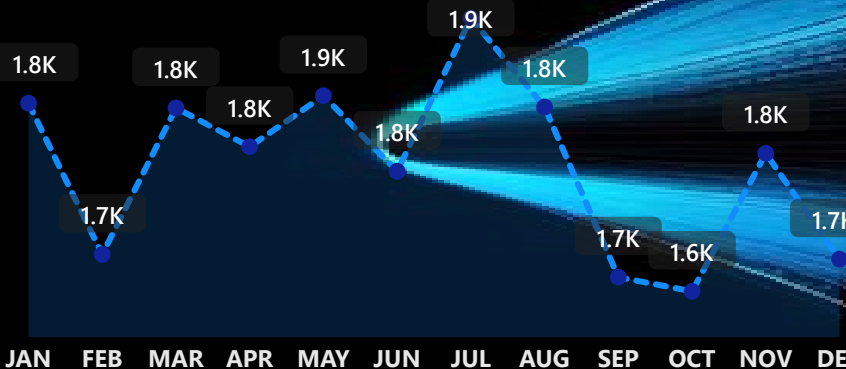


2.32  
Avg Pizzas orders

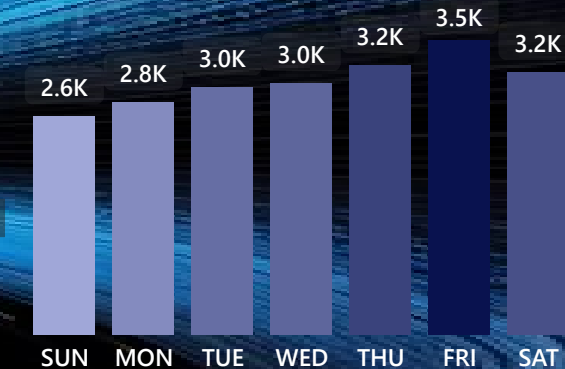
Total Orders by Hour



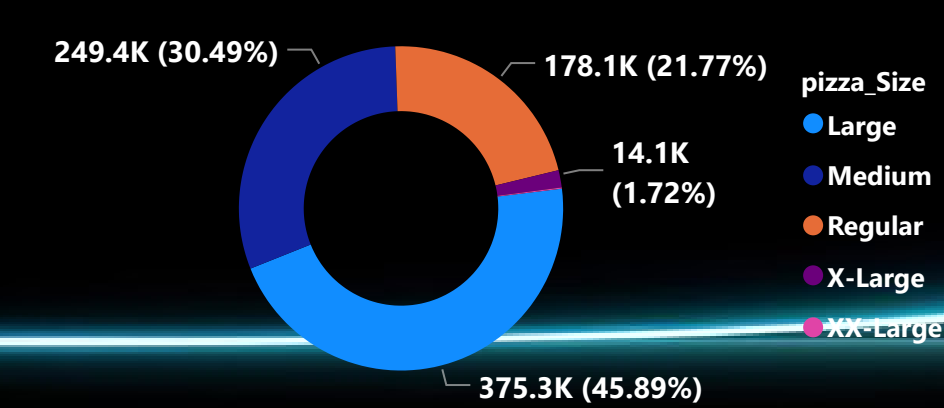
Total Orders by months



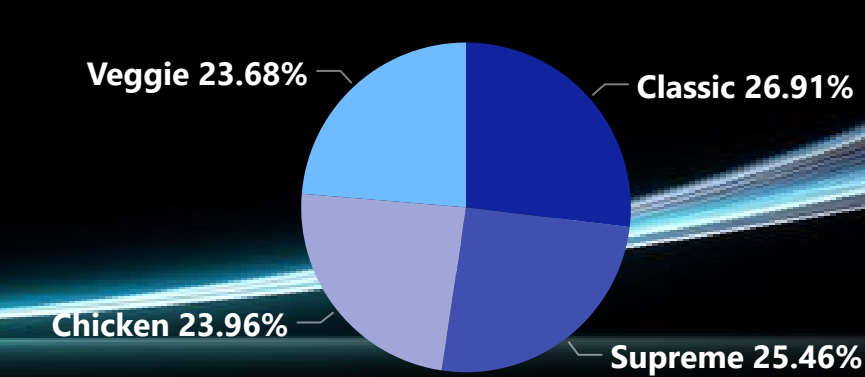
Total Orders by each Day



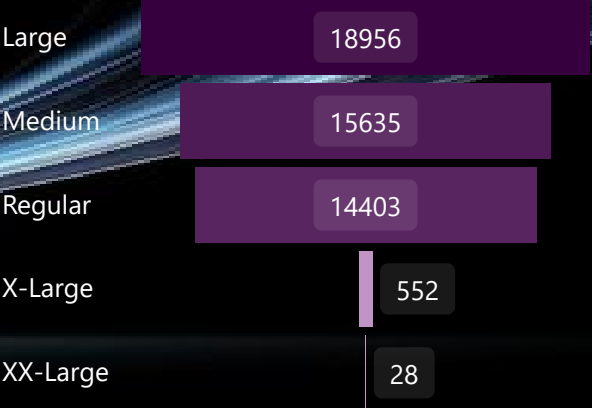
Total Revenue by pizza Size



Total Revenue by pizza category



Total Pizzas Sold by pizza\_Size



# Pizza Sales Dashboard



Jan/2015  
-Dec/2015

pizza category

All

1/1/2015

12/31/2015



Home



Worest/Best



817.9K  
Total Revenue



38.31  
Avg Order Value



49.6K  
Total Pizzas Sold



21.4K  
Total Orders




2.32  
Avg Pizzas orders

## Top 5 Pizza by Revenue

## Top 5 Pizzas by Quantity

## Top 5 pizza by Ordera



## Bottom 5 Pizza by Revenue

## Bottom 5 Pizzas by Quantity

## Bottom 5 pizza by Ordera

