

Max Profit for each Country

Country	Max of Profit
Austr	291
Australia	3767
Cairo	1884
Canada	5485
France	3805
Germany	5485
United Kingdom	5056
United States	5638
Grand Total	5638

Max Quantity for each Product Category

Product_ Category	Max of Order_Quantity
Accessories	32
Bikes	4
Clothing	32
Grand Total	32

Sum of Cost Quantity for each Product Category

Product_ Category	Sum of Unit_Cost
Bike Racks	12060
Bike Stands	14576
Bottles and Cages	18788
Caps	15134
Cleaners	2586
Fenders	15024
Gloves	10886
Helmets	75270
Hydration Packs	13592
Jerseys	112922
Mountain Bikes	4805832
Road Bikes	8116297
Shorts	21684
Socks	1608
Tires and Tubes	58792
Touring Bikes	1984418

Vests	10848
Grand Total	15290317

Max Quantity for each Product Category

Product_ Category	Max of Revenue
Austr	778
Australia	12451
Cairo	6226
Canada	14169
France	12451
Germany	14169
United Kingdom	13740
United States	14026
Grand Total	14169

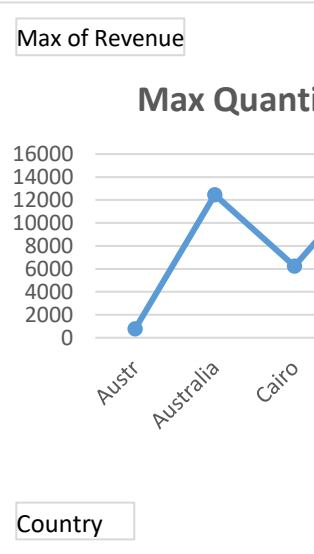
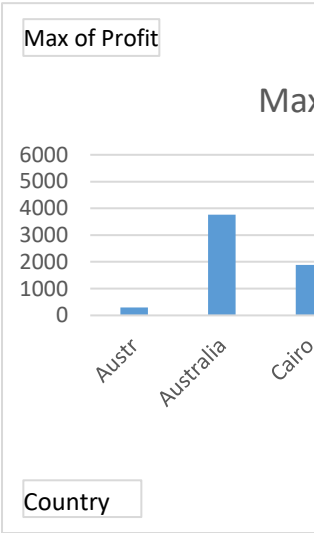

Profit for each Product Category for each Year

Sum of Profit	Column Labels					
Product_ Category	2011	2012	2013	2014	2015	2016
Accessories			972503	1126919	941666	1091710
Bikes	1501681	1530675	1694910	1240097	2543672	1858034
Clothing			319264	345398	307320	335849
Grand Total	1501681	1530675	2986677	2712414	3792658	3285593

Max Quantity for each Product Category

Product_ Category	Sum of Cost	Sum of Unit_Price
-------------------	-------------	-------------------

2011	3224658	2726909
2012	3294272	2721631
2013	4701239	5914723
2014	3864662	4280588
2015	6363906	5939776
2016	5014939	4306903
Grand Total	26463676	25890530



Grand Total

4132798

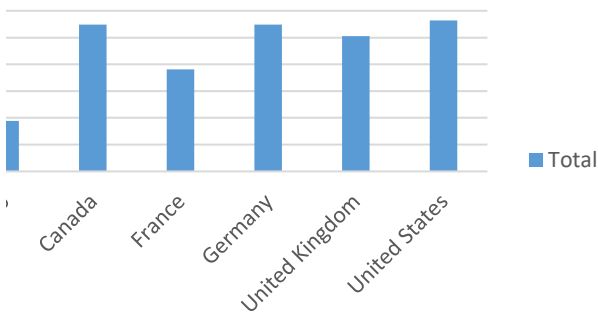
10369069

1307831

15809698

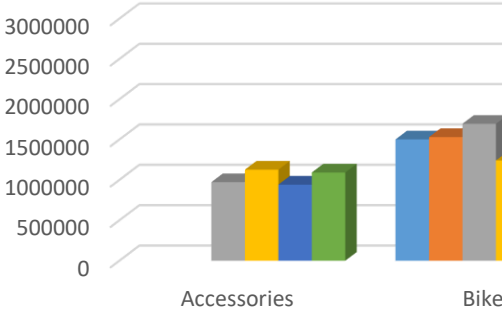
Bike Store

Sum of Profit for each Country



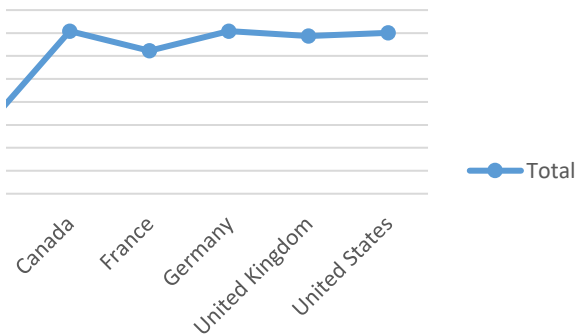
Sum of Profit

Sum Profit for each Product Category



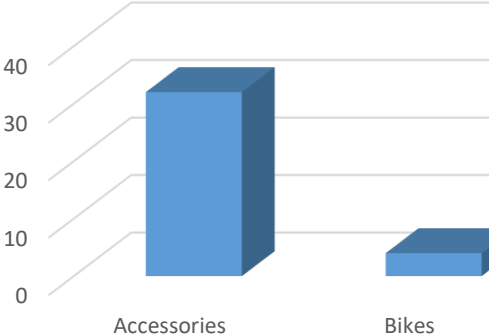
Product_Category

Profit for each Product Category



Max of Order_Quantity

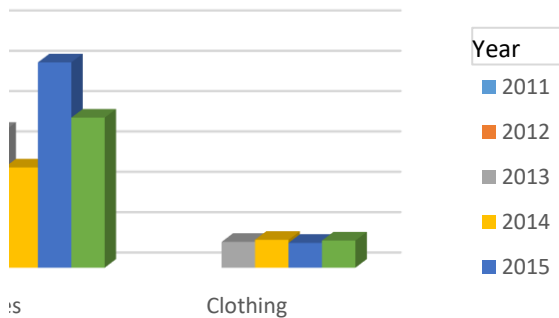
max Quantity for each Product Category



Product_Category

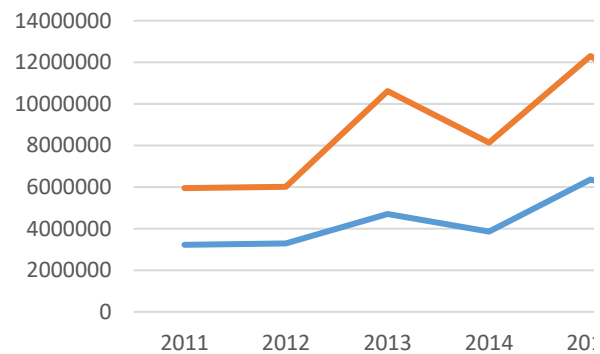
Dashboard

Product Category for each Year



Sum of CostSum of Unit_Price

Max Quantity for each Product Category



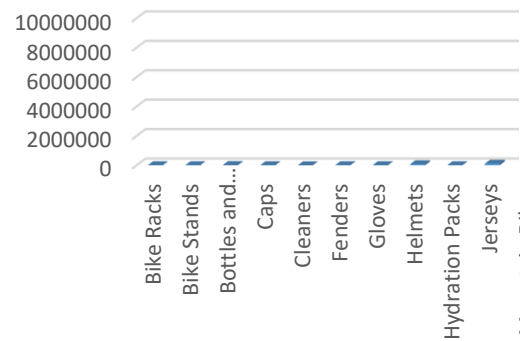
Year

Each Product Category




Sum of Unit_Cost

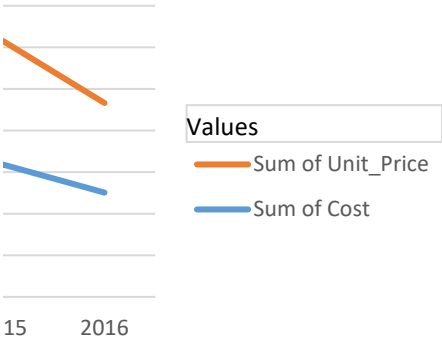
Total of Cost Quantity for each Sub-Category



Sub_Category



Product Category



Each Product Category

