

# Anomaly Detection in Credit Card Transactions

881.59K

Average fraud transactions

6.42M

Highest normal transaction amount

161.50K

Average normal transactions

10.00M

Highest fraud transaction amount

631K

Total number of redit card transactio...

3.58M

Difference between fraud and normal...

383

Total number of fraud credit card tr...

0.06

Percentage of fradulent transati...

isFraud

☐ 0

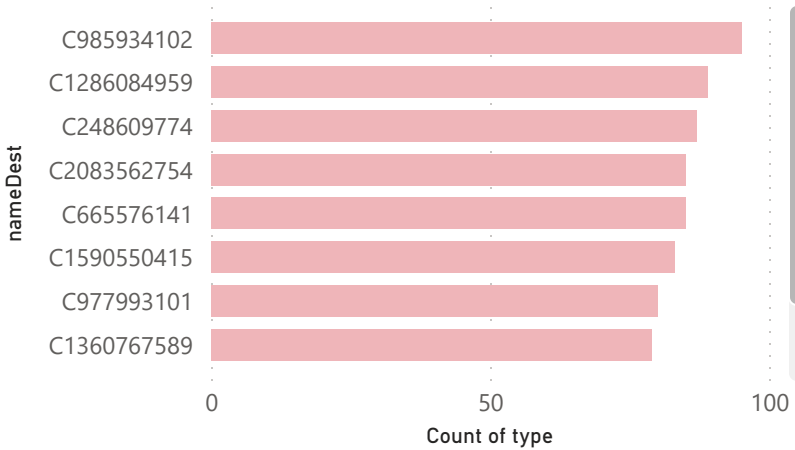
☐ 1

type

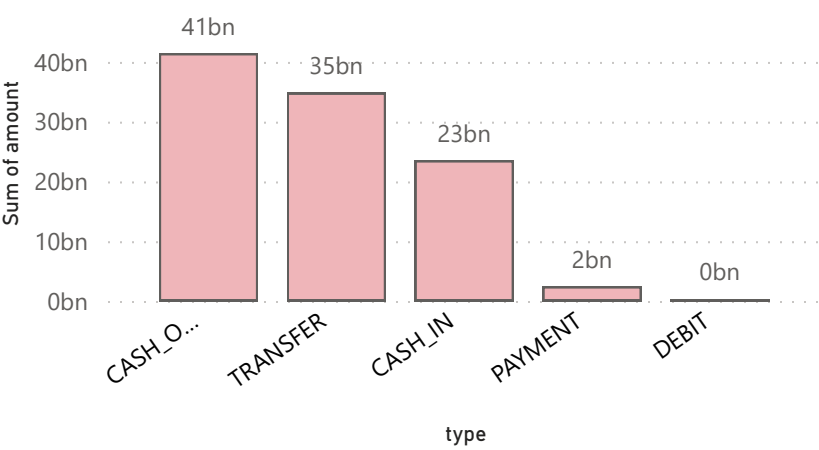
All

nameDest	Sum of isFraud
C1000015936	0
Total	383

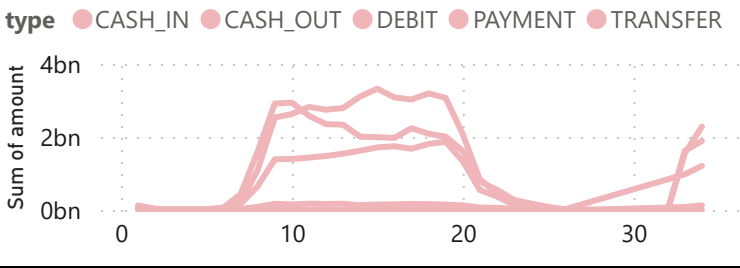
Highest number of transactions



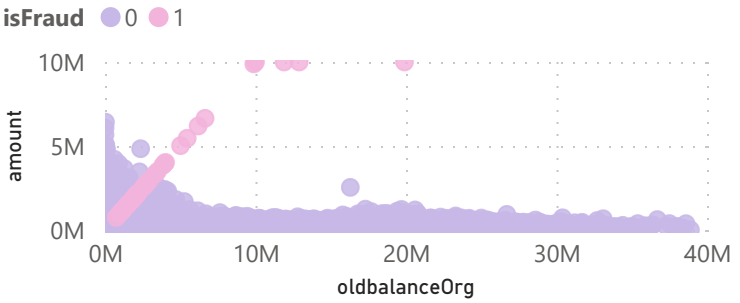
Distribution of transaction amounts



The transaction amount over time step



isFraud, oldbalanceOrg and amount



## SUMMARY

- . Upon analyzing credit card transactions, a significant number of fraudulent activities have been uncovered within the dataset.
- . The total number of transaction were 630894.
- . The number of fraud transaction were recorded as 383 which is 0.6% of transactions.
- . Transactions were into five types as- cash in, cash out, debit, payment, and transfer, where among them the cash out and transfer has the most transaction amount.
- . 'PAYMENT' has noticeably more nameDest .
- . 'Cash out' accounts for the majority of newbalanceDest.
- . 'Transfer' as the most Highest normal transactions.
- . The line chart reveals that the time step between 0-20 has high cash out transactions as compare to the others.
- . In the bar chart the nameDest are shown with the top 10 transaction amount.