

Instructions

Shortcuts

Does the image contain the similar patterns like the given image?

Instructions

×

The given plot depicts time series data of weather observation from 14k+ different stations collected since 1901. Does this image contain the similar patterns? If so, Please rate the image according to the similarity with the given one by considering the marked circles.

[More Instructions](#)

Given image

Please Rate this below image based on the similarity with given image by considering the marked patterns.

Select an option

(1) Completely Dissimilar	1
(2) Less Similar	2
(3) Almost Similar	3
(4) Very Similar	4
(5) Exactly Similar	5

Submit

Instructions

Shortcuts

Does the image contain the similar patterns like the given image?

Instructions

×

The given plot depicts time series data of DEBS challenge 2014 dataset(4000M data). Does this image contain the similar patterns? If so, Please rate the image according to the similarity with the given one by considering the marked circles.

[More Instructions](#)

Given image

Please Rate this below image based on the similarity with given image by considering the marked patterns.

Select an option

(1) Completely Dissimilar	1
(2) Less Similar	2
(3) Almost Similar	3
(4) Very Similar	4
(5) Exactly Similar	5

Submit

Instructions

Shortcuts

Does the image contain the similar patterns like the given image?

Instructions

The given plot depicts time series data of DEBS challenge 2013 dataset(30M data). Does this image contain the similar patterns? If so, Please rate the image according to the similarity with the given one by considering the marked circles.

More Instructions

Given image

Please Rate this below image based on the similarity with given image by considering the marked patterns.

Select an option

(1) Completely Dissimilar	1
(2) Less Similar	2
(3) Almost Similar	3
(4) Very Similar	4
(5) Exactly Similar	5

Submit

Instructions

Shortcuts

Does the image contain the similar patterns like the given image?

Instructions

The given plot depicts time series data of DEBS challenge 2012 dataset(50M data). Does this image contain the similar patterns? If so, Please rate the image according to the similarity with the given one by considering the marked circles.

More Instructions

Given image

Please Rate this below image based on the similarity with given image by considering the marked patterns.

Select an option

(1) Completely Dissimilar	1
(2) Less Similar	2
(3) Almost Similar	3
(4) Very Similar	4
(5) Exactly Similar	5

Submit

InstructionsShortcuts

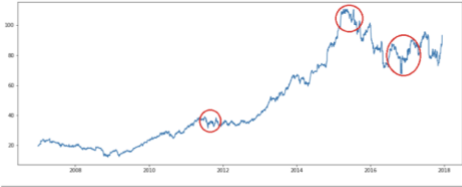
Does the image contain the similar patterns like the given image?

Instructions

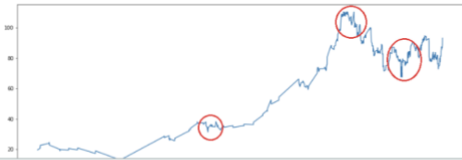
The given plot depicts time series data of New York Stock Exchange data (Each stock has around 3k tuples, 0.5Mb/stock). Does this image contain the similar patterns? If so, Please rate the image according to the similarity with the given one by considering the marked circles.

[More Instructions](#)

Given image



Please Rate this below image based on the similarity with given image by considering the marked patterns.



Select an option

(1)Complety Dissimilar	1
(2) Less Similar	2
(3) Almost Similar	3
(4) Very Similar	4
(5) Exactly Similar	5

Submit

InstructionsShortcuts

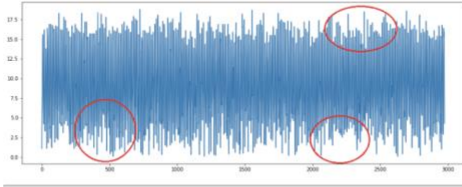
Does the image contain the similar patterns like the given image?

Instructions

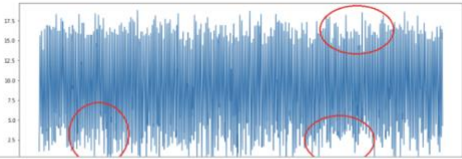
The given plot depicts time series data of monthly temperature in England from 1723 to 1970. Does this image contain the similar patterns? If so, Please rate the image according to the similarity with the given one by considering the marked circles.

[More Instructions](#)

Given image



Please Rate this below image based on the similarity with given image by considering the marked patterns.



Select an option

(1)Complety Dissimilar	1
(2) Less Similar	2
(3) Almost Similar	3
(4) Very Similar	4
(5) Exactly Similar	5

Submit

Instructions

Shortcuts

Does the image contain the similar patterns like the given image?



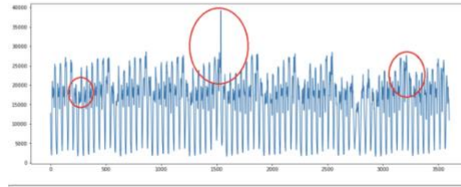
Instructions



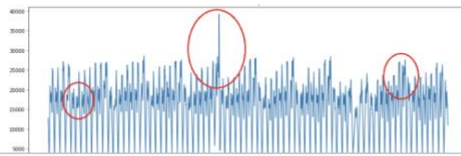
The given plot depicts time series data of the volume of taxi cab trips in NewYork city in a 2 months period in 2014. Does this image contain the similar patterns? If so, Please rate the image according to the similarity with the given one by considering the marked circles.

[More Instructions](#)

Given image



Please Rate this below image after finding the marked patterns similar to the given image.



Select an option

- | | |
|---------------------------|---|
| (1) Completely Dissimilar | 1 |
| (2) Less Similar | 2 |
| (3) Almost Similar | 3 |
| (4) Very Similar | 4 |
| (5) Exactly Similar | 5 |

Submit