




# Scalor AI APM – Lead Conversion Funnel

---

A smart AI-powered funnel that converts blog readers \* Add admin dashboard for lead monitoring

- Train AI chatbot using Scalor's blog/Q&A data to engaged leads for Scalor using chatbot conversations, email automation, and instant call booking.
- 

## Live Links

-  **Frontend:** <https://scalor-apm.vercel.app>
  -  **Backend API:** <https://scalor-apm.onrender.com>
  -  **GitHub Repository:** <https://github.com/shibbu04/Scalor-APM>
- 

## Objective

Design and prototype a lead acquisition + conversion funnel for an EdTech product (Scalor) using AI and automation tools to:

- Attract cold leads (e.g., blog readers)
  - Personalize their journey via AI chatbot
  - Automate email nurturing
  - Drive booking for free consultation or live classes
- 

## Selected Use Case

- ☒ **Convert blog readers into booked consultation calls** and push them into a nurturing email funnel.
- 

## Funnel Flow

1. **Cold Lead:** User visits the landing page (e.g., via a blog)
  2. **Chatbot Interaction:** Learns user goals and suggests programs
  3. **Data Capture:** Captures name, email, intent
  4. **Call Booking:** Offers Calendly scheduling
  5. **Automation:** Adds lead to Mailchimp via Zapier
  6. **Conversion:** Confirmation sent + potential follow-up
- 

## Tech & Tools

Layer	Tools/Tech Used
Frontend	HTML, CSS, JavaScript (Vercel)
Backend	Node.js, Express (Render)

---

Layer	Tools/Tech Used
Database	MongoDB Atlas
AI Layer	OpenAI API
Chatbot	Landbot.io
Emails	Mailchimp API + Zapier
Booking	Calendly API
Analytics	Google Analytics

## Environment Variables

```
MONGODB_URI=your_mongo_uri

OPENAI_API_KEY=your_openai_key

MAILCHIMP_API_KEY=your_mailchimp_key

MAILCHIMP_LIST_ID=your_list_id

CALENDLY_API_TOKEN=your_calendly_token

CALENDLY_EVENT_TYPE=

LANDBOT_TOKEN=your_landbot_token

LANDBOT_BOT_ID=


ZAPIER_WEBHOOK_URL=your_zapier_url

FRONTEND_URL=https://scaler-apm.vercel.app
```

## Screenshots

Replace below links with actual screenshots in [/assets](#) or use image URLs.

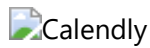
### Landing Page

 Landing Page

### Chatbot Flow

 Chatbot

### Booking Flow



✉ Email Automation



---

## 🧠 "If I had 2 more weeks..."

- Add AI-powered WhatsApp follow-up via Twilio
- Integrate Stripe payment & post-booking enrollment
- Add admin dashboard for lead monitoring
- Train AI chatbot using Scaler's blog/Q&A data

---

## 👤 Developer

- 💼 **LinkedIn**: <https://linkedin.com/in/shivamsingh57680>
- 🌐 **Portfolio**: <https://shivam04.tech>
- 💻 **GitHub**: <https://github.com/shibbu04>

---

## ☑ Submission Checklist

- ☑ Functional frontend and backend
- ☑ AI chatbot integration (Landbot)
- ☑ Calendly booking integration
- ☑ Mailchimp email automation
- ☑ Zapier workflow setup
- ☑ Screenshots attached
- ☑ This README serves as project documentation