


Input text # for topic

Modify schema



Input text:

Ideas

Contact

Pictures

Links

Videos

To do

Spending

....

With associated project using # calling defined topic

For example:

Michael Joe, 18728734589 #Work

Meeting with IT #Project 1

[www.youtube.com/xxxxx](http://www.youtube.com/xxxxx) #Cooking

image.png #Room renovation

The icon links to the saved information

## Define the Topics

- Work
- Life
- Family
- 

Input text

Ask the users to define the topic they are interested in

Also pop up suggestions



Work

Life

Family

Research

+

Contact

To do

Work

Inspiration

Spending

Date

Contact

To do

Inspiration


Spending

Date

+

Define the topic and modify the content category setting

Using drag and drop




What do I need to do today?

- Meet IT team /To do #Work
- Mom's birthday /Date #Family
- Attend a webinar /To do #Research

User can input the topic or question

Large Language model will return the relevant information or table



What does the recent AI blog  
say?

- Summarize /Inspiration  
#Research

User can input the topic or question

Large Language model can also summarize based on saved items