

# Cucumber Report

28 Jun 2025, 8:25:43 am

Start : Jun 28, 8:25:05.866 am

End : Jun 28, 8:25:40.871 am

Duration : 35.005 s

Features

Scenarios

Steps

PASSED - 0  
FAILED - 1  
SKIPPED - 0

PASSED - 0  
FAILED - 1  
SKIPPED - 0

PASSED - 4  
FAILED - 1  
SKIPPED - 0



Feature		Scenario				Step			
Name	Duration	T	P	F	S	T	P	F	S
<u>admin page scenarios</u>	35.005 s	1	0	1	0	5	4	1	0

#	Feature Name	Scenario Name
1	<u>admin page scenarios</u>	<u>Verify user details</u>

TAG	Scenario				Feature			
Name	T	P	F	S	T	P	F	S
@Admin	1	0	1	0	1	0	1	0





#	Feature Name	T	P	F	S	Duration
1	<u>admin page scenarios</u>	1	0	1	0	35.005 s

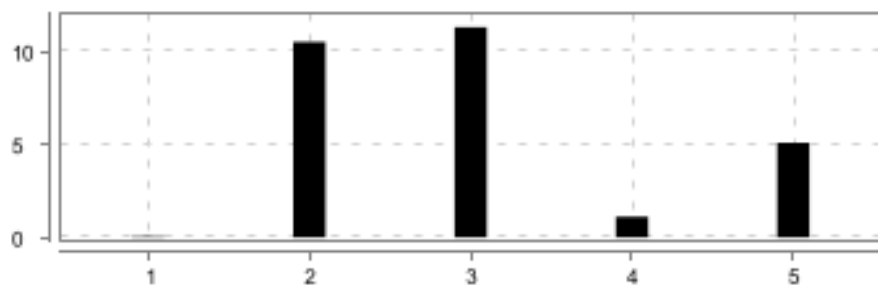



#	Feature Name	Scenario Name	T	P	F	S	Duration
1	<u>admin page scenarios</u>	<u>Verify user details</u>	5	4	1	0	34.996 s

## admin page scenarios

<b>FAILED</b>	DURATION - 35.005 s	Scenarios Total - 1 Pass - 0 Fail - 1 Skip - 0		Steps Total - 5 Pass - 4 Fail - 1 Skip - 0	
/ 8:25:05.866 am // 8:25:40.871 am /					

## Verify user details

<div>FAILED</div> <div>DURATION - 34.996 s</div>		<div></div>	<div>Steps</div> <div>Total - 5</div> <div>Pass - 4</div> <div>Fail - 1</div> <div>Skip - 0</div>	<div></div>
/ 8:25:05.875 am // 8:25:40.871 am /				
admin page scenarios				
@Admin				

#	Step / Hook Details	Status	Duration
1	Given User is on the login page	PASSED	0.059 s
2	When the user tries to login the application with "Admin" and "admin123"	PASSED	10.496 s
3	And the user is redirected to the admin page	PASSED	11.294 s
4	And the user searches for a username with "Admin"	PASSED	1.114 s
5	Then the user should see the details of "Admin"	FAILED	5.084 s
	org.openqa.selenium.NoSuchElementException: no such element: Unable to locate element: {"method":"xpath","selector":"//span[text()='(1) Record Found']"} (Session info: chrome=137.0.7151.120) For documentation on this error, please visit: <a href="https://www.selenium.dev/documentation/webdriver/troubleshooting/errors#no-such-element-exception">https://www.selenium.dev/documentation/webdriver/troubleshooting/errors#no-such-element-exception</a> Build info: version: '4.33.0', revision: '2c6aaad03a' System info: os.name: 'Windows 11', os.arch: 'amd64', os.version: '10.0', java.version: '23.0.2' Driver info: org.openqa.selenium.chrome.ChromeDriver Command: [24652c41317f678904f00750e6907182, findElement {value=//span[text()='(1) Record Found'], using=xpath}] Capabilities {acceptInsecureCerts: false, browserName: chrome, browserVersion: 137.0.7151.120, chrome: {chromedriverVersion: 137.0.7151.119 (e0ac9d12dff..., userDataDir: C:\Users\USER\AppData\Local..., fedcm:accounts: true, goog:chromeOptions: {debuggerAddress: localhost:49233}, networkConnectionEnabled: false, pageLoadStrategy: normal, platformName: windows, proxy: Proxy(), se:cdp: ws://localhost:49233/devtoo..., se.cdpVersion: 137.0.7151.120, setWindowRect: true, strictFileInteractability: false, timeouts: {implicit: 0, pageLoad: 300000, script: 30000}, unhandledPromptBehavior: dismiss and notify, webauthn:extension:credBlob: true, webauthn:extension:largeBlob: true, webauthn:extension:minPinLength: true, webauthn:extension:prf: true, webauthn:virtualAuthenticators: true} Session ID: 24652c41317f678904f00750e6907182 at java.base/jdk.internal.reflect.DirectConstructorHandleAccessor.newInstance(DirectConstructorHandleAccessor.java:62)		

#	Step / Hook Details	Status	Duration
	<p>at java.base/java.lang.reflect.Constructor.newInstanceWithCaller(Constructor.java:501)</p> <p>at java.base/java.lang.reflect.Constructor.newInstance(Constructor.java:485)</p> <p>at org.openqa.selenium.remote.ErrorCodec.decode(ErrorCodec.java:167)</p> <p>at org.openqa.selenium.remote.codec.w3c.W3CHttpResponseCodec.decode(W3CHttpResponseCodec.java:138)</p> <p>at org.openqa.selenium.remote.codec.w3c.W3CHttpResponseCodec.decode(W3CHttpResponseCodec.java:50)</p> <p>at org.openqa.selenium.remote.HttpCommandExecutor.execute(HttpCommandExecutor.java:215)</p> <p>at org.openqa.selenium.remote.service.DriverCommandExecutor.invokeExecute(DriverCommandExecutor.java:216)</p> <p>at org.openqa.selenium.remote.service.DriverCommandExecutor.execute(DriverCommandExecutor.java:174)</p> <p>at org.openqa.selenium.remote.RemoteWebDriver.execute(RemoteWebDriver.java:544)</p> <p>at org.openqa.selenium.remote.ElementLocation\$ElementFinder\$2.findElement(ElementLocation.java:165)</p> <p>at org.openqa.selenium.remote.ElementLocation.findElement(ElementLocation.java:59)</p> <p>at org.openqa.selenium.remote.RemoteWebDriver.findElement(RemoteWebDriver.java:367)</p> <p>at org.openqa.selenium.remote.RemoteWebDriver.findElement(RemoteWebDriver.java:361)</p> <p>at org.openqa.selenium.support.pagefactory.DefaultElementLocator.findElement(DefaultElementLocator.java:68)</p> <p>at org.openqa.selenium.support.pagefactory.internal.LocatingElementHandler.invoke(LocatingElementHandler.java:38)</p> <p>at jdk.proxy2/jdk.proxy2.\$Proxy25.isDisplayed(Unknown Source)</p> <p>at pages.adminPage.verifyRecordFound(adminPage.java:45)</p> <p>at stepdefinitions.adminStepDefinitions.theUserShouldSeeTheDetailsOf(adminStepDefinitions.java:25)</p> <p>at ?.the user should see the details of "Admin"(file:///C:/Users/USER/IdeaProjects/CucumberFramework/src/test/java/features/admin.feature:8)</p> <p>* Not displayable characters are replaced by '?'. </p>		