



# Dashboard



Agrani Bank PLC is Committed  
to Serving the Nation.



**332.76bn**

Total Revenue



**274.02bn**

Sum of Expense



**4.13bn**

Sum of Profit

YEAR

2019

2020

2021

**64**

Total District

**941**

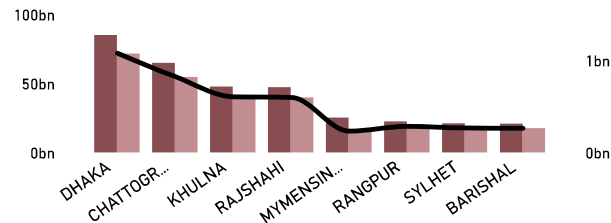
Total Branch

**434**

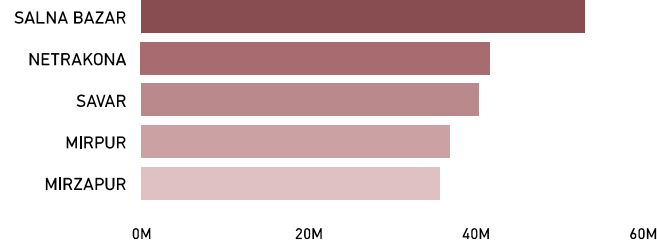
Total Thana

## Revenue vs Expense vs Profit

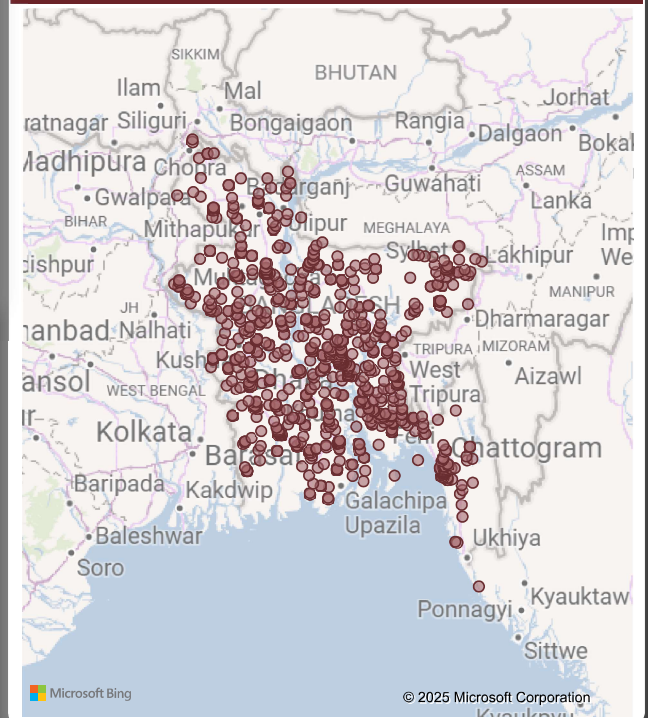
● Sum of REVENUE ● Sum of EXPENSE ● Sum of PROFIT



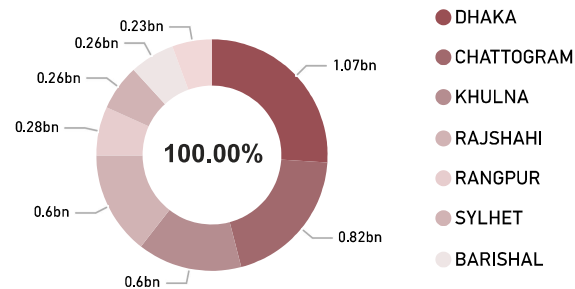
## Total Profit by Branch



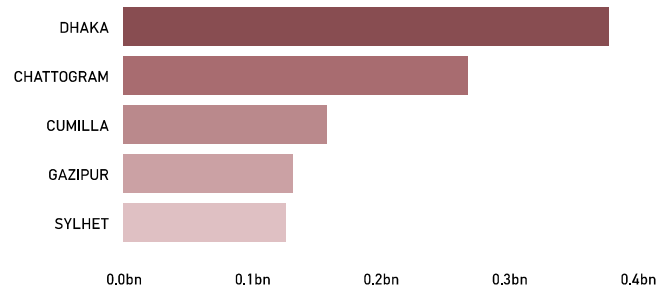
## Branch Map



## Total Profit by Division



## Total Profit by District





**1.24** **0.82** **66.37**  
Profit Margin Expense Ratio Cost Efficiency

He, who is Quick to Borrow  
is Slow to Pay.

### DIVISION

BARISHAL

CHATTOGRAM

DHAKA

KHULNA

MYMENSINGH

RAJSHAHI

### Branch

All

### Thana

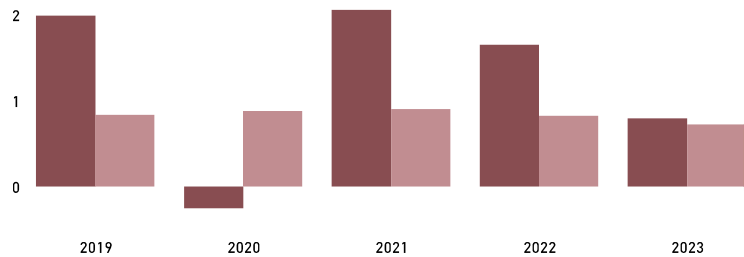
All

### District

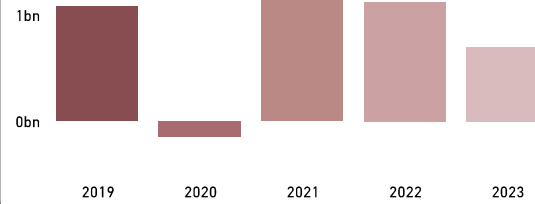
All

### Profit Margin vs Expense Ratio

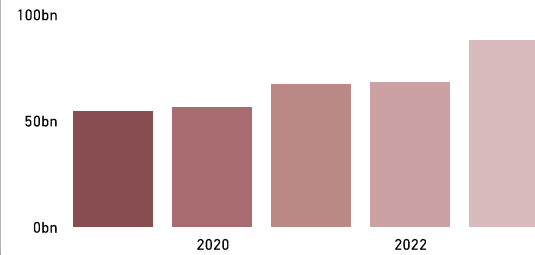
Profit Margin Expense Ratio



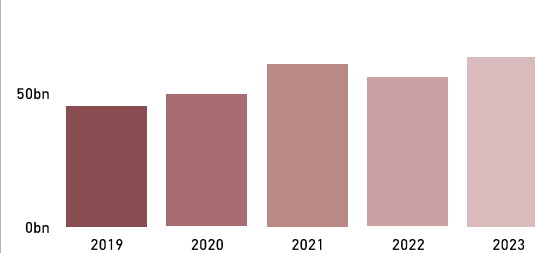
### Profit by Year



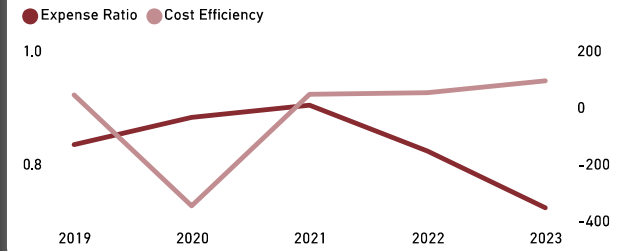
### Revenue by Year



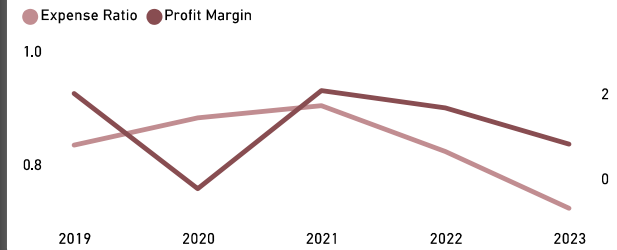
### Expense by Year



### Expense Ratio vs Cost Efficiency



### Expense Ratio vs Profit Margin



### Profit Margin vs Cost Efficiency

