

Credit Card Performance Report

F
742.66M

M
742.51M

Q4
806.45M

Q3
734.04M

Q2
715.38M

Q1
710.63M

Revenue
57M

Total Interest
8.0M

Amount
45.5M

Count
667.2K

Week Start Date
All

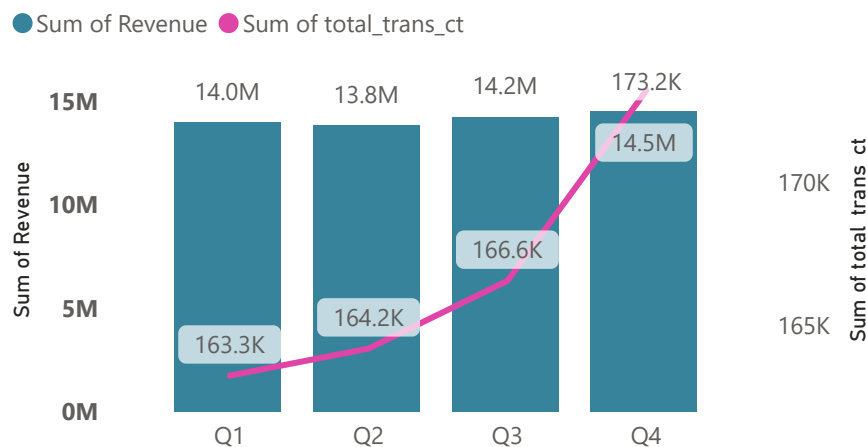
Gold
743.60M

Silver
743.56M

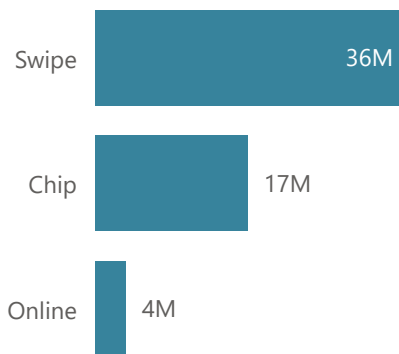
Blue
742.60M

Platinum
729.88M

QTR Revenue and Total Transaction Count



Revenue by Use Chip



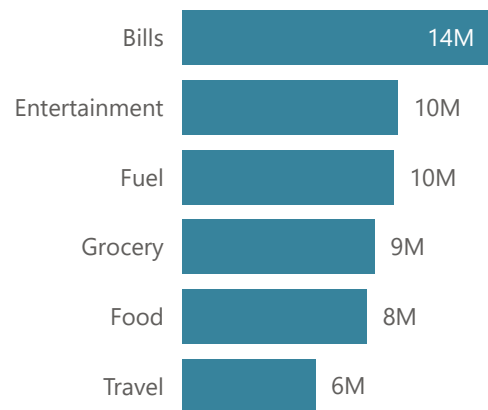
Low

Med

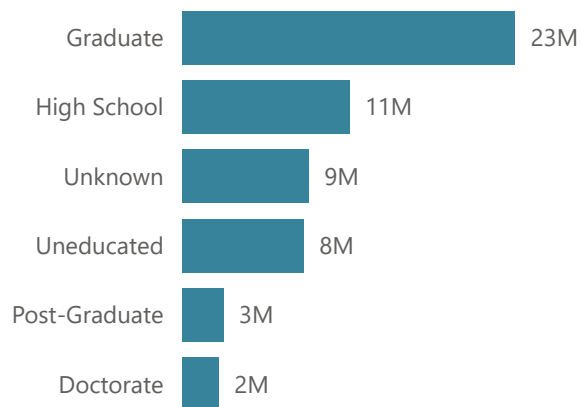
High

card_category	Sum of Revenue	Sum of total_trans_amt	Sum of interest_earned
Blue	47188612	37840749	6614173
Silver	5659109	4647596	821923
Gold	2533682	2091362	384755
Platinum	1135608	953314	161629
Total	56517011	45533021	7982480

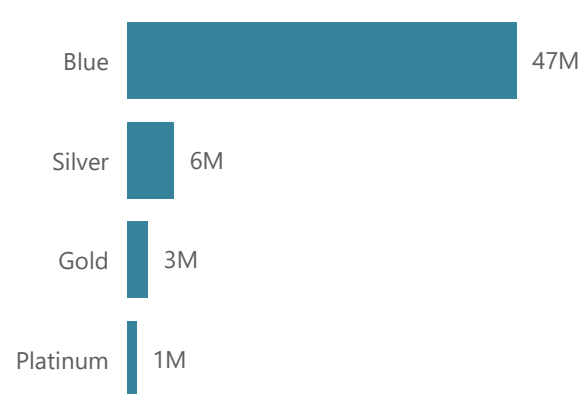
Revenue by Expenditure Type



Revenue by Education



Revenue by Card Category



Revenue by Customer Job

