

DOCUMENTATION OF PYTHON PROJECT

1. Introduction :-

Name = Shikhar Arora
Enrollment Number = 161B212
Batch=B7(BZ)
Topic=Net banking Systems

2. About Project:-

My project is on net banking systems. You have to first make your net banking account for using further part of project (one account for you has already been made by me)

username=253642

password=python

3. Screenshots:-

1.



This is the very first introduction screen and after 5 seconds automatically this will go and project will continue(Splash Screen).

2.

SHIKHAR BANK OF INDIA

Welcome To SBI NetBanking
Dear Sir/Mam please Login to continue

Enter your details

Enter your account number
Enter your password

253642

Log in

Click here to open new account

Username of one user of netbanking =253642 Password=python

Click to close

About

This is the next screen and this is only the main screen. In this there are four buttons. First you have to click on click here to open new account

3.

7% OpenAccount

Enter your details

Choose account number for the account

Enter your name

Enter your mobile number

Enter your address

Enter your city

Enter your state

Enter your opening balance

Choose your gender

Male

Female

Enter your email

Make your password

Proceed

Now you can make your net banking credentials and press proceed to continue

4.

7% Error

PASSWORD CANT BE EMPTY

OK

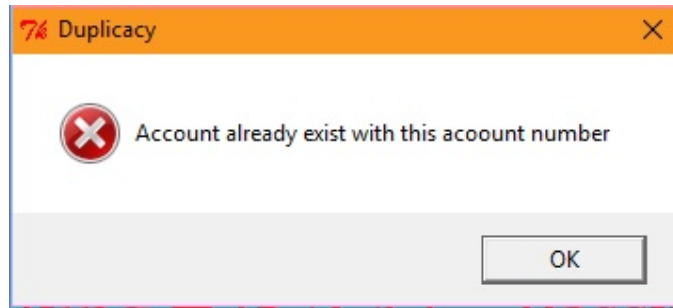
7% Error

ACCOUNT NUMBER CANT BE EMPTY

OK

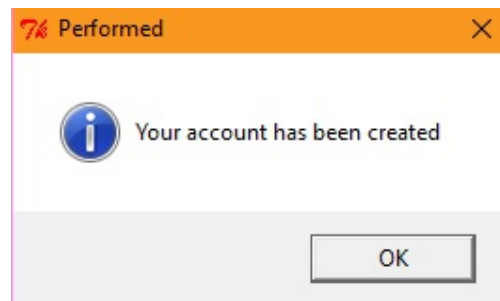
But make sure that all details are correct and all Entries are filled otherwise there will be an error

5.



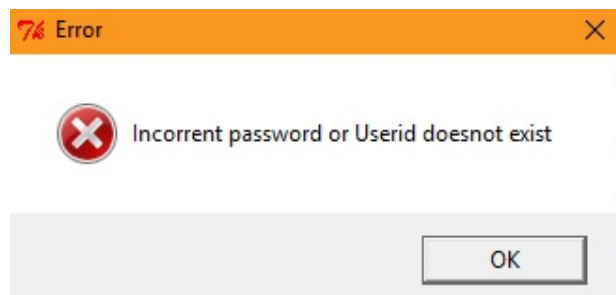
You cannot make two account with same account number

6.



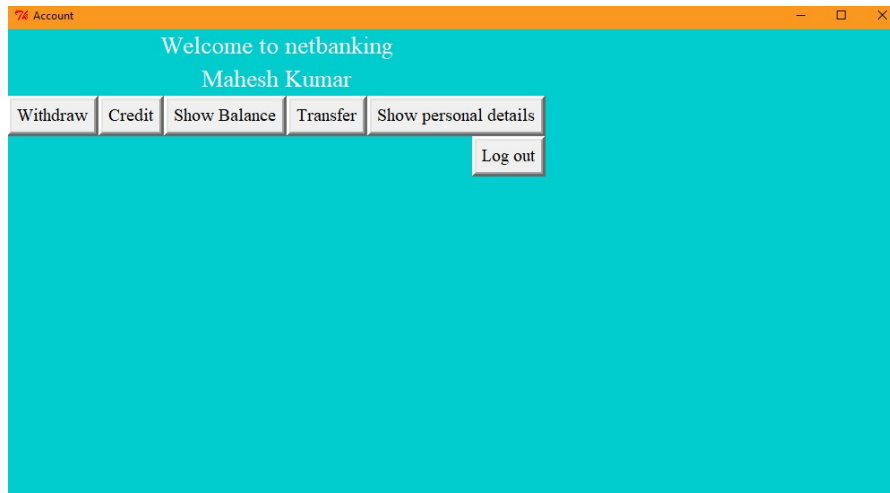
If everything goes well then your account will be created as soon as you click Proceed button

7.



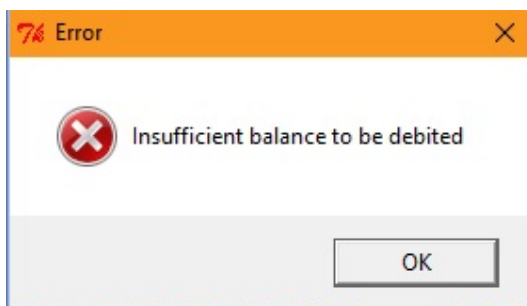
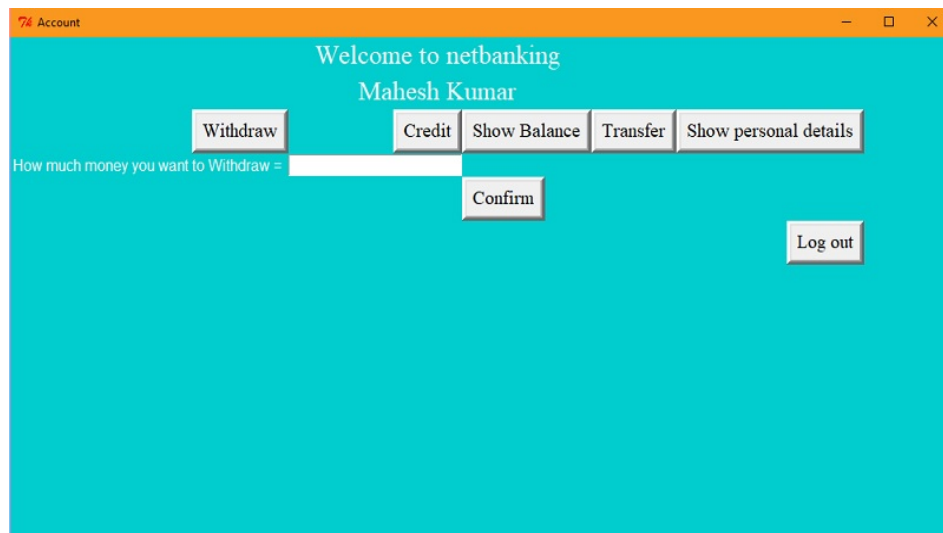
If the userid and password entered by you is incorrect then one message box will appear

8.



If the user id and password is correct then one screen will appear showing your name and various Buttons.

9.



Now click on withdraw and you can withdraw money from your account but not more than your balance. If everything goes well then a message box will appear informing you that money has been debited

10.

7% Account

Welcome to netbanking
Mahesh Kumar

Withdraw Credit Show Balance Transfer Show personal details

How much money you want to Deposit =

Confirm

Log out

Click on credit and you can credit amount of money to your account. If everything goes well then a message box will appear informing you that money has been credited

11.

7% Account

Welcome to netbanking
Mahesh Kumar

Withdraw Credit Show Balance Transfer Show personal details

Account number of your beneficiary =

How much money you want to transfer =

Confirm

Log out

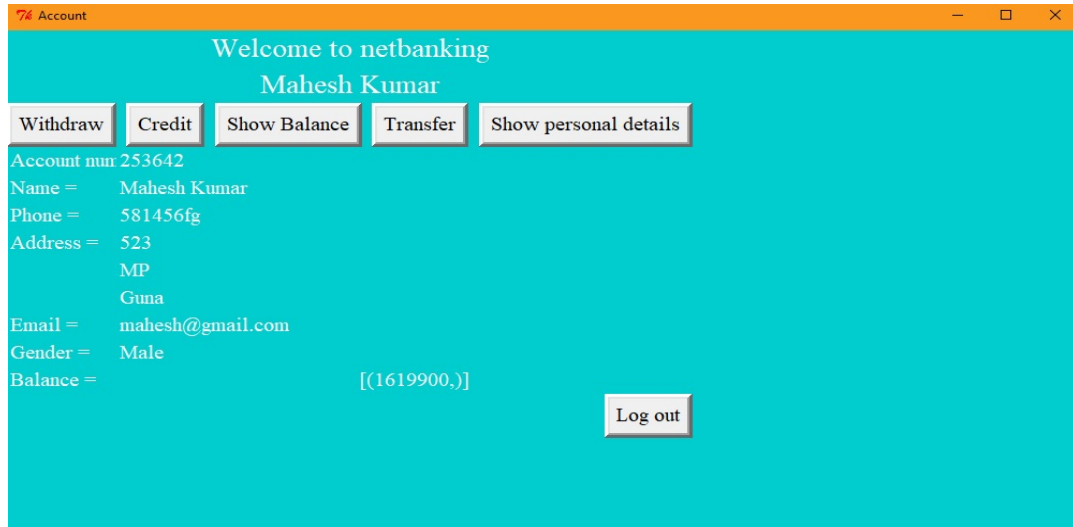
7% Cancelled

Account number of your beneficiary doesnot exist

OK

You can transfer amount of money to another's account but it should not be more than your balance and the account of your beneficiary should exists in the database otherwise an message box showing account of your beneficiary doesnot exists will open.

12.



The screenshot shows a web browser window titled "76 Account". The page has a blue header with the text "Welcome to netbanking" and "Mahesh Kumar". Below the header, there are five buttons: "Withdraw", "Credit", "Show Balance", "Transfer", and "Show personal details". The main content area is white and displays the following information:

Account num 253642
Name = Mahesh Kumar
Phone = 581456fg
Address = 523
MP
Guna
Email = mahesh@gmail.com
Gender = Male
Balance = [(1619900,)]

At the bottom right, there is a "Log out" button.

You can see your personal information by clicking on the show personal details button and your balance by clicking show balance button.

THANK YOU