

# Time Table Generator

## Description

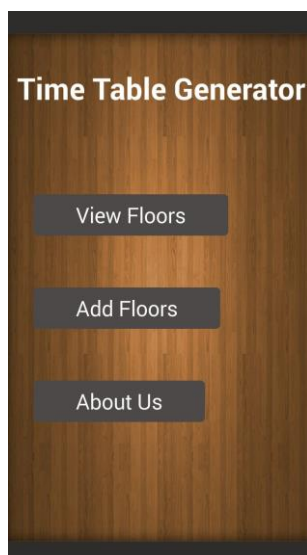
Class time table project main objective is to develop a android app which can help institutions, schools or colleges faculty members to plan and schedule classes and class floor.

Teachers can enter details of the class floor and timings of the classes from starting and ending date with the scheduling the class. Whenever faculty wants to know about class timings he can find them using this app.

## Setting up a timetable, step by step

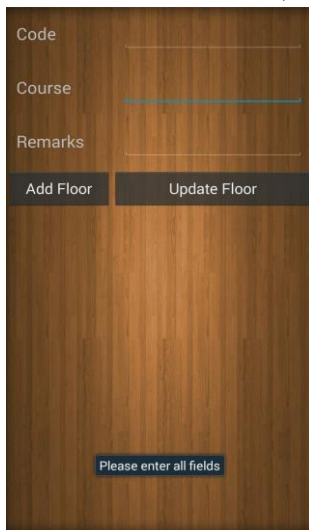
This is the manual for Class Time. If you've got any unresolved questions or requests, feel free to contact me by mail [13030142024@sicsr.ac.in](mailto:13030142024@sicsr.ac.in).

When starting the app for the first time the ClassTime is opened, and you will find Time Table Generator.



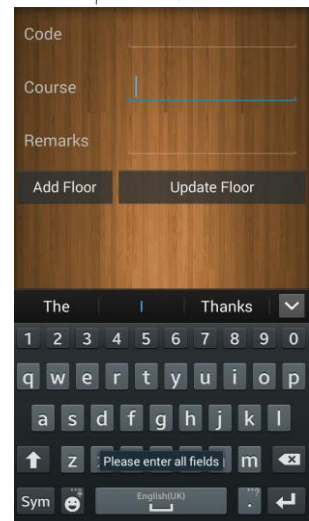
(Figure 1.0 Starting of ClassTime app.)

Click >**Add Floors** >(The user have to insert all the given fields to create floor in the ClassTime)




A screenshot of a mobile application interface for adding floors. It features three input fields: 'Code', 'Course', and 'Remarks'. Below these fields are two buttons: 'Add Floor' and 'Update Floor'. A blue error message at the bottom states 'Please enter all fields'.

**Input Floor Code** >Insert floor no.(Example: 207 )



A screenshot of the same 'Add Floors' form, but with a virtual keyboard displayed over the bottom half. The 'Code' field is active, and the keyboard shows a numeric keypad at the top. The error message 'Please enter all fields' is still visible.

Click **AddFloor** (to insert class press floor)



A screenshot of the 'All Floors' screen. It displays a list of two items: '707-java' and '706-android'. At the bottom, a blue message indicates 'Floor added successfully'.

Click>**On your floor** (insert class, update class, delete class, view timetable)

Code	706
Course	android
Remarks	Msc
Add Classes	View Class
Time Table	
n = 706	

**AddClass**>Enter class name(input all the fields)


Class Name

Class Date



2014-09-13

Class Time



19:00



Period (Min)

Topics

Remarks

Add

**Add>**(Example:Msc)-> add the class to timetable

Class Name	java
Class Date	 2014-09-13
Class Time	 00:00
Period (Min)	5
Topics	MVC
Remarks	lec 1
<div>Add</div>	

Click> TimeTable>**View time table** (View classes of that particular floor)

Class Name	Class Date	Class Time
java	2014-09-13	00:00

To Update details>**Enter Class Name**(to update class or delete class)

Code706

Courseandroid

RemarksMsc

Add ClassesView Class


Time Table

Update details

Enter class name

Update

Click Update | delete class>(Class will be update or delete )



## About Us(Developed By Nikhil Anant 13030142024)

