

# Credit Card Transaction Report

Total Revenue  
**55M**

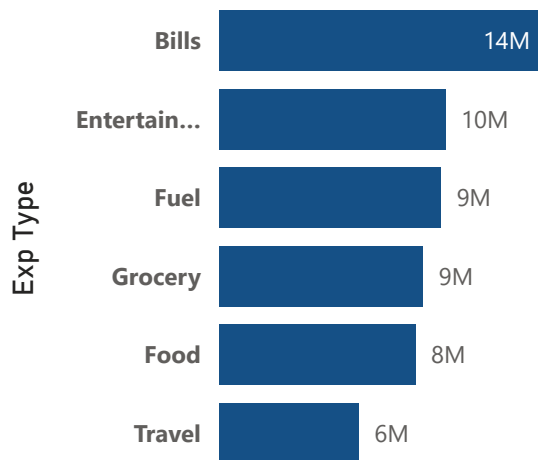
Total Interest  
**8M**

Transaction Amount  
**45M**

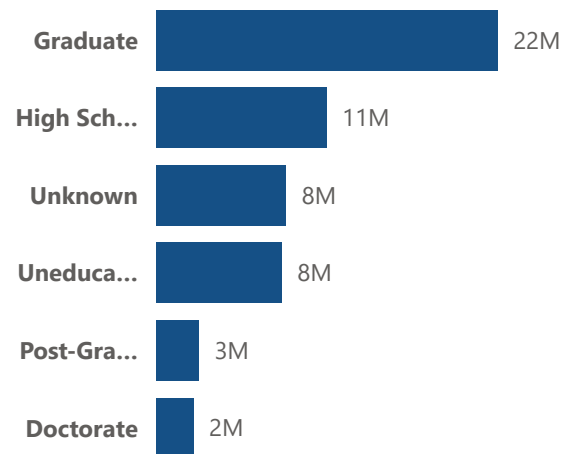
Transaction Count  
**656K**

Card_Category	Revenue	Sum of Interest_Earned	Sum of Total_Trans_Amt
Blue	46139398	6495888	36957875
Silver	5586332	812081	4586746
Gold	2454072	373784	2024078
Platinum	1135608	161629	953314
Total	55315410	7843382	44522013

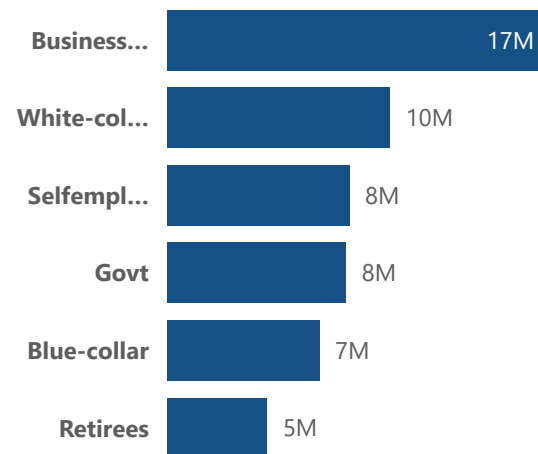
Revenue by Exp Type



Revenue by Education



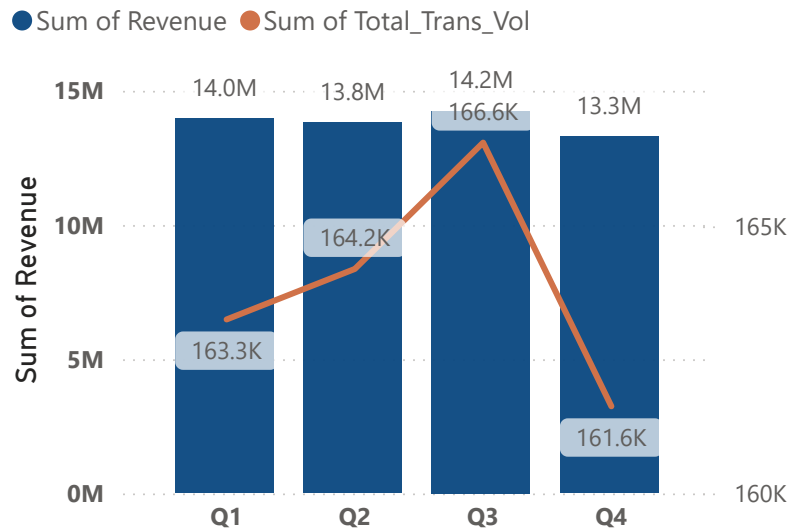
Revenue by Customer Job



Q4 Q3 Q2 Q1

F M

QTY Revenue and YTransaction Count



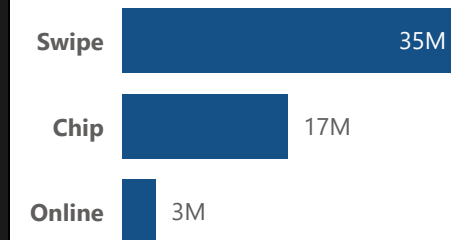
Week\_Start\_Date

All

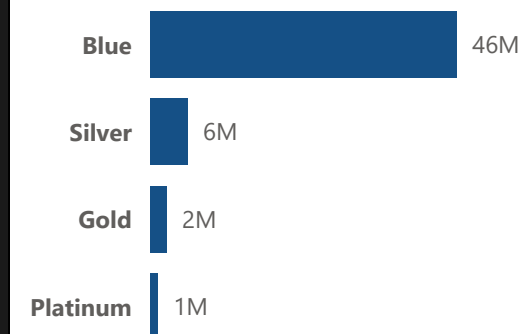
Med Low High

Silver Blue Gold Platin...

Revenue by Use Chip



Revenue by Card Category



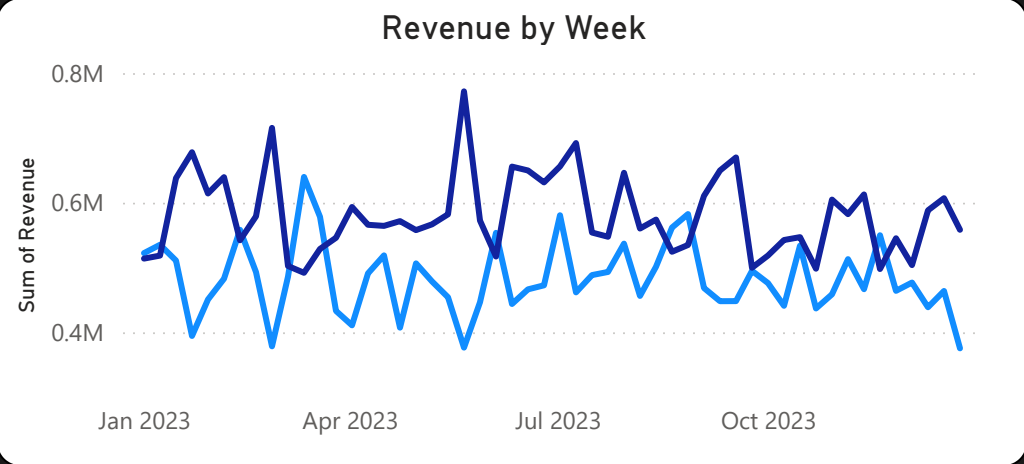
# Credit Card Customer Report

Total Revenue  
55M

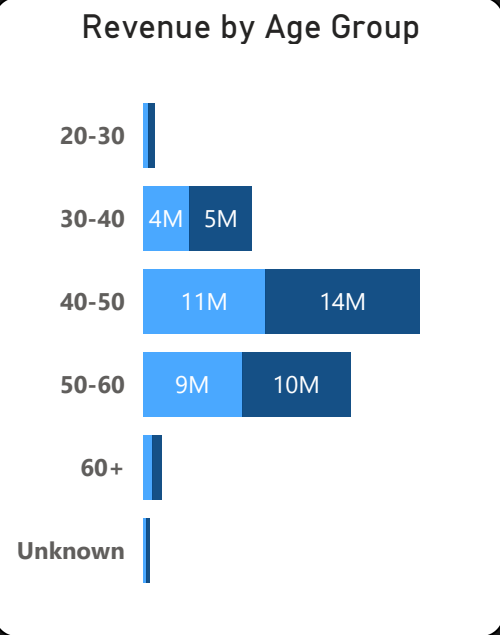
Total Interest  
8M

Income  
576M

CSS  
3.19



Q4 Q3 Q2 Q1



M 30M F 25M

Week\_Start\_Date

Silver Blue Gold Platinum

Customer_Job	Revenue	Sum of Interest_Earned	Sum of Income
White-collar	10114656	1441074	103930055
Selfemployed	8261758	1119742	75313288
Retirees	4535184	630359	48675030
Govt	8111701	1160016	88773989
Businessman	17387832	2539390	186959919
Total	55315410	7843382	575914439

