

SUMMARY

709K

Last Month Wait List

640K

DV Last Month Wait List

Archive_Date

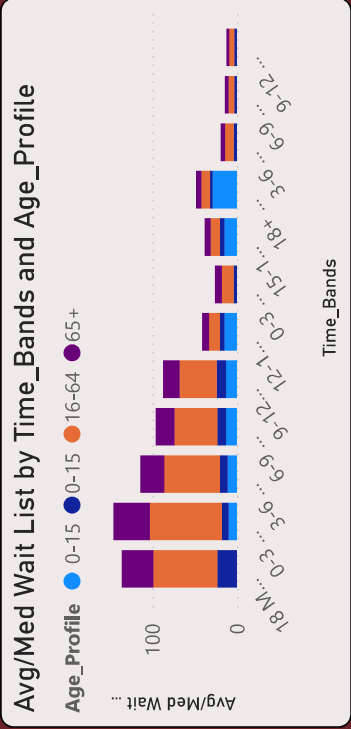
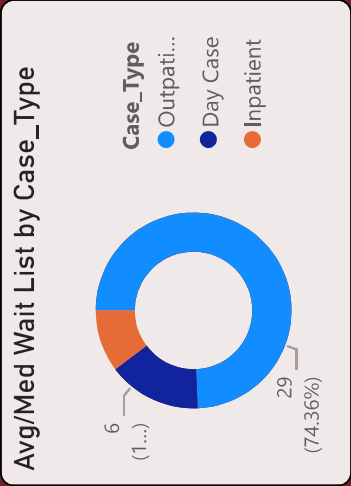
31-01-201831-03-2021

Case_Type

All

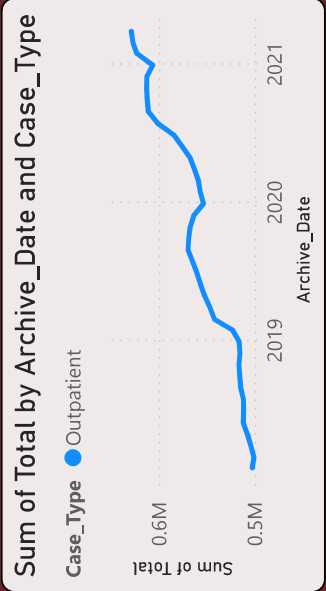
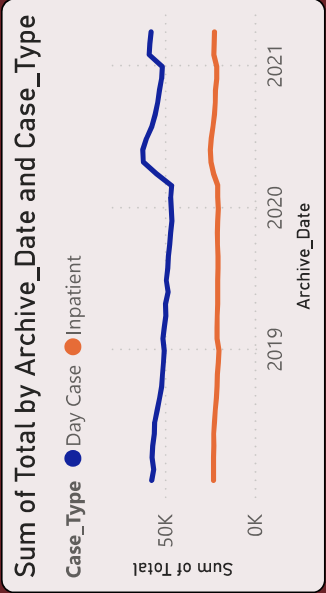
Specialty_Name

All



Average

Median



Orthopaedics	81.00
Avg/Med Wait List	
Otolaryngology (ENT)	82.00
Avg/Med Wait List	
Paed Orthopaedic	139.50
Avg/Med Wait List	

Archive_Date

31-01-2018

31-03-2021

Case_Type

All

Specialty_Name

All

Age_Profile

All

Time_Bands

All

Detailed View

Archive_Date	Day Case	Inpatient	Outpatient	Total
<div>31 March 2021</div>	57631	22342	628756	708729
<div>65+</div>	19237	6576	151579	177392
<div>Vascular Surgery</div>			5736	5736
18 Months +			1411	1411
15-18 Months			387	387
12-15 Months			511	511
9-12 Months			398	398
6-9 Months			825	825
3-6 Months			993	993
0-3 Months			1211	1211
<div>Urology</div>			10176	10176
18 Months +			3180	3180
15-18 Months			844	844
12-15 Months			960	960
9-12 Months			647	647
6-9 Months			1071	1071
3-6 Months			1610	1610
0-3 Months			1864	1864
<div>Small Volume Specialities</div>			14	14
9-12 Months			2	2
Total	2059882	845348	21735739	24640969