

Financial Dashboard

Years

☐ 2019☐ 2020

Quarter

☐ QTR 1☐ QTR 2☐ QTR 3☐ QTR 4

Rank

☐ Store 1☐ Store 2☐ Store 3☐ Store 4☐ Store 5

127M

Total_Revenue

39.04K

AverageRevenue

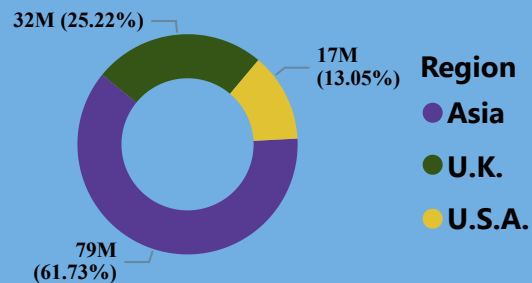
3264

TotalCountry

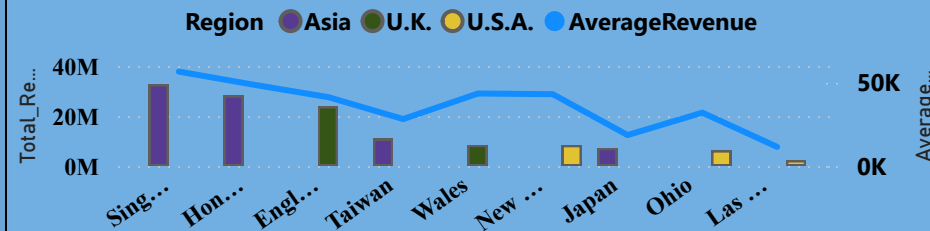
3264

TotalTransaction

Total_Revenue by Region



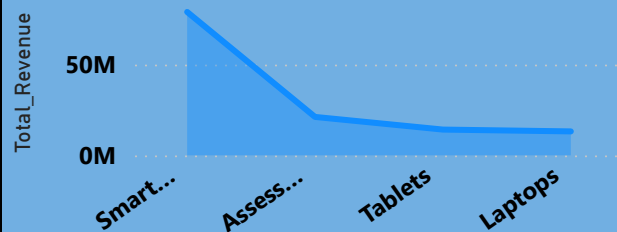
Total_Revenue and AverageRevenue by Country and Region



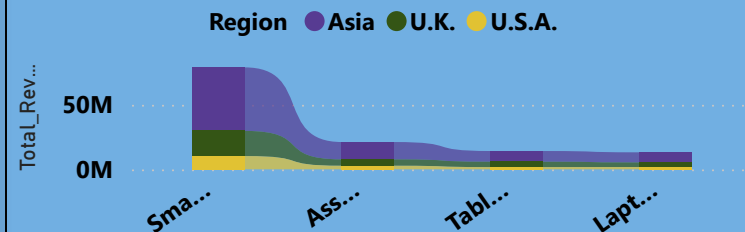
Total_Revenue by Store



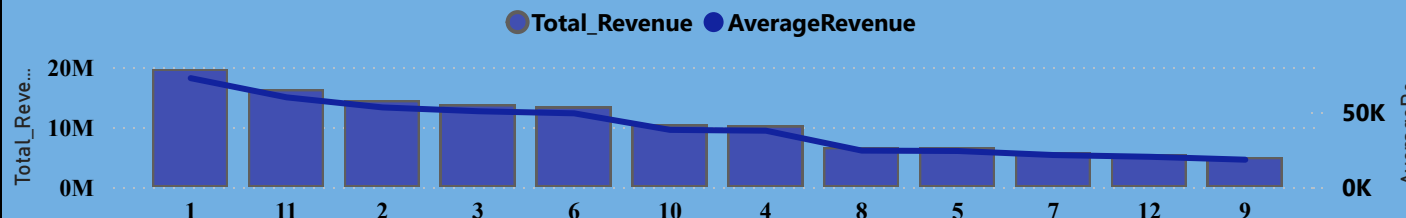
Total_Revenue by Products



Total_Revenue by Products and Region



Total_Revenue and AverageRevenue by Month



First Name TotalTransaction Total_Revenue

First Name	TotalTransaction	Total_Revenue
Aaron	192	2163329
Andrew	192	20920686
Bryan	192	8273187
Claire	192	6930941
Dennis	192	8649489
Edson	192	3453301
Emma	192	2200991
George	192	6147847
Jansen	192	13743773
Jason	192	8313979
Louis	192	19008613
Michelle	192	3384743
Simon	192	3112140
Total	3264	127414059