



BANK LOAN REPORT | SUMMARY

Menu

- Summary
- Overview
- Details

Purpose

All

Grade

All

State

All

TOTAL LOAN APPLICATIONS

38.6K

MTD
4.3K

MoM
2.7%

TOTAL FUNDED AMOUNT

\$435.8M

MTD
\$54.0M

MoM
13.0%

TOTAL AMOUNT RECEIVED

\$473.1M

MTD
\$58.1M

MoM
15.8%

Average Interest Rate

12.05%

MTD
12.4%

MoM
3.5%

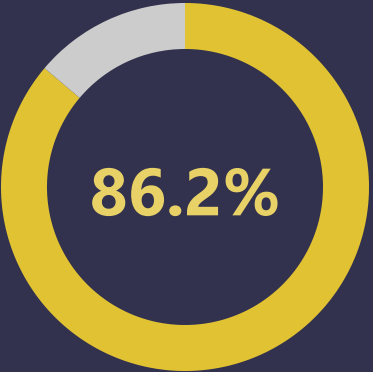
Average DTI

13.3%

MTD
13.7%

MoM
2.7%

Good Loan Issued



Good Loan Applications

33K

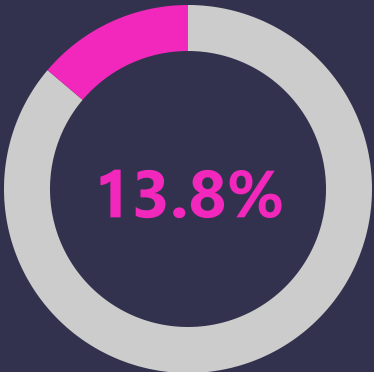
Good Loan Funded Amount

\$370.2M

Good Loan Received Amount

\$435.8M

Bad Loan Issued



Bad Loan Applications

5.3K

Bad Loan Funded Amount

\$65.5M

Bad Loan Received Amount

\$37.3M

Loan Status							
Loan Status	Total Loan Applications	Total Funded Amount	Total Amount Received	MTD Funded Amount	MTD Received Amount	Average Interest Rate	Average DTI
Fully Paid	32145	\$35,13,58,350	\$41,15,86,256	\$4,13,02,025	\$4,78,15,851	11.64%	13.17%
Current	1098	\$1,88,66,500	\$2,41,99,914	\$39,46,625	\$49,34,318	15.10%	14.72%
Charged Off	5333	\$6,55,32,225	\$3,72,84,763	\$87,32,775	\$53,24,211	13.88%	14.00%
Total	38576	\$43,57,57,075	\$47,30,70,933	\$5,39,81,425	\$5,80,74,380	12.05%	13.33%



BANK LOAN REPORT | OVERVIEW

- Menu
- Summary
- Overview
- Details

Select Measures

Total_Funded_Amo... ▾

Good vs Bad Loan

All ▾

Grade

All ▾

State

All ▾

TOTAL LOAN APPLICATIONS

38.6K

MTD 4.3K MoM 2.7%

TOTAL FUNDED AMOUNT

\$435.8M

MTD \$54.0M MoM 13.0%

TOTAL AMOUNT RECEIVED

\$473.1M

MTD \$58.1M MoM 15.8%

Average Interest Rate

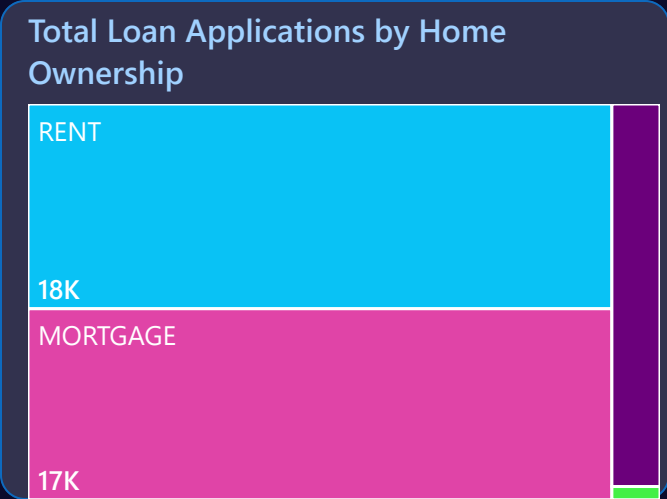
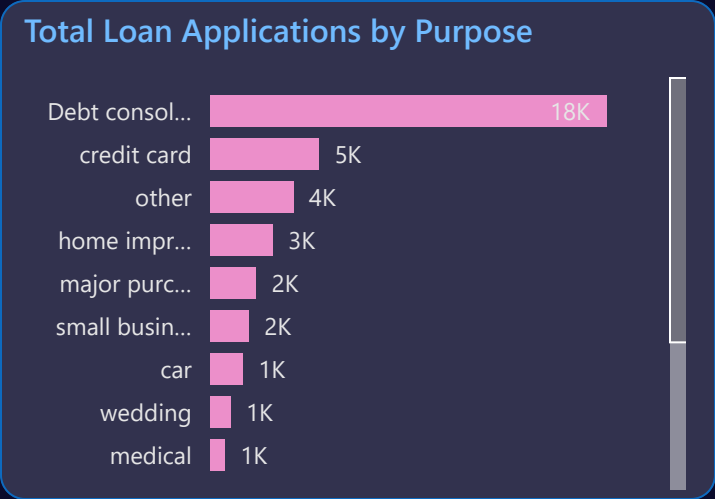

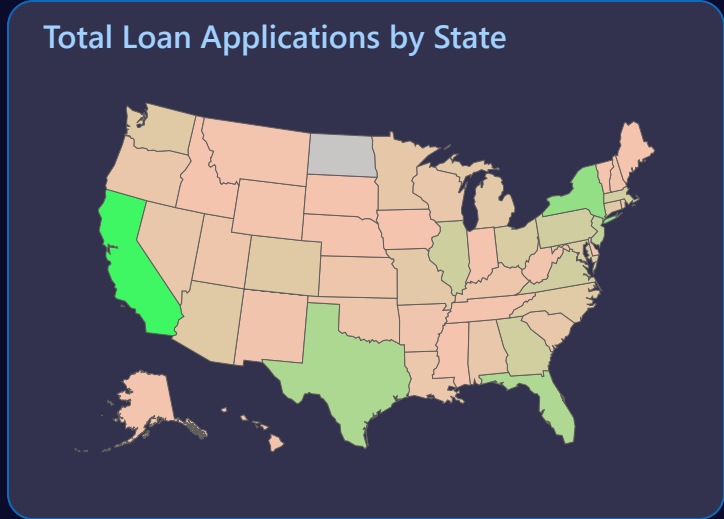
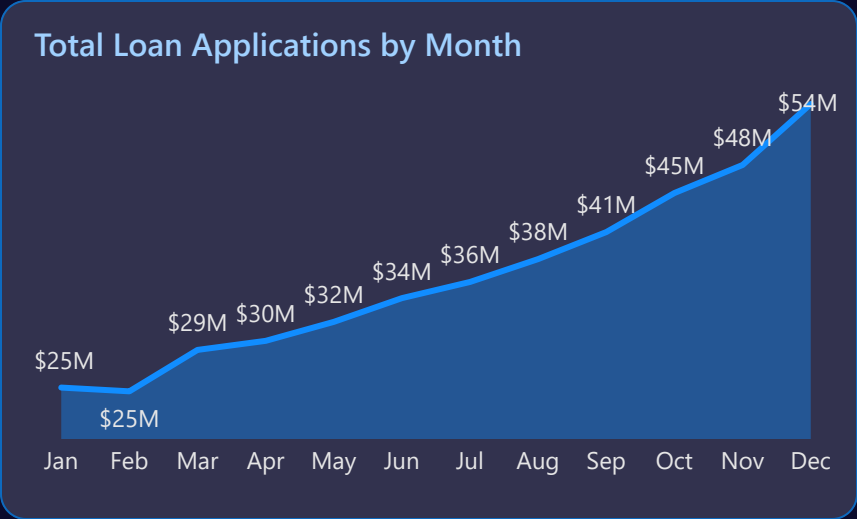
12.05%

MTD 12.4% MoM 3.5%

Average DTI

13.3%

MTD 13.7% MoM 2.7%





BANK LOAN REPORT | DETAILS

TOTAL LOAN APPLICATIONS

38.6K

MTD

4.3K

MoM

2.7%

TOTAL FUNDED AMOUNT

\$435.8M

MTD

\$54.0M

MoM

13.0%

TOTAL AMOUNT RECEIVED

\$473.1M

MTD

\$58.1M

MoM

15.8%

Average Interest Rate

12.05%

MTD

12.4%

MoM

3.5%

Average DTI

13.3%

MTD

13.7%

MoM

2.7%

Menu

Summary

Overview

Details

Good vs Bad Loan

All



Grade

All



State

All



Id	Purpose	Home Ownership	Grade	Sub grade	Issue date	Funded Amount	Interest Rate	Sum of installment	Amount Collection
54734	Debt consolidation	RENT	B	B4	09 August 2021	\$25,000	11.89%	\$829.1	\$29,330
55742	credit card	RENT	B	B5	08 May 2021	\$7,000	10.71%	\$228.2	\$8,216
57245	Debt consolidation	OWN	C	C2	10 March 2021	\$1,200	13.11%	\$40.5	\$1,458
57416	Debt consolidation	RENT	C	C3	09 November 2021	\$10,800	13.57%	\$366.9	\$13,208
58915	Debt consolidation	RENT	B	B3	08 April 2021	\$7,500	10.08%	\$162.3	\$5,844
59006	credit card	MORTGAGE	C	C5	09 September 2021	\$3,000	14.26%	\$102.9	\$3,705
61390	credit card	MORTGAGE	A	A5	10 February 2021	\$4,000	7.88%	\$125.1	\$4,452
61419	Debt consolidation	RENT	D	D2	10 February 2021	\$5,600	14.96%	\$194.0	\$6,475
62102	Debt consolidation	RENT	B	B1	10 April 2021	\$3,200	9.88%	\$103.1	\$3,414
65426	car	MORTGAGE	B	B1	09 August 2021	\$4,000	11.14%	\$131.2	\$2,755
65640	home improvement	MORTGAGE	C	C2	08 May 2021	\$5,000	11.34%	\$87.2	\$3,154
66431	Debt consolidation	RENT	B	B5	09 February 2021	\$2,525	12.21%	\$84.1	\$3,028
66749	Debt consolidation	MORTGAGE	C	C4	08 December 2021	\$10,625	13.47%	\$360.4	\$12,975
66943	Debt consolidation	RENT	B	B4	10 August 2021	\$2,800	11.49%	\$61.6	\$3,144
66964	Debt consolidation	MORTGAGE	D	D3	08 June 2021	\$7,500	13.24%	\$253.6	\$9,129
67503	Debt consolidation	MORTGAGE	A	A4	09 October 2021	\$10,000	8.59%	\$316.1	\$11,280
68163	small business	MORTGAGE	A	A3	10 February 2021	\$3,000	7.14%	\$92.8	\$3,342
Total						\$43,57,57,075	464795.72%	\$1,26,09,065.7	\$47,30,70,933