

HR ANALYTICS DASHBOARD

Human Resources

Research &
Development

Sales

Count of Employee

1413

Attrition

229

Attrition Rate

16.2%

Avg Age

37

Avg Salary

6.5K

Avg Years

7.0

Attrition by Gender

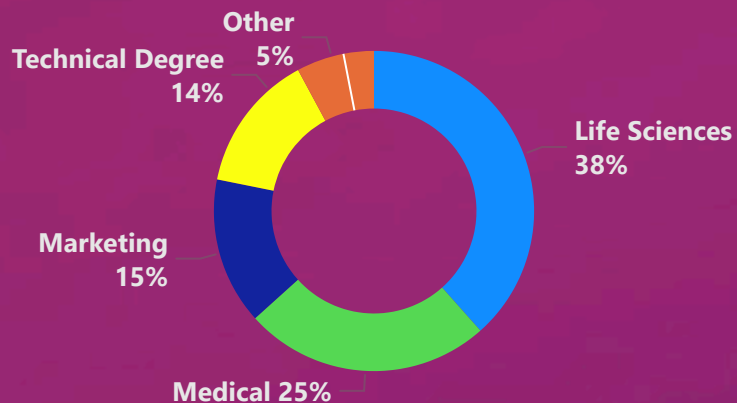
Male

145

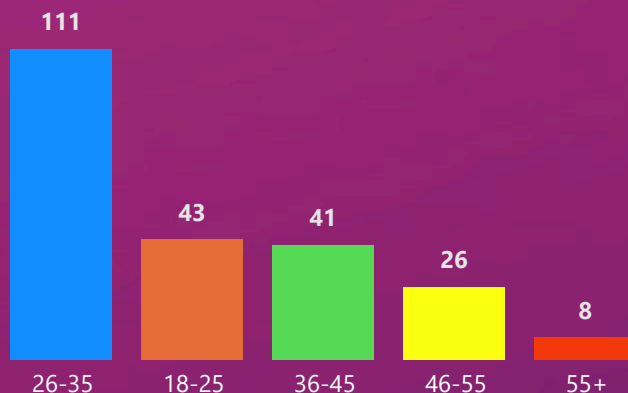
Female

84

Attrition by Education



Attrition by Age



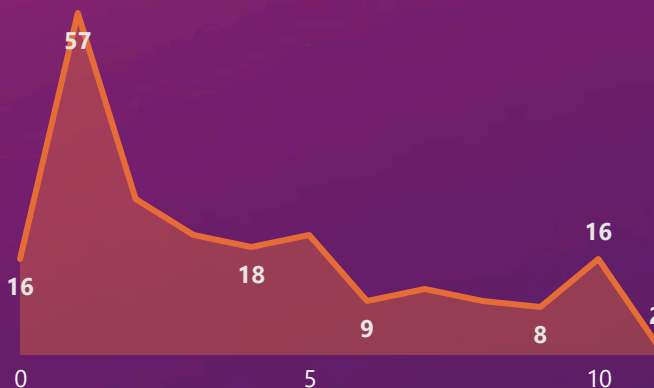
Job Satisfaction

JobRole	1	2	3	4	Total
Sales Representative	7	10	9	7	33
Sales Executive	16	9	18	12	55
Research Scientist	11	10	14	9	44
Research Director	0	1	1	0	2
Manufacturing Director	2	2	3	2	9
Manager	1	2	1	1	5
Laboratory Technician	18	8	21	13	60
Human Resources	5	2	3	2	12
Healthcare Representative	2	2	1	4	9
Total	62	46	71	50	229

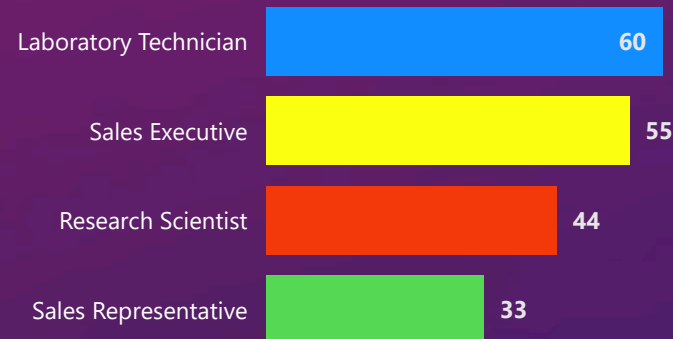
Attrition by Salary



Attrition by Years at Company



Attrition by Job Role

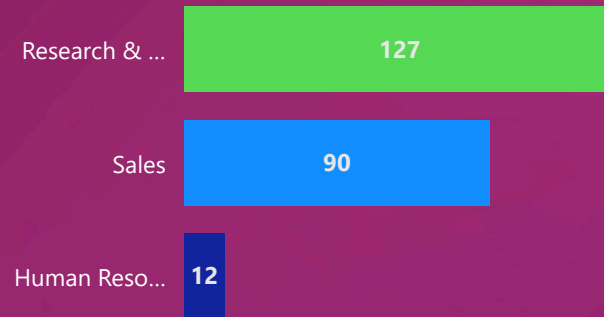


Human Resources

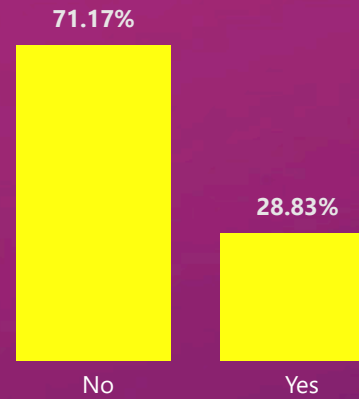
Research & Development

Sales

Attrition by Department



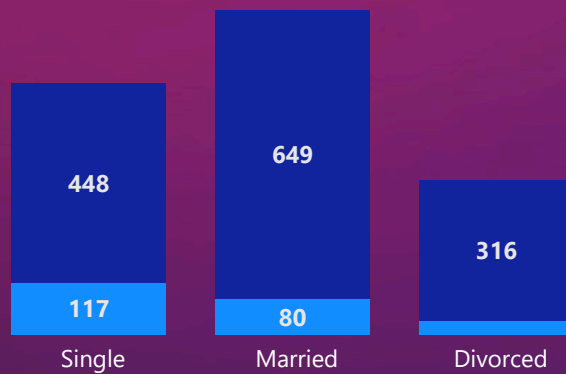
Attrition by Overtime



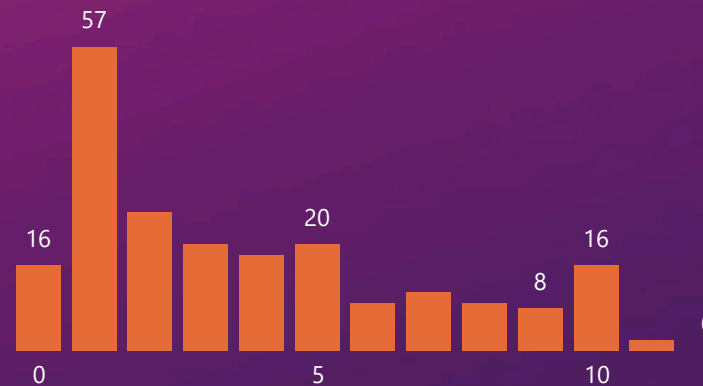
Attrition by distance from home



Attrition by Marital Status



Attrition by Years At Company



Attrition by Salary hike

