

TABLE BOOK

Select all

No

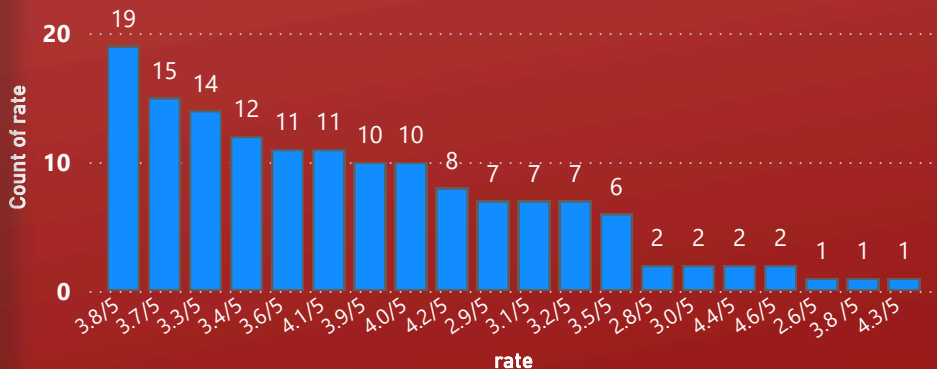
Yes

RESTURANTS

All

ANALYSIS REPORT

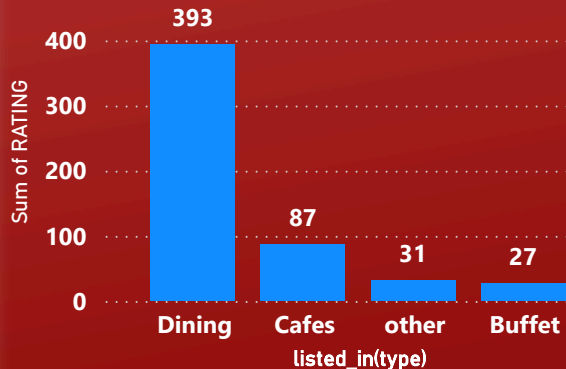
Distribution Of Rating



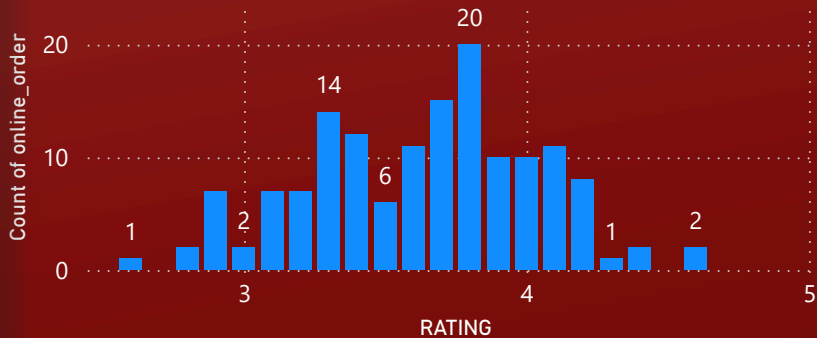
Average of RATING by Cost(for two people)



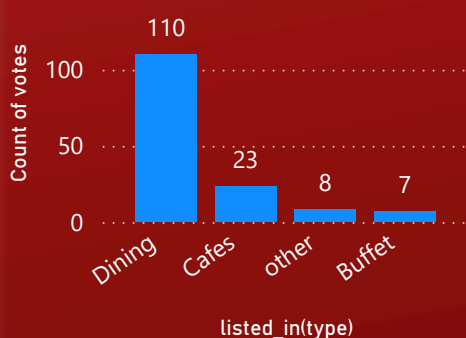
RATING by listed\_in(type)



RATING By Online Order



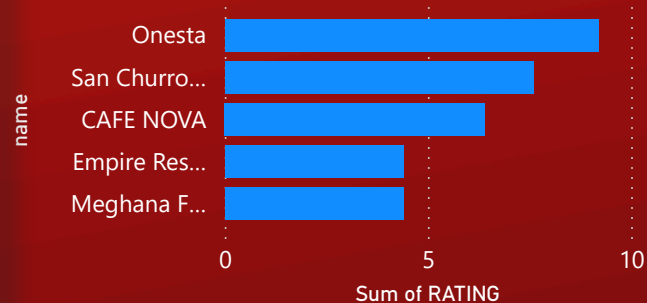
votes by listed\_in(type)



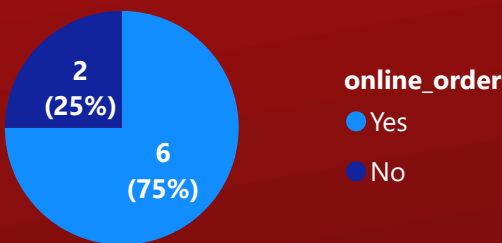
TABLE

listed_in(type)	Sum of RATING	Sum of approx cost(for two people)	Sum of votes
Buffet	26.90	4700	3028
other	31.30	5350	9367
Cafes	86.60	12550	6434
Dining	392.90	39300	20363
Total	537.70	61900	39192

Top 5(Rated) Restaurants



COUNT OF ONLINE & OFFLINE ORDER



AVERAGE TABLE

listed_in(type)	Avg Rating	Avg Cost	Avg Vote
Buffet	3.84	671.43	432.57
Cafes	3.77	545.65	279.74
Dining	3.57	357.27	185.12
other	3.91	668.75	1,170.88
Total	3.63	418.24	264.81