

# Credit Card Transaction Report

Revenue  
**55.3M**

Total Interest  
**7.8M**

Trans Count  
**655.7K**

Transaction Amt  
**44.5M**

Q4

Q2

F

Q3

Q1

M

Week\_Start\_Date

All

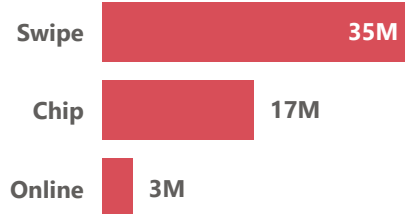
Med

Low

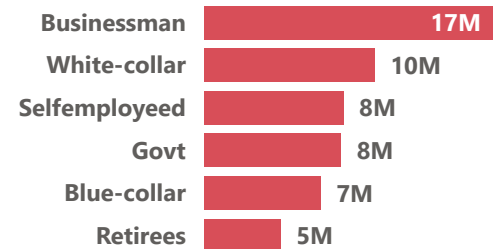
High

Card_Category	Sum of Revenue	Sum of Total_Trans_Amt	Sum of Interest_Earned
Platinum	1135608	953314	161629
Gold	2454072	2024078	373784
Silver	5586332	4586746	812081
Blue	46139398	36957875	6495888
Total	55315410	44522013	7843382

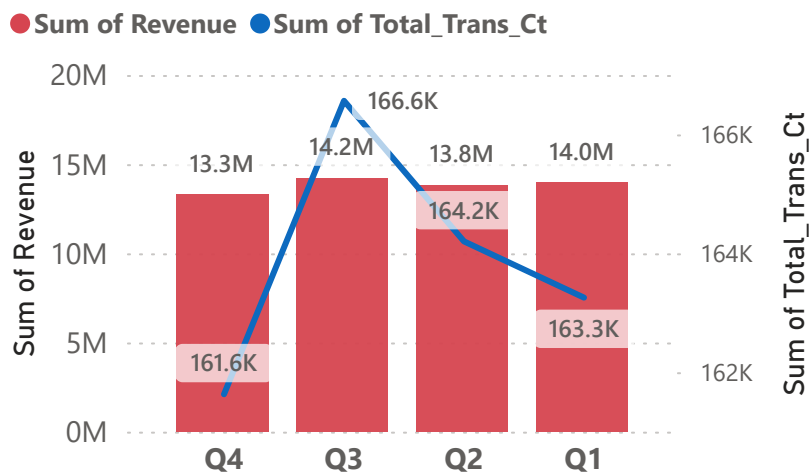
Revenue by Use Chip



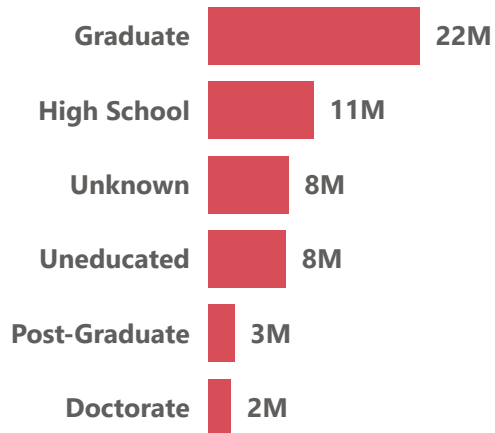
Revenue by Job



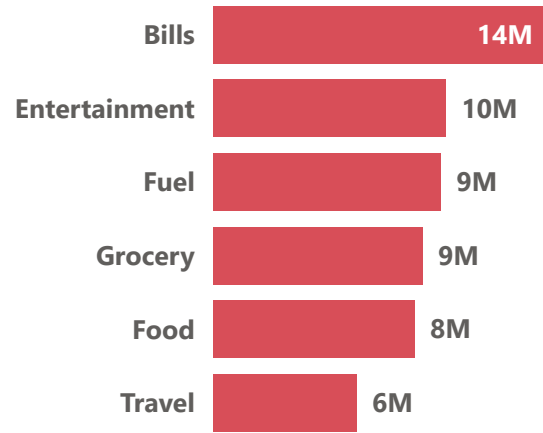
QTR Revenue and Total Tran Count



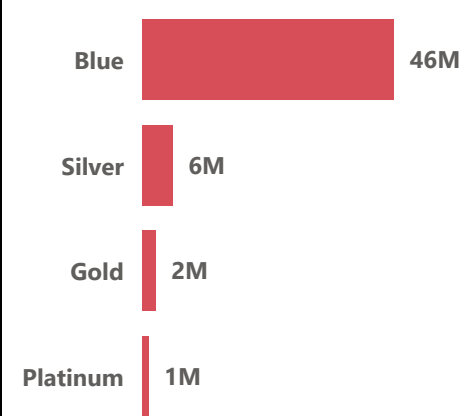
Revenue by Education



Revenue by Exp Type



Revenue by Card Category



# Credit Card Customer Report

Q4

Q3

Q2

Q1

Week\_Start\_Date

All

Revenue  
55.3M

Total Interest  
7.8M

Income  
575.9M

CSS  
3.19

M

30M

F

25M

Swipe

Online

Chip

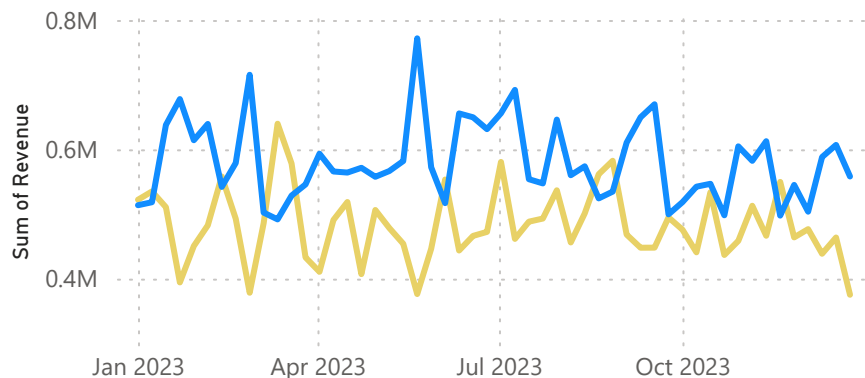
Silver

Blue

Gold

Platinum

Revenue by week



Customer_Job	Sum of Income	Sum of Interest_Earned	Sum of Revenue
Retirees	48675030	630359	4535184
Blue-collar	72262158	952801	6904279
Selfemployeed	75313288	1119742	8261758
Govt	88773989	1160016	8111701
White-collar	103930055	1441074	10114656
Businessman	186959919	2539390	17387832
Total	575914439	7843382	55315410

Revenue by Marital Status

Married

12.6M

15.4M

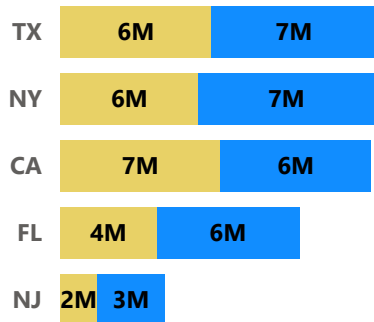
Single

10.8M

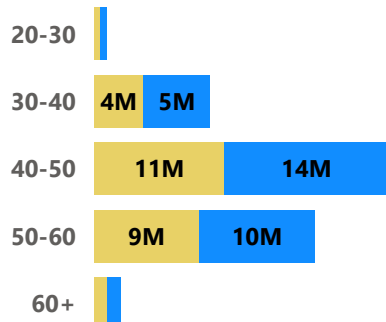
12.5M

Unknown


Top 5 States



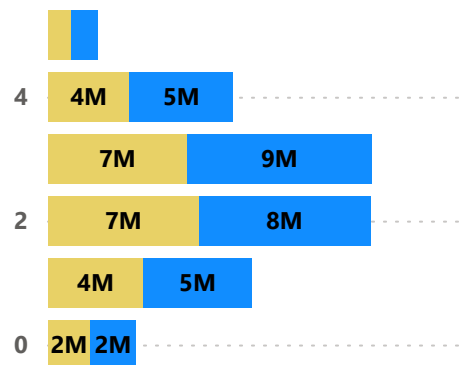
Revenue by Age Group



Revenue by Income Group



Revenue by Dependent



Revenue by Education

