

Credit Card Transaction Report

Revenue

57M

Total Interest

7.98M

Total Trascation

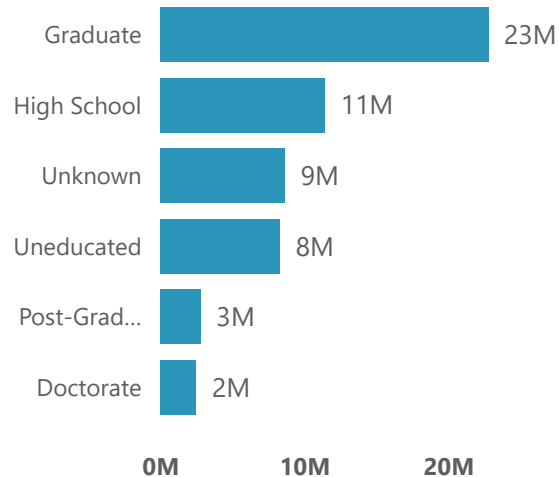
46M

Trascation Count

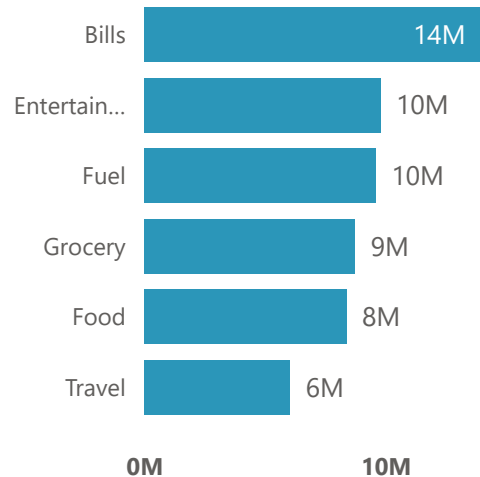
667K

Card_Category	Revenue	Interest Earned	Annual Fees
Blue	47188612	66,14,172.62	2733690
Silver	5659109	8,21,922.98	189590
Gold	2533682	3,84,755.16	57565
Platinum	1135608	1,61,629.05	20665
Total	56517011	79,82,479.81	3001510

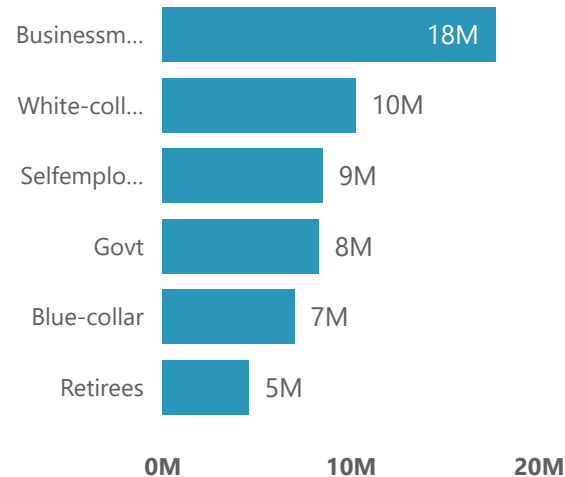
Revenue by Education



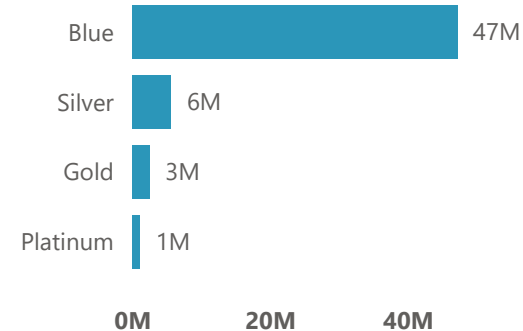
Revenue by Expenditure Type



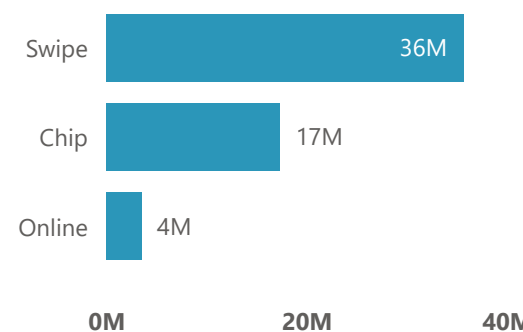
Revenue by Customer Job



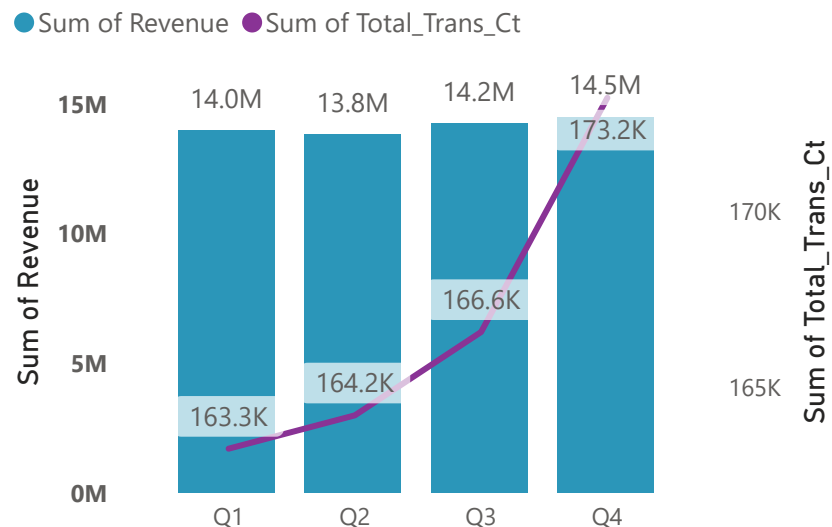
Revenue by Card Category



Revenue by Use



OTR Revenue and Total Trans Count



Credit Card Customer Report

Q4

Q3

Q2

Q1

Week Start Date

All

Gold

Silver

Blue

Platin...

Swipe

Online

Chip

Revenue

57M

Total Interest

7.98M

Income

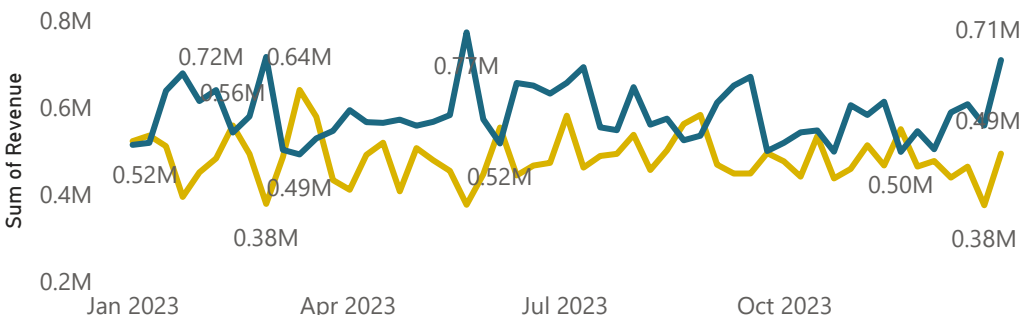
588M

CSS

3.19

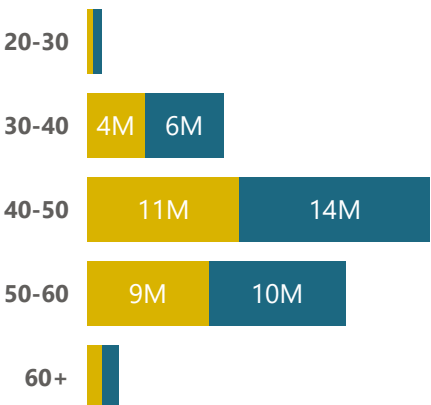
Revenue By Week

Gender ● F ● M



Revenue by Age Group

Gender ● F ● M



M

31M

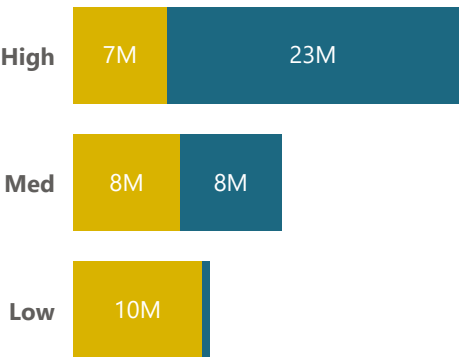
F

26M

Customer_Job	Revenue	Interest Earned	Annual Fees
Businessman	17697472	25,84,604.01	573985
White-collar	10283124	14,64,690.92	458745
Selfemployed	8542826	11,41,510.40	761015
Govt	8335534	11,82,230.84	451730
Blue-collar	7040606	9,67,751.42	469925
Retirees	4617448	6,41,692.22	286110
Total	56517011	79,82,479.81	3001510

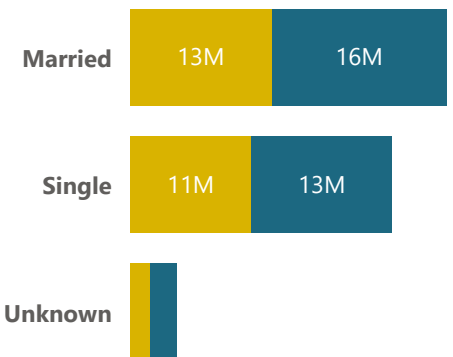
Revenue by Income Group

Gender ● F ● M

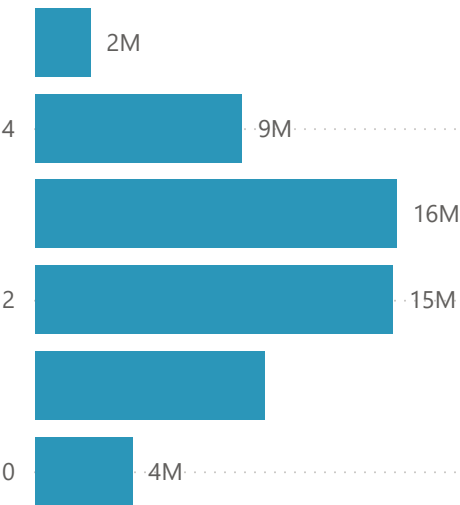


Revenue by Marital Status

Gender ● F ● M

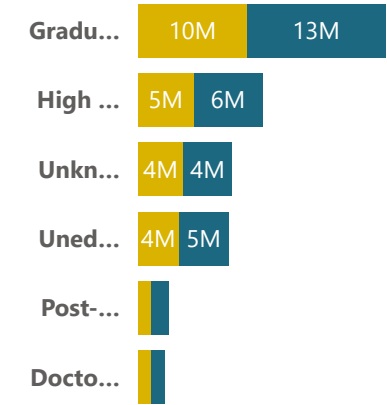


Revenue by Dependant Count



Revenue by Education

Gender ● F ● M



Top 5 Status By Revenue

Gender ● F ● M

