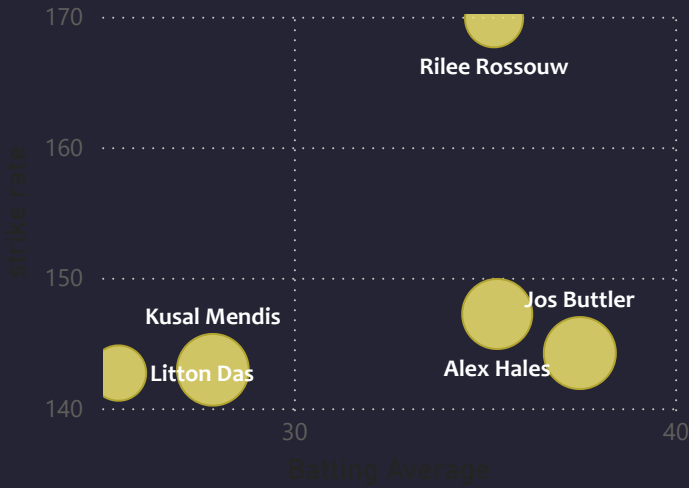
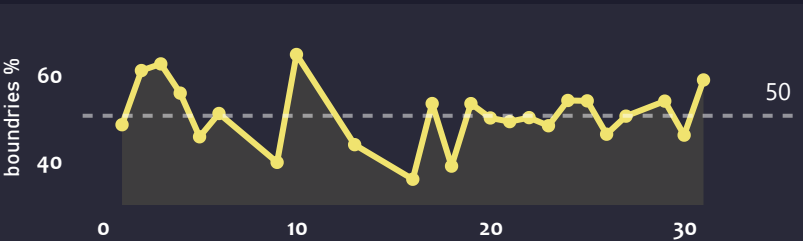
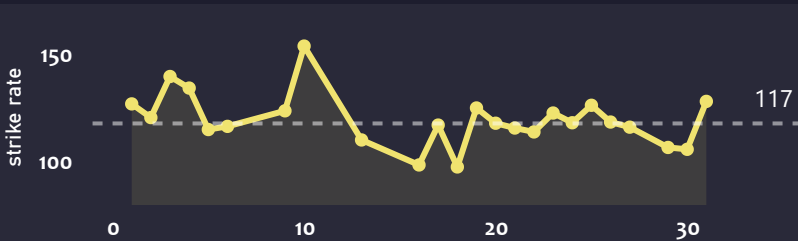
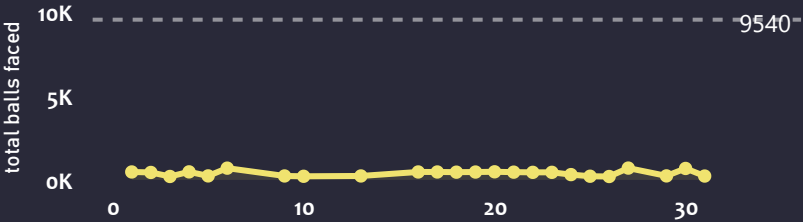
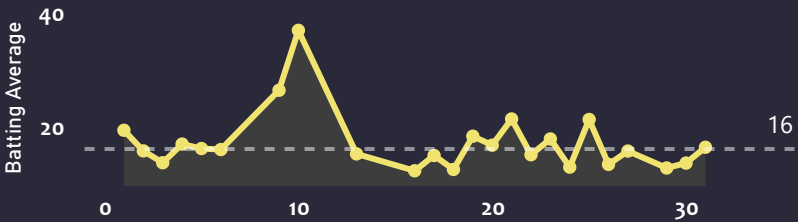


Select Player(s) by clicking the player's name to see their individual or combined strength.

Openers

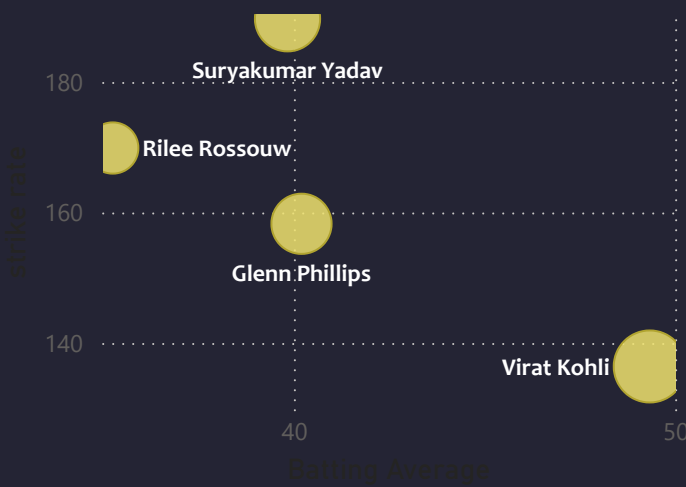
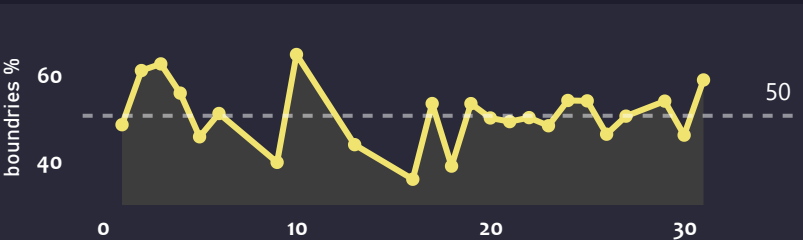
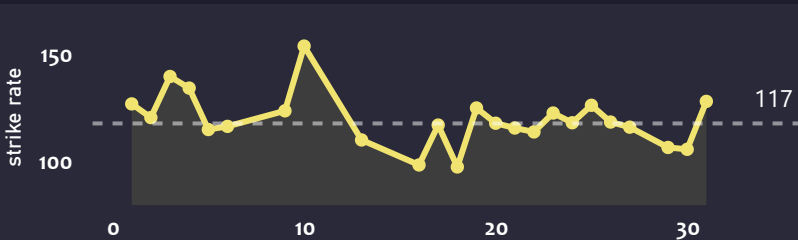
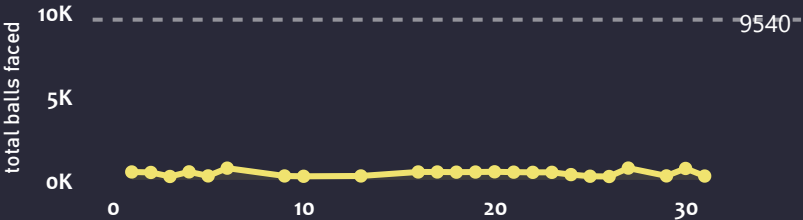
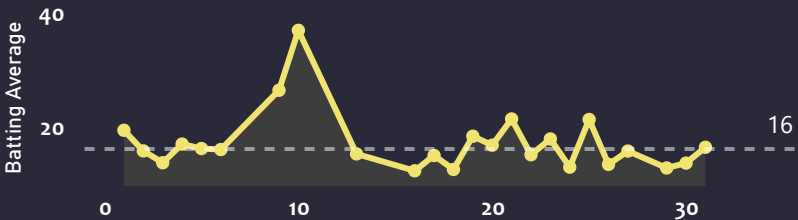
Name	Team	battingStyle	Batting Position	Innings Batted	Runs	Balls faced	strike rate	Batting Average	boundries %
Alex Hales	England	Right hand Bat	2.00	6	212	144	147.22	35.33	64.15
Jos Buttler	England	Right hand Bat	1.00	6	225	156	144.23	37.50	61.33
Kusal Mendis	Sri Lanka	Right hand Bat	2.00	8	223	156	142.95	27.88	57.40
Litton Das	Bangladesh	Right hand Bat	3.00	5	127	89	142.70	25.40	58.27
Rilee Rossouw	South Africa	Left hand Bat	3.00	4	141	83	169.88	35.25	63.83



Select Player(s) by clicking the player's name to see their individual or combined strength.

Anchors

Name	Team	battingStyle	Batting Position	Innings Batted	Runs	Balls faced	strike rate	Batting Average	boundries %
Glenn Phillips	New Zealand	Right hand Bat	4.00	5	201	127	158.27	40.20	61.69
Rilee Rossouw	South Africa	Left hand Bat	3.00	4	141	83	169.88	35.25	63.83
Suryakumar Yadav	India	Right hand Bat	4.00	6	239	126	189.68	39.83	66.11
Virat Kohli	India	Right hand Bat	3.00	6	296	217	136.41	49.33	50.00



qualifier

Super_12

Power Hitter

Anchors

Finishers

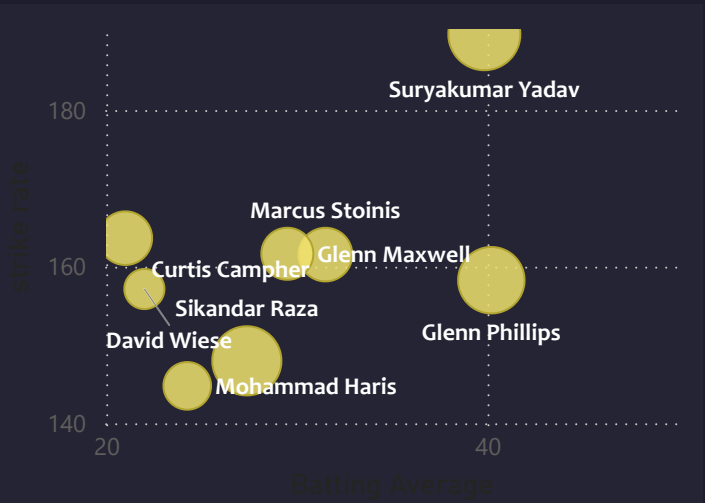
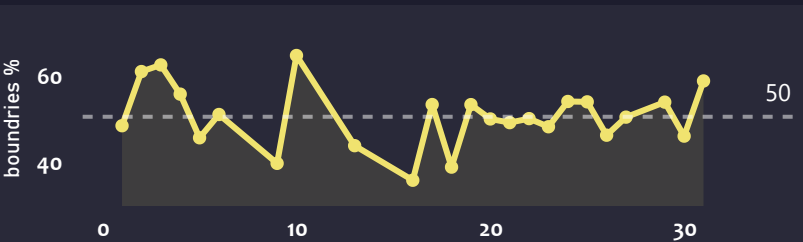
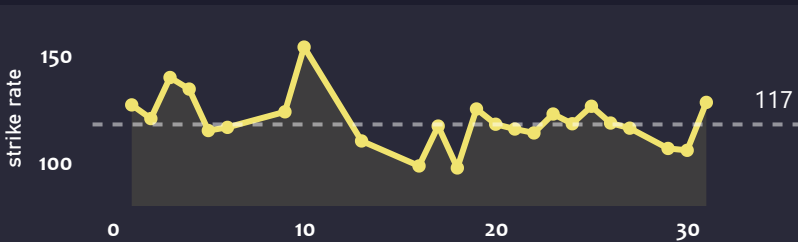
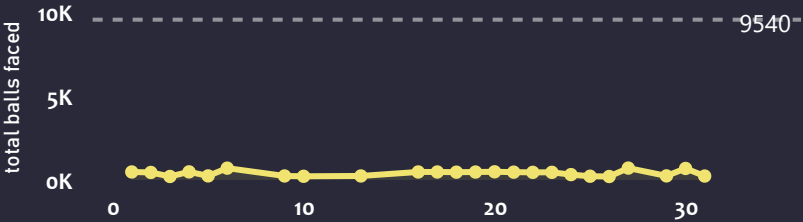
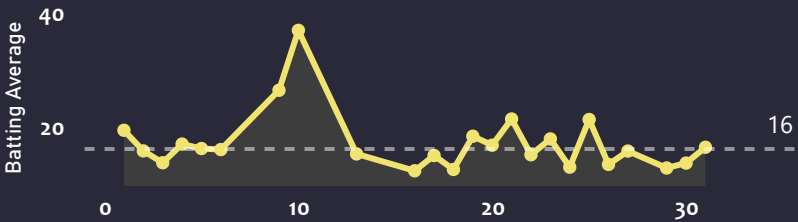
All Rounders

Fast Bowlers

Select Player(s) by clicking the player's name to see their individual or combined strength.

Finishers

Name	Team	battingStyle	Batting Position	Innings Batted	Runs	Balls faced	strike rate	Batting Average	boundries %
Sikandar Raza	Zimbabwe	Right hand Bat	5.00	8	219	148	147.97	27.38	59.36
Curtis Campher	Ireland	Right hand Bat	6.00	6	126	77	163.64	21.00	47.62
Marcus Stoinis	Australia	Right hand Bat	5.00	4	126	78	161.54	31.50	65.08
Glenn Maxwell	Australia	Right hand Bat	5.00	4	118	73	161.64	29.50	67.80
David Wiese	Namibia	Right hand Bat	7.00	3	66	42	157.14	22.00	51.52



qualifier

Super_12

Power Hitter

Anchors

Finishers

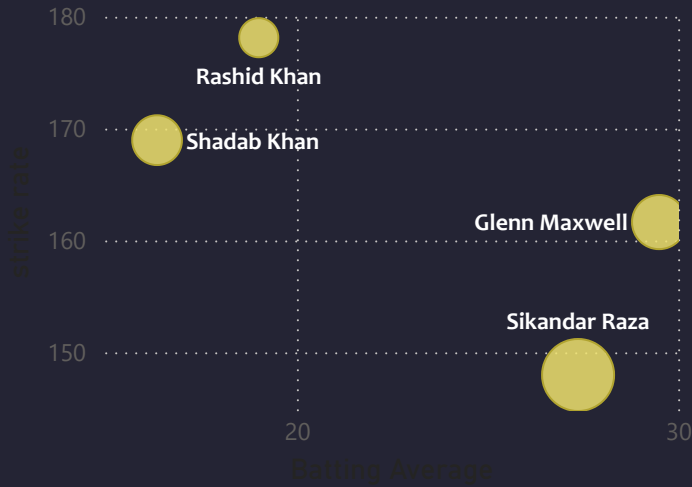
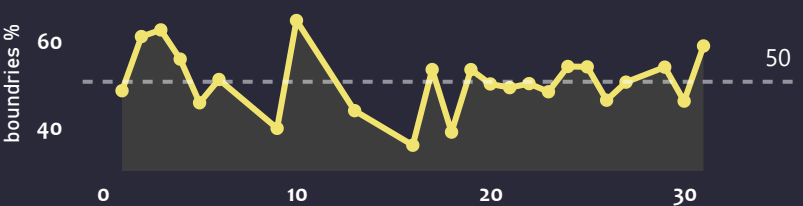
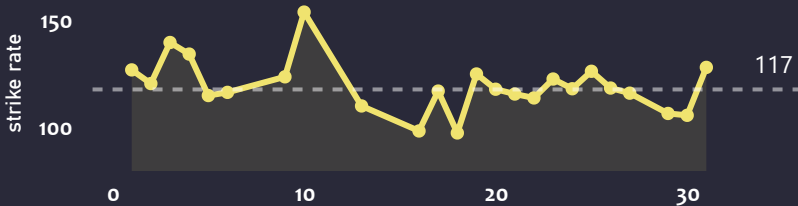
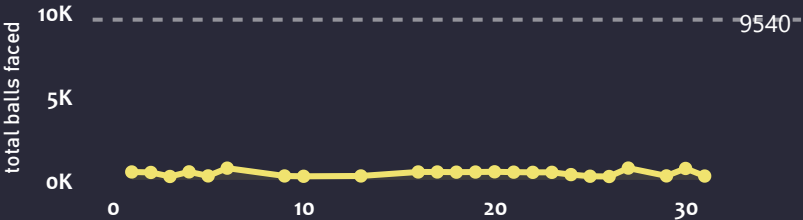
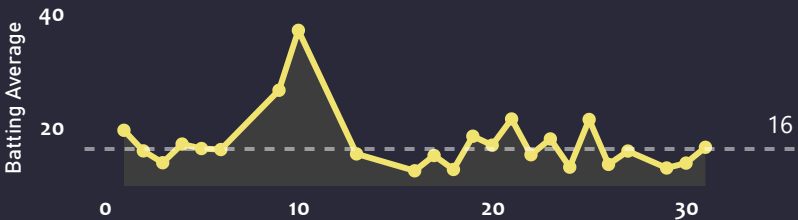
All Rounders

Fast Bowlers

All Rounder

Select Player(s) by clicking the player's name to see their individual or combined strength.

Name	Team	battingStyle	bowlingStyle	Innings Batted	Runs	total innings bowled	strike rate	total wickets	economy
Sikandar Raza	Zimbabwe	Right hand Bat	Right arm Offbreak	8	219	8	147.97	10	6.89
Glenn Maxwell	Australia	Right hand Bat	Right arm Offbreak	4	118	2	161.64	3	5.73
Shadab Khan	Pakistan	Right hand Bat	Legbreak	6	98	7	168.97	11	6.46
Rashid Khan	Afghanistan	Right hand Bat	Legbreak Googly	3	57	3	178.13	4	6.42



qualifier

Super_12

Power Hitter

Anchors

Finishers


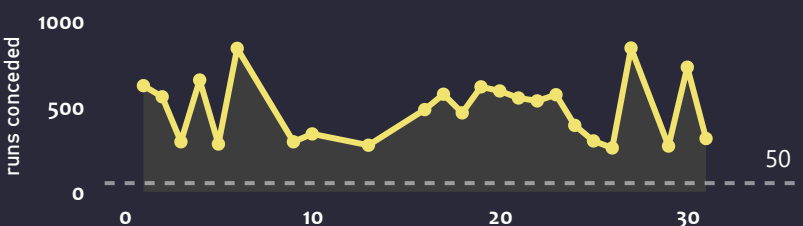
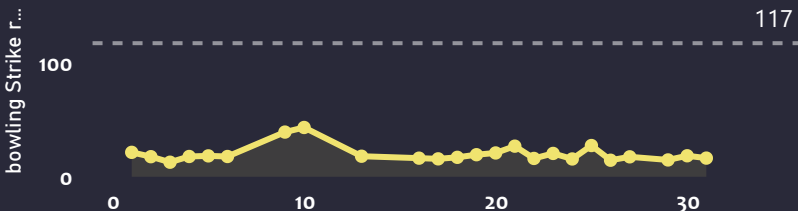
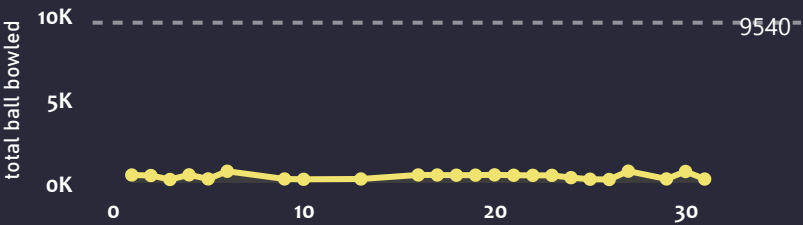
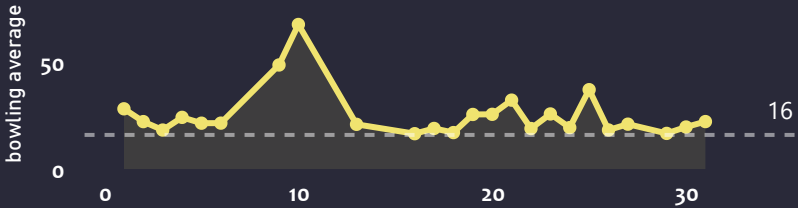
All Rounders

Fast Bowlers

All Rounder

Select Player(s) by clicking the player's name to see their individual or combined strength.

Name	team	bowlingStyle	total innings bowled	runs conceded	total wickets	bowling average	total ball bowled	economy	bowling Strike rate	dot ball %
Tim Southee	New Zealand	Right arm Medium fast	5	114	7	16.29	104	6.27	14.86	50.00
Shaheen Shah Afridi	Pakistan	Left arm Fast	7	155	11	14.09	151	6.09	13.73	46.36
Sam Curran	England	Left arm Medium fast	6	148	13	11.38	136	6.63	10.46	48.53
Josh Little	Ireland	Left arm Fast medium	7	189	11	17.18	162	6.94	14.73	41.98
Anrich Nortje	South Africa	Right arm Fast	5	94	11	8.55	105	5.27	9.55	55.24



Aaron Finch

Allrounder

Aaron Finch

Afghanistan

13.65

AVG balls faced

15.98

Batting AVG

50.34

boundries %

117.08

strike rate

Batting AVG

T20I # 1823

13.53

T20I # 1825

10.79

T20I # 1826

14.39

T20I # 1828

15.26

T20I # 1830

15.53

T20I # 1832

10.14

Batting S/R

T20I # 1823

109.83

T20I # 1825

85.77

T20I # 1826

112.12

T20I # 1828

120.33

T20I # 1830

97.90

T20I # 1832

95.52

AVG Ball
Faced

T20I # 1823

12.32

T20I # 1825

12.58

T20I # 1826

12.83

T20I # 1828

12.68

T20I # 1830

15.87

T20I # 1832

10.62

Boundry %

T20I # 1823

38.91

T20I # 1825

31.22

T20I # 1826

54.05

T20I # 1828

52.41

T20I # 1830

32.62

T20I # 1832

45.07

Select your Final 11

- ☐ Aaron Finch
- ☐ Aayan Afzal Kh...
- ☐ Adam Zampa
- ☐ Adil Rashid
- ☐ Afif Hossain
- ☐ Ahmed Raza
- ☐ Aiden Markram
- ☐ Akeal Hosein
- ☒ Alex Hales
- ☐ Alishan Sharafu
- ☐ Alzarri Joseph
- ☐ Andy Balbirnie
- ☒ Anrich Nortje
- ☐ Arshdeep Singh
- ☐ Aryan Lakra
- ☐ Ashton Agar
- ☐ Asif Ali
- ☐ Axar Patel
- ☐ Azmatullah O...

Name	Team	BattingStyle	BowlingStyle	PlayingRole	Batting AVG	Batting S/R	Economy	Bowling S/R	Bowling AVG	Sum of Custom batting order
▼										
Virat Kohli	India	Right hand Bat	Right arm Medium	Top order Batter	49.33	136.41				3
Tim Southee	New Zealand	Right hand Bat	Right arm Medium fast	Bowler	2.50	166.67	6.27	14.86	16.29	0
Suryakumar Yadav	India	Right hand Bat	Right arm Medium, Right arm Offbreak	Batter	39.83	189.68				4
Sam Curran	England	Left hand Bat	Left arm Medium fast	Allrounder	6.00	85.71	6.63	10.46	11.38	9
Rashid Khan	Afghanistan	Right hand Bat	Legbreak Googly	Bowling Allrounder	19.00	178.13	6.42	18.00	19.25	8
Marcus Stoinis	Australia	Right hand Bat	Right arm Medium	Batting Allrounder	31.50	161.54	9.25	54.00	87.00	6
Jos Buttler	England	Right hand Bat		Wicketkeeper Batter	37.50	144.23				1
Glenn Phillips	New Zealand	Right hand Bat	Right arm Offbreak	Wicketkeeper Batter	40.20	158.27				5
Glenn Maxwell	Australia	Right hand Bat	Right arm Offbreak	Batting Allrounder	29.50	161.64	5.73	6.33	6.33	6
Anrich Nortje	South Africa	Right hand Bat	Right arm Fast	Bowler	2.50	83.33	5.27	9.55	8.55	11
Alex Hales	England	Right hand Bat	Right arm Medium	Opening Batter	35.33	147.22				2