

Credit Card Transaction

week_start_date

All

F

M

Q4

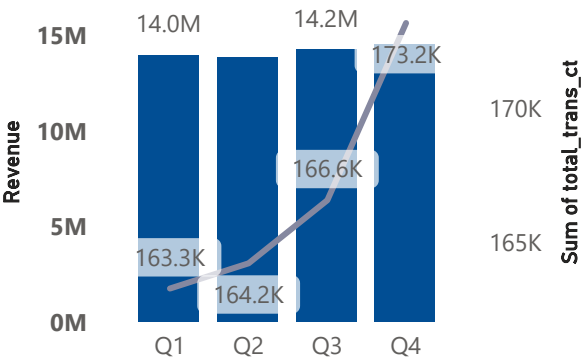
Q3

Q2

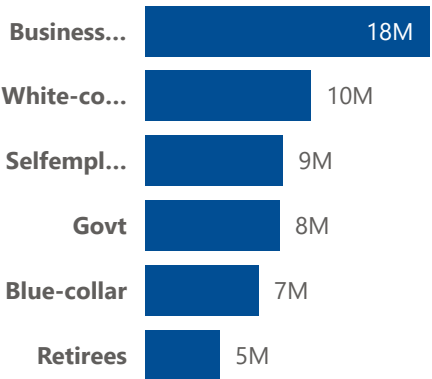
Q1

QTR Revenue and total Transection Count

Sum of Revenue Sum of total_trans_ct



Revenue by Customer Job



Revenue

57M

Total Interest

8M

Amount

46M

Count

667K

card_category	Sum of Revenue	Sum of total_trans_amt	Sum of interest_earned
Blue	47188612	37840749	6614173
Gold	2533682	2091362	384755
Platinum	1135608	953314	161629
Silver	5659109	4647596	821923
Total	56517011	45533021	7982480

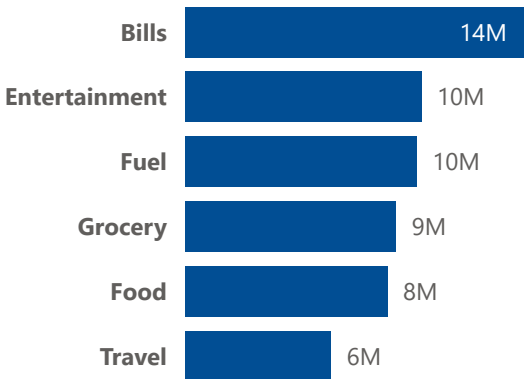
Gold

Silver

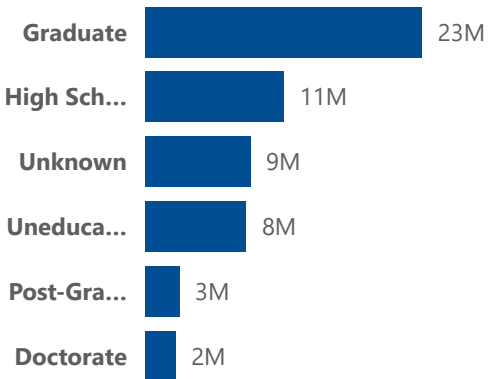
Blue

Platinum

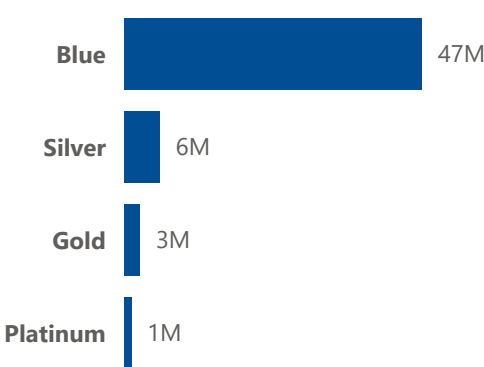
Revenue by Expenditure type



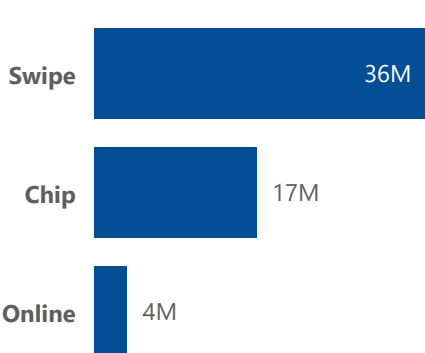
Revenue by Education



Customer According Cost



Revenue by Use Chip



Low

Med

High

Credit Card Customer Report

Revenue
588M

Total Interest
8M

Income
588M

CSS
3.19

M 31M

F 26M

Q4

Q3

Q2

Q1

week_start_date

All

Gold

Silver

Blue

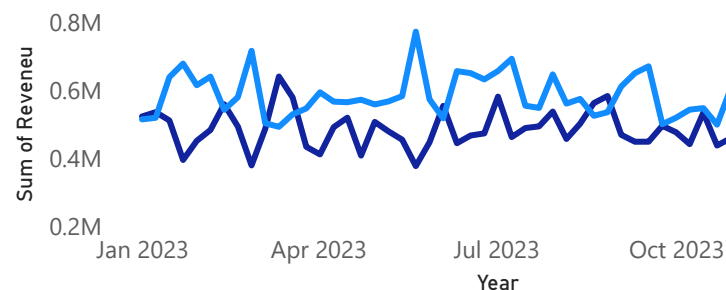
Platinum

Swipe

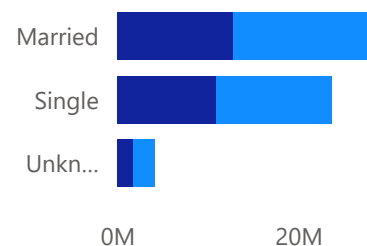
Online

Chip

Revenue by Week

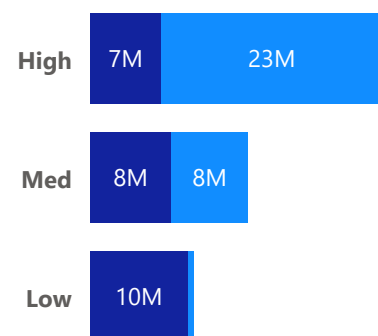


Revenue by Marital Status

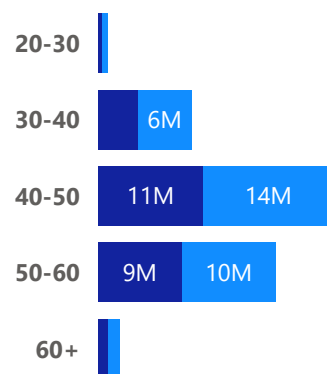


customer_job	Sum of Revenue	Sum of interest_earned	Sum of income
Blue-collar	7040606	967751	73516911
Businessman	17697472	2584604	190350431
Govt	8335534	1182231	90834727
Retirees	4617448	641692	49619308
Selfemployeed	8542826	1141510	77659931
White-collar	10283124	1464691	105618475
Total	56517011	7982480	587599783

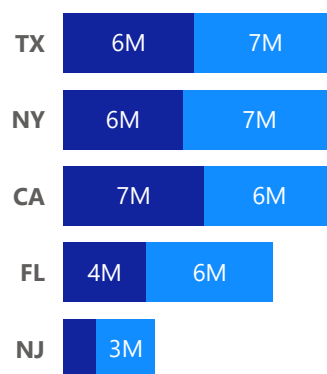
Revenue by income



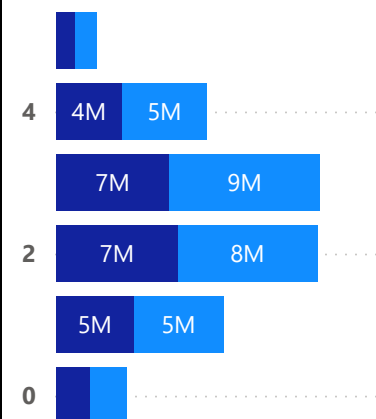
Revenue by Age Grp



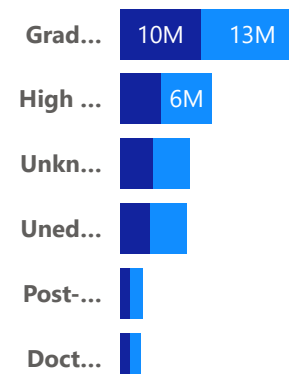
Revenue by State



Revenue by Dependent



Revenue by Education



Low

Med

High