

# Credit Card Transaction Report

656K

Sum of Total Tran...

8M


Sum of Interest Ea...

45M

Sum of Total Tran...

55M

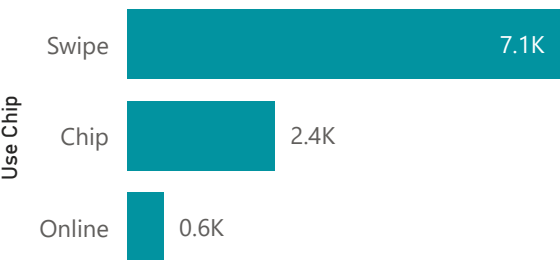
Sum of Revenue



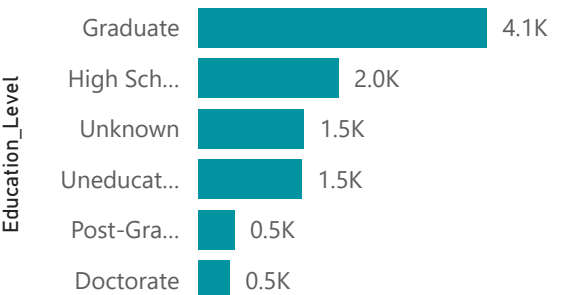
Week\_Start\_Date

All

Count of Exp Type by Use Chip



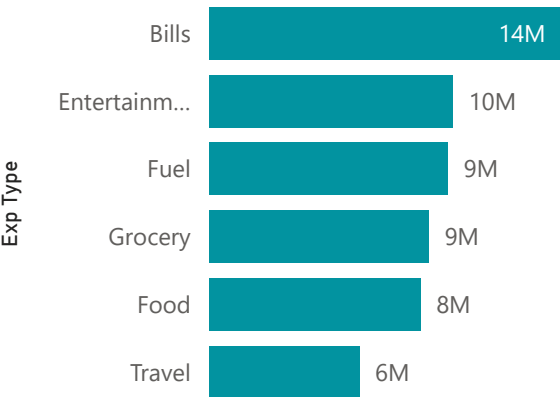
Count of Exp Type by Education\_Level



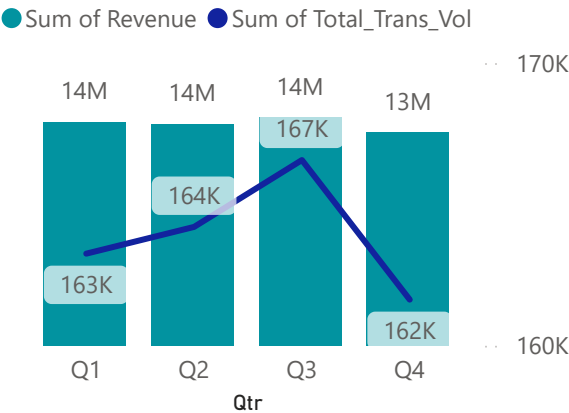
Card\_Category Sum of Revenue Sum of Total\_Trans\_Amt Sum of Interest\_Earned

Silver	5586332	4586746	812,081.28
Platinum	1135608	953314	161,629.05
Gold	2454072	2024078	373,784.16
Blue	46139398	36957875	6,495,887.74
Total	55315410	44522013	7,843,382.23

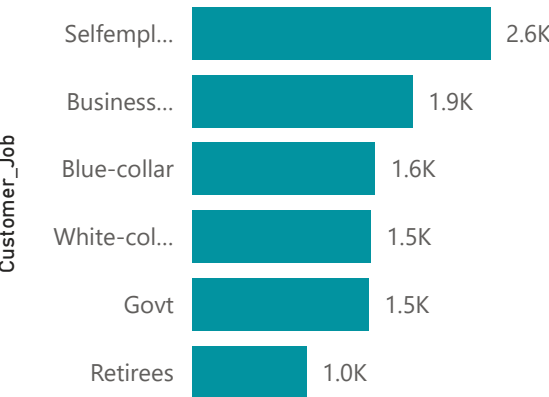
Sum of Revenue by Exp Type



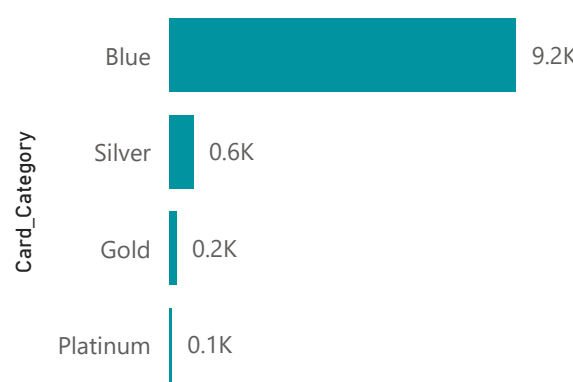
Sum of Revenue and Sum of Total\_Trans\_Vol by Qtr



Count of Exp Type by Customer\_Job



Count of Exp Type by Card\_Category



# Credit Card Customer Report

3.19

Average of Cust\_Sa...

8M

Sum of Interest Ea...

576M

Sum of Income

55M

Sum of Revenue

Swipe

Online

Chip

Q4

796.68M

Q3

734.04M

Q2

715.38M

Q1

710.63M

Silver

Blue


Gold

Platinum

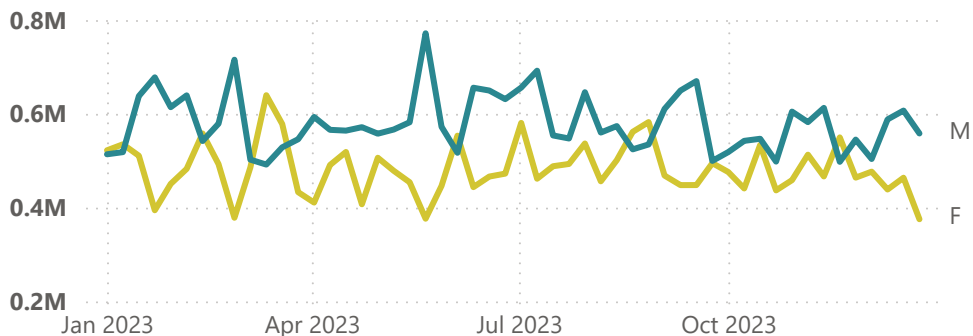
Week\_Start\_Date

All

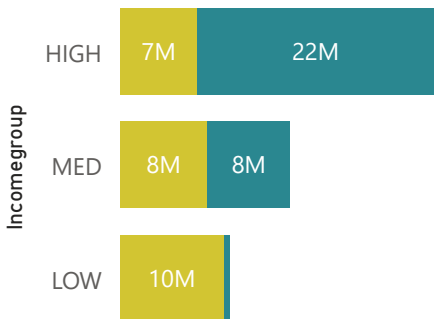
Customer_Job	Sum of Revenue	Sum of Income	Sum of Interest_Earned
Blue-collar	6904279	72262158	952,800.57
Businessman	17387832	186959919	2,539,390.31
Govt	8111701	88773989	1,160,016.37
Retirees	4535184	48675030	630,359.24
Selfemployed	8261758	75313288	1,119,741.81
White-collar	10114656	103930055	1,441,073.93
<b>Total</b>	<b>55315410</b>	<b>575914439</b>	<b>7,843,382.23</b>



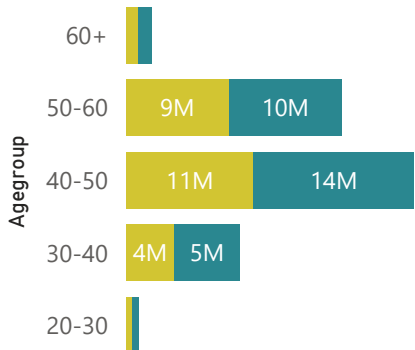
Revenue by week



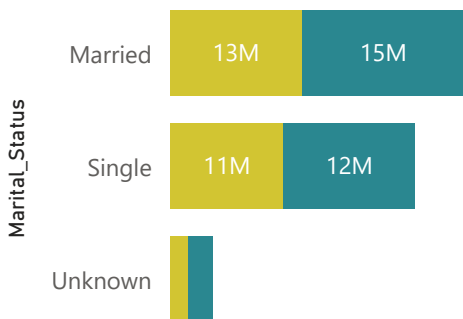
Sum of Revenue by Incomegroup and Gender



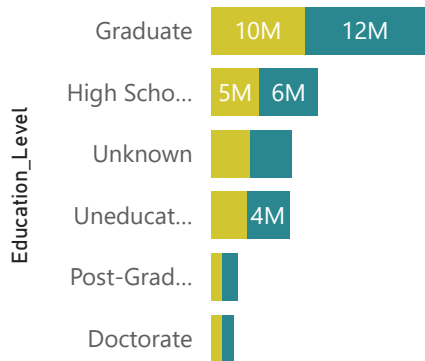
Sum of Revenue by Agegroup and Gender



Sum of Revenue by Marital\_Status and Gender



Sum of Revenue by Education\_Level and Gender



Sum of Revenue by state\_cd and Gender

