


HR ANALYTICS DASHBOARD

Attrition by Gender



Department

All

Count of Employee

1470

Attrition

237

Average Age

37

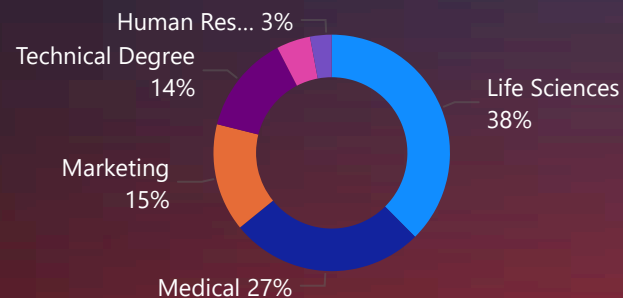
Average Salary

6.5K

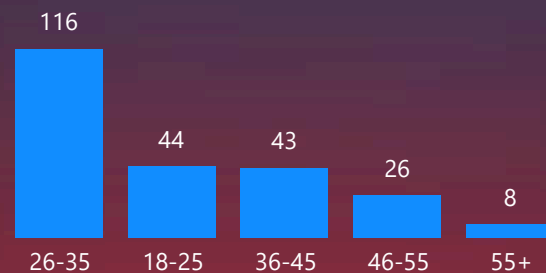
Average Years

7.0

Attrition by Education

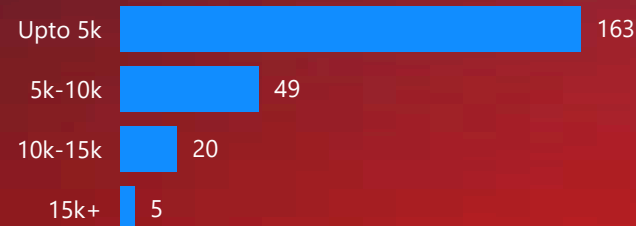


Attrition by Age



JobRole	1	2	3	4	Total
Healthcare Representative	2	2	1	4	9
Human Resources	5	2	3	2	12
Laboratory Technician	20	8	21	13	62
Manager	1	2	1	1	5
Manufacturing Director	2	2	4	2	10
Research Director		1	1		2
Research Scientist	13	10	15	9	47
Sales Executive	16	9	18	14	57
Total	66	46	73	52	237

Attrition by Salary Slab



Attrition by Years At Company



Attrition by Job Role

