

HR ANALYTICS DASBOARD

Department

☐ Human Resources

☐ Research & Development

☐ Sales

count of employee

Avg age

Attrition

Attrition rate

Avg Age

Avg salary

Sum of Attrition count by Gender

1480

36.92

238

0.16

37

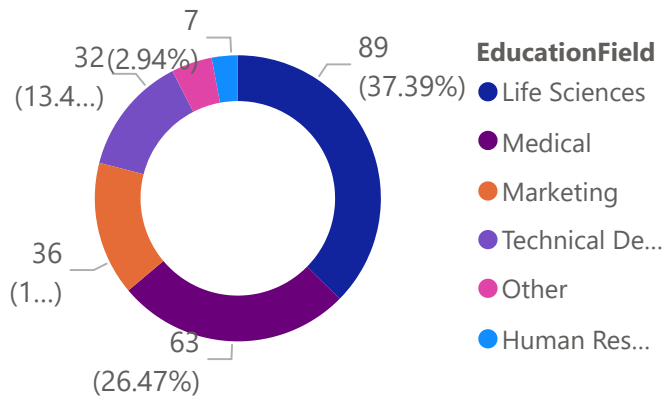
6.5K

Male

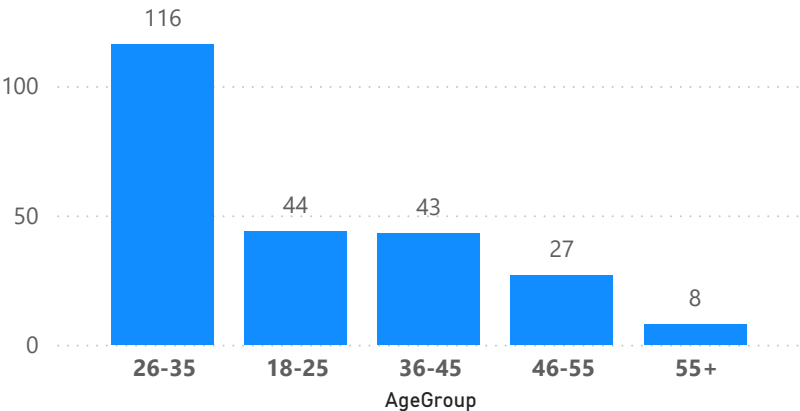
Female

Quick measure

Attrition by education

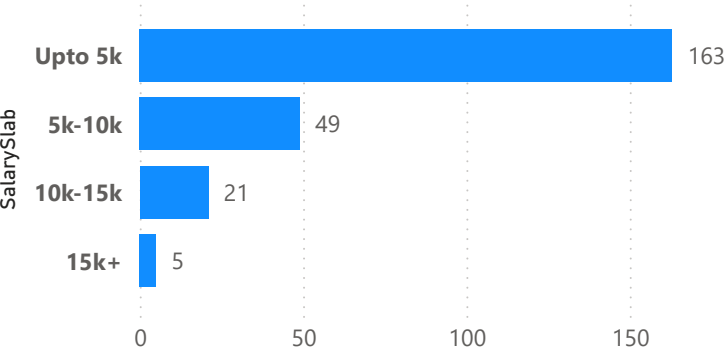


Attrition by Age

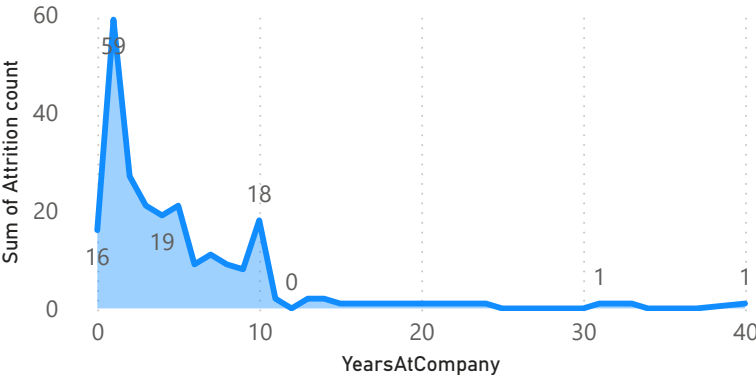


JobRole	1	2	3	4	Total
Healthcare Representative	2	2	1	4	9
Human Resources	5	2	3	2	12
Laboratory Technician	20	8	21	13	62
Manager	1	2	1	1	5
Manufacturing Director	2	2	4	2	10
Research Director	0	1	1	0	2
Research Scientist	13	10	15	9	47
Sales Executive	17	9	18	14	58
Total	67	46	73	52	238

Attrition by Age



Sum of Attrition count by YearsAtCompany



Attrition by job Role

