

CREDIT CARD TRANSACTION REPORT

Revenue
55M

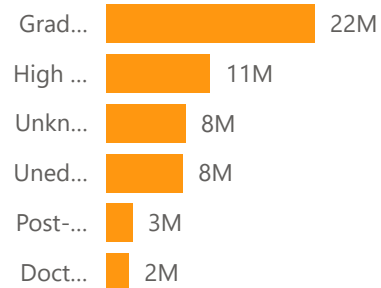
Amount
45M

Interest
7.84M

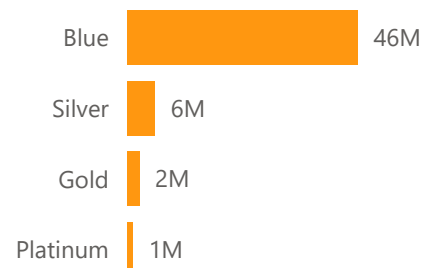
Count
656K

| Card_Category | Sum of revenue | Sum of Total_Trans_Amt | Sum of Interest_Earned |
|---------------|-----------------|------------------------|------------------------|
| Blue | 46139398 | 36957875 | 64,95,887.74 |
| Gold | 2454072 | 2024078 | 3,73,784.16 |
| Platinum | 1135608 | 953314 | 1,61,629.05 |
| Silver | 5586332 | 4586746 | 8,12,081.28 |
| Total | 55315410 | 44522013 | 78,43,382.23 |

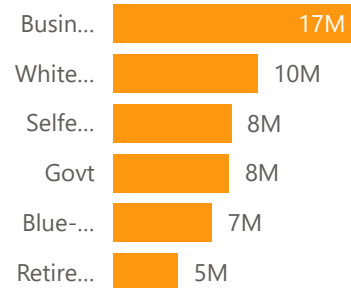
Revenue by Education



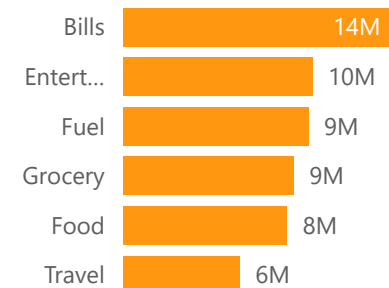
Revenue by Card




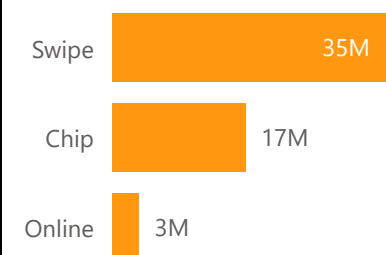
Revenue by job



Revenue by Exp Type



Revenue by Exp Type



week_date

01 January 2023

08 January 2023

15 January 2023

Qtr revenue and Total_Trans_Vol

